



#### SURFACE MOUNT SCHOTTKY BARRIER RECTIFIER

VOLTAGE 40 to 100 Volt CURRENT 2 Ampere

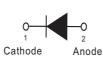
### **FEATURES**

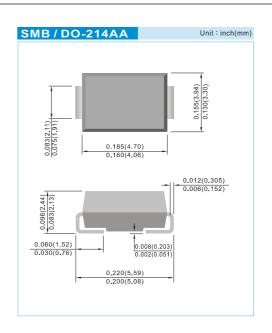
- Plastic package has Underwriters Laboratory Flammability Classification 94V-O
- For surface mounted applications in order to optimize board space
- · Low power loss, high efficiency
- High surge capacity
- Acqire quality system certificate: TS16949
- AEC-Q101 qualified
- Lead free in compliance with EU RoHS 2011/65/EU directives
- Green molding compound as per IEC61249 Std. . (Halogen Free)

#### **MECHANICAL DATA**

- Case: JEDEC DO-214AA molded plastic
- Terminals: Solder plated, solderable per MIL-STD-750, Method 2026
- Polarity: Color band denotes cathode end
- Standard packaging: 12mm tape (EIA-481)
- Weight: 0.0032 ounce, 0.092 gram







#### MAXIMUM RATINGS AND ELECTRICAL CHARACTERISTICS

Ratings at 25°C ambient temperature unless otherwise specified. Resistive or inductive load.

PARAMETER	SYMBOL	MB24-AU	MB210-AU	UNITS
Maximum Recurrent Peak Reverse Voltage	$V_{RRM}$	40	100	V
Maximum RMS Voltage	$V_{RMS}$	28	70	V
Maximum DC Blocking Voltage	V <sub>DC</sub>	40	100	V
Maximum Average Forward Current	I <sub>F(AV)</sub>		А	
Peak Forward Surge Current : 8.3ms single half sine-wave superimposed on rated load	I <sub>FSM</sub>	5	А	
Maximum Forward Voltage at 2A ( Note 1)	V <sub>F</sub>	0.7	0.8	V
Maximum DC Reverse Current at Rated DC Blocking $T_j$ =25°C Voltage $T_j$ =100°C	I <sub>R</sub>	0. 2	mA	
Typical Thermal Resistance ( Note 2)	$R_{_{\theta JL}}$	12		°C / W
Operating Junction and Storage Temperature Range	T <sub>J</sub> ,T <sub>STG</sub>	-55 to +150	-55 to +175	°C

#### NOTES:

- 1. Pulse Test with PW =300µsec, 1% Duty Cycle.
- 2. Mounted on P.C. Board with  $8 mm^2 \ \, (0.013 mm \ thick)$  copper pad areas.





### **RATING AND CHARACTERISTIC CURVES**

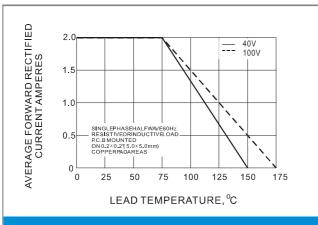


Fig.1-FORWARD CURRENT DERATING CURVE

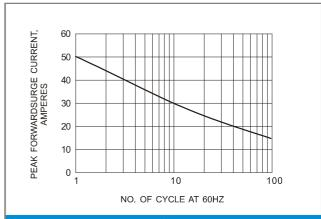


Fig.2- MAXIMUM NON-REPETITIVE PEAK FORWARD SURGE CURRENT

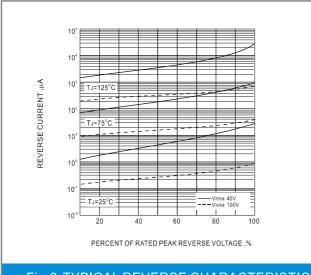


Fig.3-TYPICAL REVERSE CHARACTERISTIC

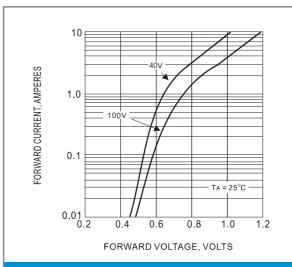
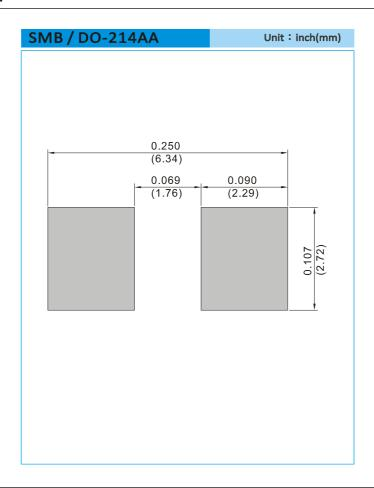


Fig.4-TYPICAL INSTANTANEOUS FORWARD CHARACTERISTIC





### MOUNTING PAD LAYOUT



### **ORDER INFORMATION**

Packing information

T/R - 3K per 13" plastic Reel

T/R - 0.5K per 7" plastic Reel





## Part No\_packing code\_Version

MB24-AU\_R1\_000A1 MB24-AU\_R2\_000A1

# For example:



Packing Code XX				Version Code XXXXX			
Packing type	1 <sup>st</sup> Code	Packing size code	2 <sup>nd</sup> Code	HF or RoHS	1 <sup>st</sup> Code	2 <sup>nd</sup> ~5 <sup>th</sup> Code	
Tape and Ammunition Box (T/B)	Α	N/A	0	HF	0	serial number	
Tape and Reel (T/R)	R	7"	1	RoHS	1	serial number	
Bulk Packing (B/P)	В	13"	2				
Tube Packing (T/P)	Т	26mm	Х				
Tape and Reel (Right Oriented) (TRR)	s	52mm	Υ				
Tape and Reel (Left Oriented) (TRL)	L	PANASERT T/B CATHODE UP (PBCU)	U				
FORMING	F	PANASERT T/B CATHODE DOWN (PBCD)	D				





# **Disclaimer**

- Reproducing and modifying information of the document is prohibited without permission from Panjit International Inc..
- Panjit International Inc. reserves the rights to make changes of the content herein the document anytime without notification. Please refer to our website for the latest document.
- Panjit International Inc. disclaims any and all liability arising out of the application or use of any product including damages incidentally and consequentially occurred.
- Panjit International Inc. does not assume any and all implied warranties, including warranties
  of fitness for particular purpose, non-infringement and merchantability.
- Applications shown on the herein document are examples of standard use and operation.
   Customers are responsible in comprehending the suitable use in particular applications.
   Panjit International Inc. makes no representation or warranty that such applications will be suitable for the specified use without further testing or modification.
- The products shown herein are not designed and authorized for equipments requiring high level of reliability or relating to human life and for any applications concerning life-saving or life-sustaining, such as medical instruments, transportation equipment, aerospace machinery et cetera. Customers using or selling these products for use in such applications do so at their own risk and agree to fully indemnify Panjit International Inc. for any damages resulting from such improper use or sale.
- Since Panjit uses lot number as the tracking base, please provide the lot number for tracking when complaining.