



SICK Sensor Intelligence.

OPTICAL DATA TRANSMISSION

ISD400-1121 | ISD400

OPTICAL DATA TRANSMISSION



Ordering information

Туре	Part no.
ISD400-1121	1043511

Other models and accessories → www.sick.com/ISD400

CE

Detailed technical data

Performance	
Transmission range	0.2 m 180 m
Light source	LED, infrared (880 nm)
Typ. light spot size (distance)	1.75 m (at 100 m)
Aperture angle	Ca. ± 0.5°
Heating	✓
Interfaces	
Interfaces	
Data transmission rate	3 Mbit/s
	3 Mbit/s HIGH: U _v – 3 V, LOW: < 2 V
Data transmission rate	
Data transmission rate Switching output	HIGH: U _v – 3 V, LOW: < 2 V

$^{1)}$ 1 μs + 2 Tbit only for PROFIBUS.

Mechanics/electronics

Supply voltage V _s	DC 18 V 30 V
Power consumption	$\leq 25 \text{ W}^{(1)(2)}$
Housing material	Metal
Connection type	Connector, M12, 4-pin
Weight	Approx. 900 g

¹⁾ Without load.

²⁾ At 24 V.

Ambient data

Enclosure rating	IP 65
Protection class	III
Electromagnetic compatibility (EMC)	EN 61000-6-2 / EN 61000-6-4 ¹⁾
Ambient temperature operation	-40 °C +55 °C
Storage temperature	-40 °C +75 °C

 $^{\mbox{\sc 1})}$ This is a Class A device. This device can cause radio interference in living quarters.

OPTICAL DATA TRANSMISSION

Max. rel. humidity (not condensing)

90 %, Non-condensing

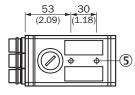
 $^{\left(1\right) }$ This is a Class A device. This device can cause radio interference in living quarters.

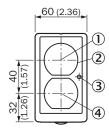
General notes

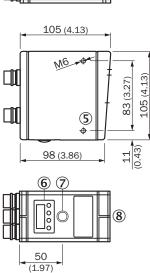
Note

Setting up a data transmission path requires a pair of devices, where one device has frequency F1 (ISD400-7xx1) and the other device has frequency F2 (ISD400-7xx2). A wide variety of Ethernet protocols can be used in protocol-free transmission (e.g., PROFINET, PROFIsafe, Ether-Net/IP, EtherCAT, TCP/IP, etc.).

Dimensional drawing (Dimensions in mm (inch))



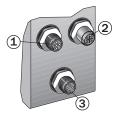




- ① Optical axis, sender
- ② View finder lens
- ③ Function indicator/level warning
- ④ Optical axis, receiver
- (5) Threaded mounting hole M6
- 6 Liquid crystal display with function keys
- ⑦ Optical adjustment aid
- ⑧ Alignment sight

Connection type

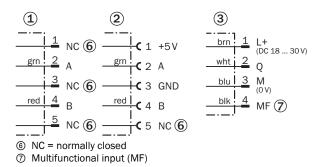
ISD400 RS-485/PROFIBUS



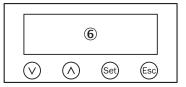
ISD400-1121 | ISD400

OPTICAL DATA TRANSMISSION

Connection diagram



Adjustment possible



⑥ Liquid crystal display with function keys

Recommended accessories

Other models and accessories → www.sick.com/ISD400

	Brief description	Туре	Part no.		
Terminal and alignment brackets					
	Alignment unit for DME4000/ISD400, aluminum, anodised	BEF-DME/ISD	2046052		

SICK AT A GLANCE

SICK is one of the leading manufacturers of intelligent sensors and sensor solutions for industrial applications. A unique range of products and services creates the perfect basis for controlling processes securely and efficiently, protecting individuals from accidents and preventing damage to the environment.

We have extensive experience in a wide range of industries and understand their processes and requirements. With intelligent sensors, we can deliver exactly what our customers need. In application centers in Europe, Asia and North America, system solutions are tested and optimized in accordance with customer specifications. All this makes us a reliable supplier and development partner.

Comprehensive services complete our offering: SICK LifeTime Services provide support throughout the machine life cycle and ensure safety and productivity.

For us, that is "Sensor Intelligence."

WORLDWIDE PRESENCE:

Contacts and other locations -www.sick.com



Online data sheet

