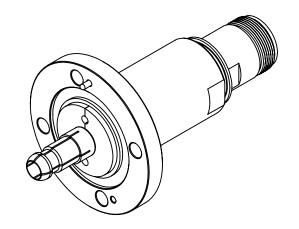
This document, including the design, configuration and mechanical features revealed herein are the sole, confidential and proprietary property of TRU Corporation. Reproduction or use thereof, in whole or part, is prohibited without the prior written consent of TRU Corporation.

REV.	DESCRIPTION	DATE	APPROVED	
-	ORIGINAL ISSUE	07/11/13	AM	



## **ENGINEERING DATA**

ELECTRICAL:

IMPEDANCE: 50 OHMS NOMINAL

MECHANICAL:

INTERFACE: 1-5/8 EIA per EIA STD RS-225 & MIL-DTL-24044

WITH SWIVEL FLANGE & REMOVABLE BULLET

LC(f) per MIL-STD-348 fig. 315.2

MATERIAL:

CONTACTS: BERYLLIUM COPPER & BRASS

INSULATORS: PTFE HOUSINGS: BRASS

FINISH:

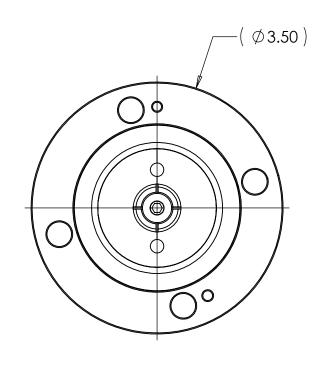
CONTACTS: SILVER PLATED

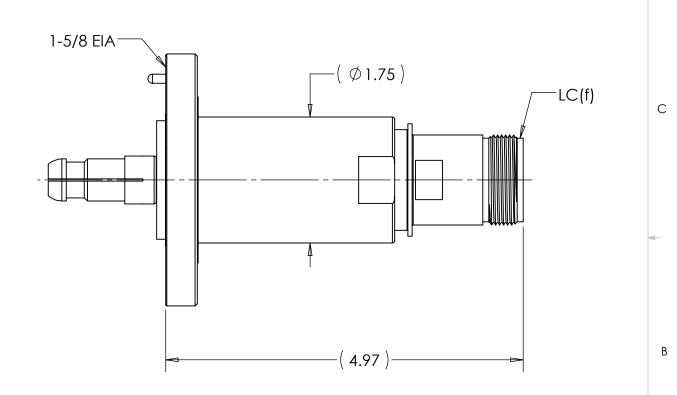
EIA HOUSING & FLANGE: NICKEL PLATED

LC BODY: SILVER PLATED

## NOTES:

- 1. UNLESS OTHERWISE SPECIFIED; ALL DIMENSIONS ARE FOR REFERENCE ONLY.
- 2. SUPPLIED WITH THE FOLLOWINGITEMS:
  - QTY 4 5/16-18 X 1.50 HEX HEAD BOLT
  - QTY 4 5/16-18 HEX NUT
  - QTY 8 5/16 LOCKWASHER
  - QTY 1 O-RING





MATERIAL	DO NOT SCALE DRAWING  UNLESS OTHERWISE SPECIFIED:	DRAWN AM ENG APPR.	DATE 07/10/13 DATE	<b>◆TRU</b>		TRU Corporation 245 Lynnfield St, Peabody, MA 01960		
	TOLERANCES: FRACTIONS: ±1/64 .XX: ±.01 .XXX: ±.005 ANGLES: ±1/2' MACHINED SURFACES:	AM 07/10/13		EXPERIENCE. TRU INNOVATION.				
		MFG APPR.	DATE	TITLE:	TITLE:  CONNECTOR, COAXIAL			
		OTHER APPR.	DATE	1-5/8 EIA to LC(f) adapter				
COMMENTS:		THIRD ANGLE PROJECTION		SIZE	DWG. NO. TRU-12390			REV
				D			_	
surface area: sq inch weight: lbs	•	<b>P</b>		CAGE	CODE: 92180	SCALE: 3:4	SHEET	1 OF 1