

1W, Fixed input voltage , isolated & unregulated single FEATURES output







Patent Protection RoHS

- Compact size, ultra-thin package
- Continuous short circuit protection
- Isolation voltage: 1.5K VDC
- Operating temperature range: -40°C to +105°C
- Excellent temperature performance
- International standard pin-out
- B_RN-1WR2 & B_RT-1WR2 series is specially designed for applications where an isolated voltage is required in a distributed power supply system. It is suitable for
- 1. Where the voltage of the input power supply is stable (voltage variation: $\pm 10\% Vin$);
- 2.Where isolation is necessary between input and output (isolation voltage ≤1500VDC);
- 3. Where do not has high requirement of line regulation and load regulation;
- 4.Such as: pure digital circuits, low frequency analog circuits, relay-driven circuits and data switching circuits.

Selection Gu	ide				
	Input Voltage (VDC)	Output		Efficiency (0/ Min /Typ)	Man Canadhha la al
Part No.	Nominal (Range)	Output Voltage (VDC)	Output Current (mA)(Max./Min.)	Efficiency (%,Min./Typ.) @ Full Load	Max. Capacitive Load (µF)
B0505RN-1WR2	5	5	200/20	72/76	220
B0505RT-1WR2	(4.5-5.5)	5	200/20	72/76	220

Input Specifications					
Item	Operating Conditions	Min.	Тур.	Max.	Unit
Input Current (no-load /full load)	5V input		25/250		mA
Surge Voltage (1sec. max.)	5V input	-0.7		9	VDC
Reflected Ripple Current	5V input		15		mA
Input Filter			Capaci	tor filter	

Output Specifications					
Item	Operating Conditions	Min.	Тур.	Max.	Unit
Output Voltage Accuracy See tolerance envelope graph (Fig. 1)			(Fig. 1)		
Line Regulation	Input voltage change: ±1%			±1.2	
Load Regulation	10%-100% load		12	15	%
Ripple & Noise*	20MHz bandwidth		60	100	mVp-p
Temperature Drift Coefficient	100% load			±0.03	%/°C
Output Short Circuit Protection Continuous, self-recovery					
Note: * Ripple and noise tested with	"parallel cable" method, please see DC-DC Converter Applica	ation Notes for s	pecific operation	on methods.	

Item	Operating Conditions	Min.	Тур.	Max.	Unit
Isolation Voltage	Input-output, with the test time of 1 minute and the leak current lower than 1mA	1500			VDC
Isolation Resistance	Input-output, isolation voltage 500VDC	1000			ΜΩ
Isolation Capacitance	Input-output, 100KHz/0.1V		20		рF
Operating Temperature	Derating if the temperature ≥85°C, (see Fig. 2)	-40		105	
Storage Temperature		-55		125	
Casing Temperature Rise	Ta=25°C		25		°C
Pin Welding Resistance Temperature	Welding spot is 1.5mm away from the casing, 10 seconds			300	
Reflow Soldering Temperature				ec max at 217 C J-STD-020D.1	

MORNSUN[®]

MORNSUN GUANGZHOU SCIENCE & TECHNOLOGY CO.,LTD.

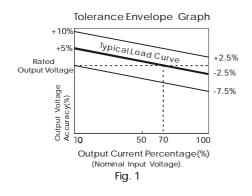


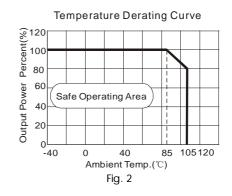
Storage Humidity	Non-condensing			95	%
Switching Frequency	100% load, nominal input voltage		100	300	KHz
MTBF	MIL-HDFK-217F@25°C	3500			K hours

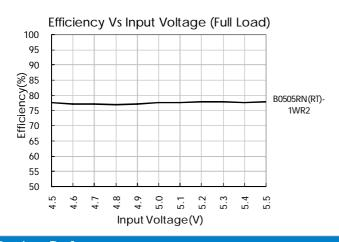
Physical Specifications				
Casing Material	Black flame-re	Black flame-retardant heat-proof epoxy resin (UL94-V0)		
Package Dimensions	B_RN-1WR2 B_RT-1WR2	_		
Weight	1.4g(Typ.)	1.4g(Typ.)		
Cooling Method	Free air conve	ree air convection		

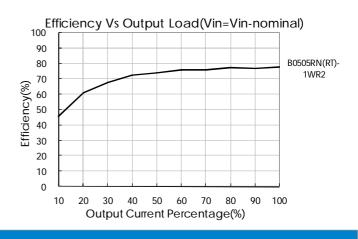
EMC Specifications					
EMI	Conducted disturbance	CISPR22/EN55022 CLASS B (see Fig. 4 for recommended circuit)			
EIVII	Radiated emission	CISPR22/EN55022 CLASS B (see Fig. 4 for recommended circuit)			
EMS	Electrostatic discharge	IEC/EN61000-4-2 Contact ±6KV Air ±8KV perf. Criteria B			

Product Characteristic Curve





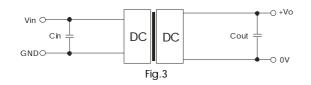




Design Reference

1. Typical application

If it is required to further reduce input and output ripple, a filter capacitor can be connected to the input and output terminals, see Fig.3. Moreover, choosing suitable filter capacitor is very important, start-up problems may be caused by too large capacitance. To ensured the modules running well, the recommended capacitive load values as shown in Table 1.



Recomme	nded capacitive	e load value tabl	e (Table 1)
\(:= (\(D\C)\	Cir. (1.1E)	V- (VDC)	C = ± (E)

Vin(VDC)	Cin(µF)	Vo (VDC)	Cout(µF)
5	4.7	5	10

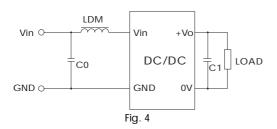
It is not recommended to connect any external capacitor when output power is less than 0.5W.

MORNSUN®

MORNSUN GUANGZHOU SCIENCE & TECHNOLOGY CO.,LTD.



2. EMC typical recommended circuit (CLASS B)



Input voltage (V)		5
	C0	4.7µF /50V
EMI	C1	10 µ F /50V
	LDM	6.8 µ H

3. Output load requirements

To ensure the module work efficiently and reliably, during the operation, the min. output load should be no less than 10% of the full load. If the actual output power is low, please connect a resister to the output terminal in parallel, with a recommenced resistance which is 10% of the rated power, and derating is required during operation.

4. For more information please find the application notes on www.mornsun-power.com

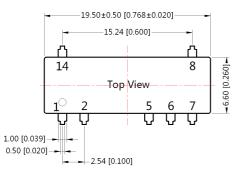
Dimensions and Recommended Layout

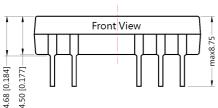
B_RN-1WR2 Series

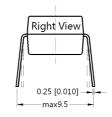
THIRD ANGLE PROJECTION











Ø1.0

14 Top View 2 2 5 6 7 3 7 7 90 [Ø0.039]	

Note: Grid 2.54*2.54mm

Pin-Out			
Pin	Function		
1	Vin		
2	GND		
5	0V		
6	+Vo		
Others	NC		

NC: No Connection

Note: Unit: mm[inch]

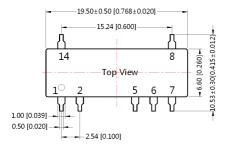
Pin section tolerances: $\pm 0.10[\pm 0.004]$ General tolerances: ±0.25[±0.010]

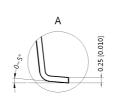
B_RT-1WR2 Series

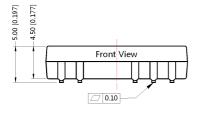
THIRD ANGLE PROJECTION 💮 🤇

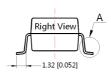






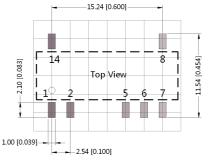






Note: Unit: mm[inch]

Pin section tolerances: ±0.10[±0.004] General tolerances: $\pm 0.25[\pm 0.010]$



Note: Grid 2.54*2.54mm

Pin-Out	
Pin	Function
1	Vin
2	GND
5	0V
6	+Vo
Others	NC

NC: No Connection

Notes:

- Packing Information please refer to 'Product Packing Information'. Packing bag number: 58200027;
- If the product is operated under the min. required load, the product performance cannot be guaranteed to comply with all performance indexes in this datasheet;
- The max. capacitive load should be tested within the input voltage range and under full load conditions; 3.
- Unless otherwise specified, data in this data sheet should be tested under the conditions of Ta=25°C, humidity<75% when inputting nominal voltage and outputting rated load;
- All index testing methods in this datasheet are based on our Company's corporate standards; 5.
- The performance indexes of the product models listed in this manual are as above, but some indexes of non-standard model products 6. will exceed the above-mentioned requirements, and please directly contact our technicians for specific information;
- We can provide product customization service; 7.
- Specifications of this product are subject to changes without prior notice.

MORNSUN Guangzhou Science & Technology Co., Ltd.

Address: No. 5, Kehui St. 1, Kehui Development Center, Science Ave., Guangzhou Science City, Luogang District, Guangzhou, P. R. China Tel: 86-20-38601850-8801 Fax: 86-20-38601272 E-mail: info@mornsun.cn

MORNSUN

MORNSUN GUANGZHOU SCIENCE & TECHNOLOGY CO.,LTD