

1.6x0.6mm RIGHT ANGLE SMD CHIP LED **LAMP**

White

Part Number: APA1606QWF/D



ATTENTION OBSERVE PRECAUTIONS FOR HANDLING **ELECTROSTATIC** DISCHARGE SENSITIVE **DEVICES**

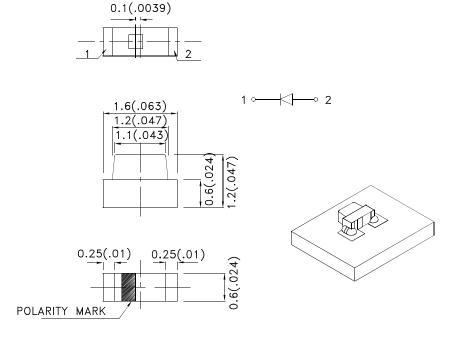
Features

- 1.6x1.2x0.6mm right angle SMD LED, 0.6mm thickness.
- Low power consumption.
- Wide viewing angle.
- Ideal for backlight and indicator.
- Package :2000pcs / reel.
- Moisture sensitivity level : level 3.
- Tinned pads for improved solderability.
- RoHS compliant.

Descriptions

- The source color devices are made with InGaN Light Emitting Diode.
- Electrostatic discharge and power surge could damage the LEDs.
- It is recommended to use a wrist band or antielectrostatic glove when handling the LEDs.
- All devices, equipments and machineries must be electrically grounded.

Package Dimensions



SPEC NO: DSAC9449

APPROVED: Wynec

- 1. All dimensions are in millimeters (inches).
- 2. Tolerance is $\pm 0.1 (0.004")$ unless otherwise noted.
- The specifications, characteristics and technical data described in the datasheet are subject to change without prior notice.
 The device has a single mounting surface. The device must be mounted according to the specifications.

REV NO: V.10B

CHECKED: Allen Liu

DATE: AUG/01/2016 PAGE: 1 OF 6 DRAWN: L.T.Zhang ERP: 1203000468



Selection Guide

Part No.	Emitting Color (Material)	Lens Type	lv (mcd) [2] @ 20mA		Viewing Angle [1]
			Min.	Тур.	201/2
APA1606QWF/D	White (InGaN)	Yellow Fluorescent	120	180	110°

Notes:

- 1. θ 1/2 is the angle from optical centerline where the luminous intensity is 1/2 of the optical peak value.
- 2. Luminous intensity/ luminous Flux: +/-15%
- 3. Luminous intensity value is traceable to CIE127-2007 standards.

Electrical / Optical Characteristics at TA=25°C

Symbol	Parameter	Emitting Color	Тур.	Max.	Units	Test Conditions
VF [1]	Forward Voltage	White	3.3	4.0	V	IF=20mA
lR	Reverse Current	White		50	uA	V _R = 5V
x [2]	Characteristic Consulings	NA (I= 14 =	0.31			
y [2]	Chromaticity Coordinates	White	0.31			
С	Capacitance	White	100		pF	VF=0V;f=1MHz

Notes:

- 1.Forward Voltage: +/-0.1V.
 2.Measurement Tolerance Of The Chromaticity Coordinates Is ±0.01.
- 3.Excess driving current and/or operating temperature higher than recommended conditions may result in severe light degradation or

Absolute Maximum Ratings at TA=25°C

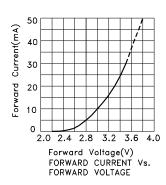
Parameter	Values	Units
Power dissipation	120	mW
DC Forward Current	30	mA
Peak Forward Current [1]	150	mA
Reverse Voltage	5	V
Electrostatic Discharge Threshold (HBM)	250	V
Operating Temperature -40°C To +85°C		
Storage Temperature	-40°C To +85°C	

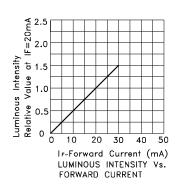
Notes:

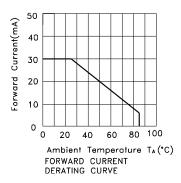
- 1.110 Duty Cycle, 0.1ms Pulse Width.
 Relative humidity levels maintained between 40% and 60% in production area are recommended to avoid the build-up of static electricity - Ref JEDEC/JESD625-A and JEDEC/J-STD-033.

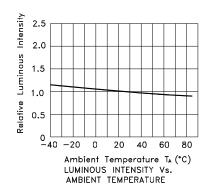
SPEC NO: DSAC9449 **REV NO: V.10B** DATE: AUG/01/2016 PAGE: 2 OF 6 APPROVED: Wynec **CHECKED: Allen Liu** DRAWN: L.T.Zhang ERP: 1203000468

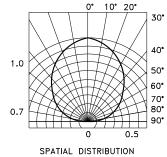
White APA1606QWF/D







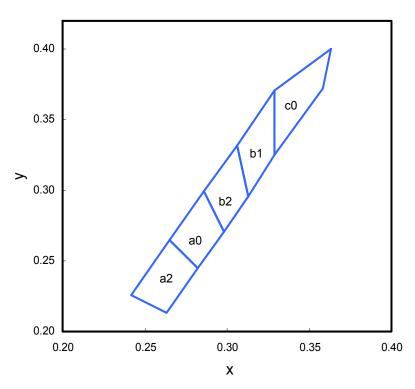




SPEC NO: DSAC9449 REV NO: V.10B DATE: AUG/01/2016 PAGE: 3 OF 6
APPROVED: Wynec CHECKED: Allen Liu DRAWN: L.T.Zhang ERP: 1203000468







	х	У		х	у		х	у
	0.263	0.213	а0	0.282	0.245		0.298	0.271
a2	0.282	0.245		0.298	0.271	b2	0.313	0.296
az	0.265	0.265		0.286	0.299	DZ.	0.306	0.332
	0.242	0.226		0.265	0.265		0.286	0.299
	0.313	0.296	c0	0.329	0.325			
b1	0.329	0.325		0.358	0.372			
	0.329	0.371		0.363	0.400			
	0.306	0.332		0.329	0.371			

Notes

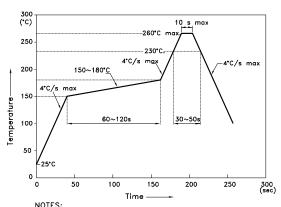
Shipment may contain more than one chromaticity regions. Orders for single chromaticity region are generally not accepted. Measurement tolerance of the chromaticity coordinates is ± 0.01 .

SPEC NO: DSAC9449 REV NO: V.10B DATE: AUG/01/2016 PAGE: 4 OF 6
APPROVED: Wynec CHECKED: Allen Liu DRAWN: L.T.Zhang ERP: 1203000468

APA1606QWF/D

Reflow soldering is recommended and the soldering profile is shown below. Other soldering methods are not recommended as they might cause damage to the product.

Reflow Soldering Profile For Lead-free SMT Process.



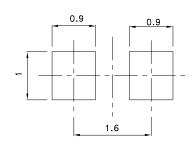
- NOTES:

 1.We recommend the reflow temperature 245°C(+/-5°C). The maximum soldering temperature should be limited to 260°C.

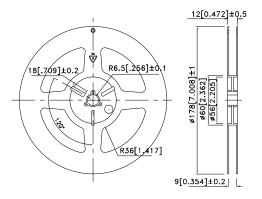
 2.Don't cause stress to the epoxy resin while it is exposed to high temperature.
- to high temperature.

 3.Number of reflow process shall be 2 times or less.

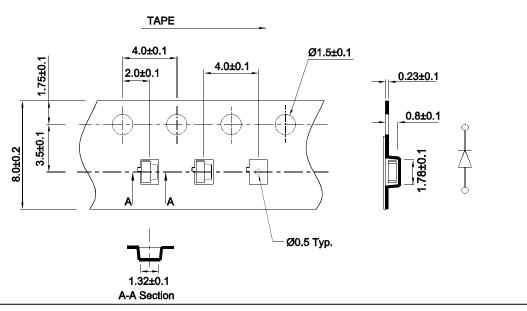
Recommended Soldering Pattern (Units: mm; Tolerance: ± 0.1)



Reel Dimension



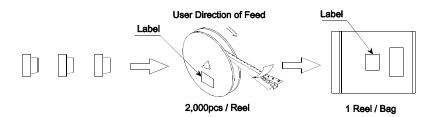
Tape Dimensions (Units : mm)

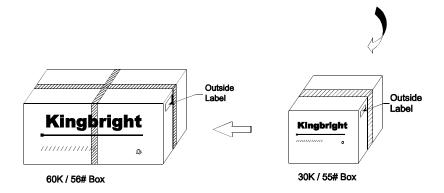


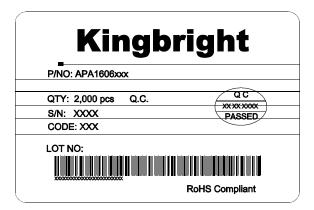
SPEC NO: DSAC9449 APPROVED: Wynec REV NO: V.10B CHECKED: Allen Liu DATE: AUG/01/2016 DRAWN: L.T.Zhang PAGE: 5 OF 6 ERP: 1203000468

PACKING & LABEL SPECIFICATIONS

APA1606QWF/D







Terms and conditions for the usage of this document

- 1. The information included in this document reflects representative usage scenarios and is intended for technical reference only.
- 2. The part number, type, and specifications mentioned in this document are subject to future change and improvement without notice. Before production usage customer should refer to the latest datasheet for the updated specifications.
- When using the products referenced in this document, please make sure the product is being operated within the environmental and electrical limits specified in the datasheet. If customer usage exceeds the specified limits, Kingbright will not be responsible for any subsequent issues.
- 4. The information in this document applies to typical usage in consumer electronics applications. If customer's application has special reliability requirements or have life-threatening liabilities, such as automotive or medical usage, please consult with Kingbright representative for further assistance.
- 5. The contents and information of this document may not be reproduced or re-transmitted without permission by Kingbright.
- 6. All design applications should refer to Kingbright application notes available at http://www.KingbrightUSA.com/ApplicationNotes

SPEC NO: DSAC9449 REV NO: V.10B DATE: AUG/01/2016 PAGE: 6 OF 6
APPROVED: Wynec CHECKED: Allen Liu DRAWN: L.T.Zhang ERP: 1203000468