0.25W, Fixed input voltage, isolated & unregulated single output





### Patent Protection RoHS

### **FEATURES**

- Continuous short circuit protection
- Efficiency up to 79%
- ullet Operating temperature range: -40  $^\circ$ C to +105  $^\circ$ C
- Isolation voltage: 1.5K VDC
- Ultra-Low ripple & noise
- Miniature SMD package
- Internal surface mounted design
- International standard pin-out
- B\_XT-W2R2 series is specially designed for applications where an isolated voltage is required in a distributed power supply system. It is suitable for
- 1. Where the voltage of the input power supply is stable (voltage variation:  $\pm 10\% Vin$ );
- 2. Where isolation is necessary between input and output (isolation voltage ≤ 1500VDC);
- 3. Where do not has high requirement of line regulation, load regulation and the ripple & noise of the output voltage;
- Such as: pure digital circuits, low frequency analog circuits, and relay-driven circuits.

Selection Guide	Э				
	Input Voltage (VDC)	O	utput	Efficiency	Max. Capacitive
Part No.	Nominal (Range)	Output Voltage (VDC)	Output Current (mA) (Max./Min.)	(%,Min./Typ.) @ Full Load	
B0503XT-W2R2	5	3.3	76/8	69/74	
B0505XT-W2R2	(4.5-5.5)	5	50/5	74/79	
B1205XT- W2R2	12	5	50/5	74/79	220
B1212XT- W2R2	(10.8-13.2)	12	21/2	74/79	
B2405XT- W2R2	24 (21.6-26.4)	5	50/5	66/71	

Input Specifications					
Item	Operating Conditions	Min.	Тур.	Max.	Unit
	5V input		68/15	_	
Input Current (full load / no-load)	12V input	_	27/10	_	mA
	24V input	_	15/8	_	
	5V input	-0.7		9	VDC
Surge Voltage (1sec. max.)	12V input	-0.7		18	VDC
	24V input	-0.7		30	
Poffostad Dipple Current	5V input	-	20	_	mA
Reflected Ripple Current	12V/24V input	-	5	_	IIIA
Input Filter			Capac	itor filter	

Output Specifications	;					
Item	Operating Conditions		Min.	Тур.	Max.	Unit
Output Voltage Accuracy			See to	olerance enve	elope graph	(Fig. 1)
Line De audentien	Input voltage change:	3.3V output	-	-	±1.5	
Line Regulation	±1%	5V/12V output	-	-	±1.2	_
		3.3V output	-	15	20	
Load Regulation	10%-100% load	5V output	-	12	15	%
		12V output	_	7	10	
Ripple & Noise*	20MHz bandwidth		_	10&20	-	mVp-p
Temperature Drift Coefficient	100% load		_		±0.03	%/℃
Output Short Circuit Protection	Continuous, self-recovery		· /			
	1		'			

Note: \* Ripple and noise tested with "parallel cable" method, please see DC-DC Converter Application Notes for specific operation methods.

MORNSUN<sup>®</sup>

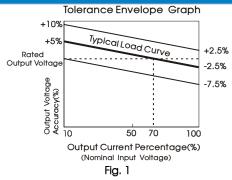
MORNSUN GUANGZHOU SCIENCE & TECHNOLOGY CO.,LTD.

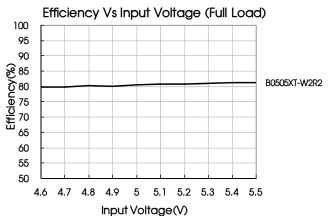
General Specifications					
Item	Operating Conditions	Min.	Тур.	Max.	Unit
Isolation Voltage	Input-output, with the test time of 1 minute and the leak current lower than 1mA	1500		_	VDC
Isolation Resistance	Input-output, Isolation voltage 500VDC	1000		-	ΜΩ
Isolation Capacitance	Input-output, 100KHz/0.1V	_	20	-	рF
Operating Temperature	Derating if the temperature ≥100°C (see Fig. 2)	-40		105	
Storage Temperature		-55		125	•
Casing Temperature Rise	Ta=25°C	-	15	-	°C
Pin Welding Resistance Temperature	Welding spot is 1.5mm away from the casing, 10 seconds	-		300	
Reflow Soldering Temperature		time≤60s For actua	p.≤245°C, at 217°C. Il applicatio C J-STD-020	on, please	
Storage Humidity	Non-condensing	_	_	95	%
Switching Frequency	100% load, nominal input voltage	_	100	300	KHz
MTBF	MIL-HDFK-217F@25℃	3500		-	K hours

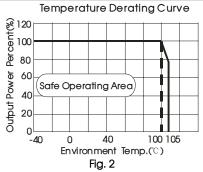
Physical Specifications	
Casing Material	Black flame-retardant heat-proof epoxy resin (UL94-V0)
Package Dimensions	12.70*11.20*7.25 mm
Weight	1.5 g (Typ.)
Cooling Method	Free air convection

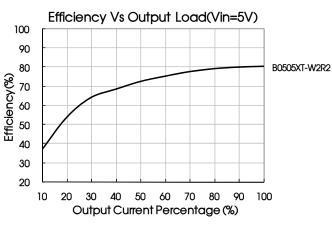
EMC Specifications				
EMI	Conducted disturbance	CISPR22/EN55022 CLASS B (see Fig. 5 for recommended circuit)		
EIVII	Radiated emission	CISPR22/EN55022 CLASS B (see Fig. 5 for recommended circuit)		
EMS	Electrostatic discharge	IEC/EN61000-4-2 Contact ±6KV perf. Criteria B		

### Product Characteristic Curve



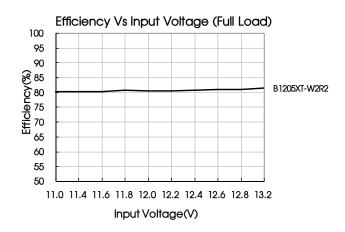


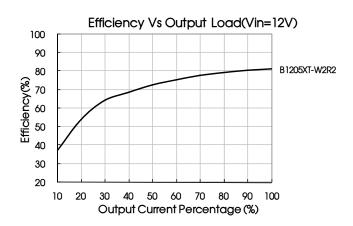




**MORNSUN®** 

MORNSUN GUANGZHOU SCIENCE & TECHNOLOGY CO.,LTD.



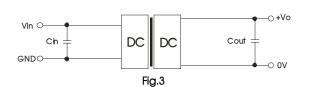


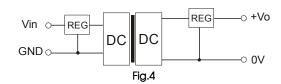
### Design Reference

### 1. Typical application

If it is required to further reduce input and output ripple, a filter capacitor can be connected to the input and output terminals, see Fig.3. Moreover, choosing suitable filter capacitor is very important, start-up problems may be caused by too large capacitance. To ensured the modules running well, the recommended capacitive load values as shown in Table 1.

The simplest device for output voltage regulation, over-voltage and over-current protection is a linear voltage regulator with overheat protection that is connected to the input or output end in series (see Fig. 4).

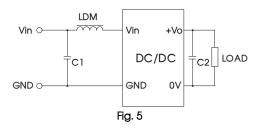




Recommended capacitive load value table (Table 1)

Vin(VDC)	Cin(µF)	Vo (VDC)	Cout(µF)
5	4.7	3.3/5	10
12	2.2	12	2.2
24	1		

### 2. EMC typical recommended circuit



Input vol	tage (VDC)	5/12/24
	C1	4.7µF /50V
EMI	C2	Refer to the Cout in Fig.3
	LDM	6.8µH

### 3. Output load requirements

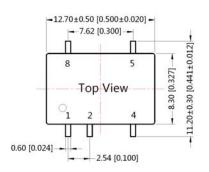
To ensure the module work efficiently and reliably, during the operation, the min. output load should be no less than 10% of the full load. If the actual output power is low, please connect a resister to the output terminal in parallel, with a recommenced resistance which is 10% of the rated power, and derating is required during operation.

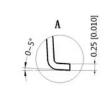
4. For more information please find the application notes on www.mornsun-power.com


# **MORNSUN®**

### Dimensions and Recommended Layout

# THIRD ANGLE PROJECTION 💮 🗧

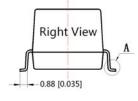






Front View

-7.25 [0.285] -1.20 [0.276] -1.2



Pir	n-Out
Pin	Function
1	GND
2	Vin
4	0V
5	+Vo
8	NC

NC: No Connection

## Note:

Unit: mm[inch]

Pin section tolerances:  $\pm 0.10[\pm 0.004]$ General tolerances:  $\pm 0.25[\pm 0.010]$ 

#### Notes:

- 1. Packing Information please refer to 'Product Packing Information'. Packing bag number: 58210023;
- 2. If the product is operated under the min. required load, the product performance cannot be guaranteed to comply with all performance indexes in this datasheet;
- 3. The max. capacitive load should be tested within the input voltage range and under full load conditions;
- Unless otherwise specified, data in this datasheet should be tested under the conditions of Ta=25°C, humidity<75% when inputting nominal voltage and outputting rated load;
- 5. All index testing methods in this datasheet are based on our Company's corporate standards;
- 6. The performance indexes of the product models listed in this manual are as above, but some indexes of non-standard model products will exceed the above-mentioned requirements, and please directly contact our technicians for specific information;
- 7. We can provide product customization service;
- 8. Specifications of this product are subject to changes without prior notice.

## MORNSUN Guangzhou Science & Technology Co., Ltd.

Address: No. 5, Kehui St. 1, Kehui Development Center, Science Ave., Guangzhou Science City, Luogang District, Guangzhou, P. R. China Tel: 86-20-38601850-8801 Fax: 86-20-38601272 E-mail: info@mornsun.cn