
Performance Parameters

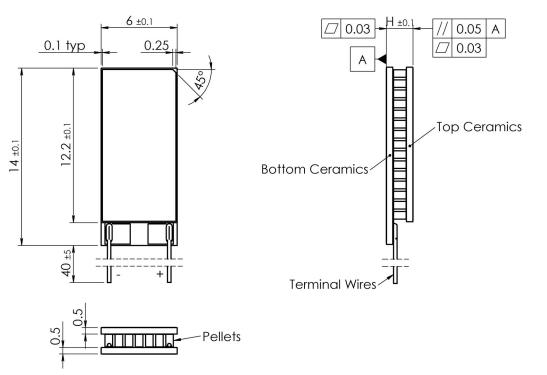
1MDL06-052-xxAN05

| Type | ΔT _{max} K | Q _{max} | I _{max} | U _{max} V | AC R Ohm | H mm | |
|--------------------------|------------------------|------------------|------------------|-----------------------|-------------|---------|--|
| 1MDL06-052-xxAN05 (N=52) | | | | | | | |
| 1MDL06-052-03AN05 | 69 | 21.02 | 5.3 | | 0.92 | 1.4 | |
| 1MDL06-052-05AN05 | 71 | 13.19 | 3.3 | | 1.49 | 1.6 | |
| 1MDL06-052-07AN05 | 72 | 9.60 | 2.4 | 6.5 | 2.06 | 1.8 | |
| 1MDL06-052-09AN05 | 73 | 7.56 | 1.9 | 0.5 | 2.63 | 2.0 | |
| 1MDL06-052-12AN05 | 73 | 5.72 | 1.4 | | 3.49 | 2.3 | |
| 1MDL06-052-15AN05 | 73 | 4.60 | 1.1 | | 4.34 | 2.6 | |



Performance data are given for 300K, vacuum

Dimensions



Manufacturing options

A. TEC Assembly:

- * 1. Solder SnSb (T_{melt}=230°C)
 - 2. Solder AuSn (T_{melt}=280°C)

B. Ceramics:

- 1.Pure Al₂O₃(100%)
- 2. Alumina (Al₂O₃-96%)
- * 3.Aluminum Nitride (AIN)
- * used by default

C. Ceramics Surface Options:

- 1. Blank ceramics (not metallized)
- 2. Metallized (Au plating)
- 3. Metallized and pre-tinned with:
 - 3.1 Solder 117 (In-Sn, T_{melt} =117°C)
 - 3.2 Solder 138 (Sn-Bi, T_{melt} = 138°C)
 - 3.3 Solder 143 (In-Ag, T_{melt} = 143°C)
 - 3.4 Solder 157 (In, $T_{melt} = 157^{\circ}C$)
 - 3.5 Solder 183 (Pb-Sn, T_{melt} =183°C)
 - 3.6 Optional (specified by Customer)

D. Thermistor (optional)

Can be mounted to cold side ceramics edge. Calibration is available by request.

E. Terminal contacts

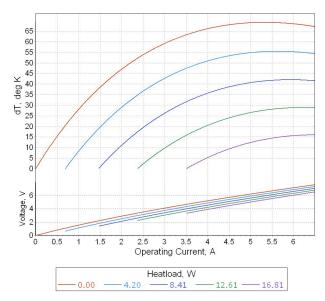
- 1. Blank, tinned Copper
- 2. Insulated Wires
- 3. Insulated, color coded

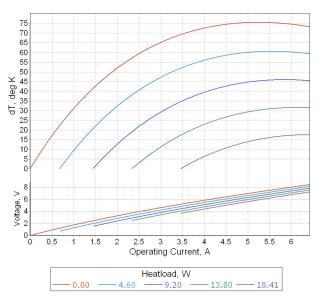
Performance Data

1MDL06-052-<u>03AN05</u>

| @ 27°C, Vacuum | ΔTmax | Qmax | lmax | Umax |
|-------------------|-------|-------|------|------|
| | K | W | A | V |
| 1MDL06-052-03AN05 | 69 | 21.02 | 5.3 | 6.5 |

| @50°C, N2 | ΔTmax K | Qmax W | lmax A | Umax V |
|-------------------|------------|-----------|-----------|-----------|
| 1MDL06-052-03AN05 | 76 | 23.01 | 5.3 | 7.2 |





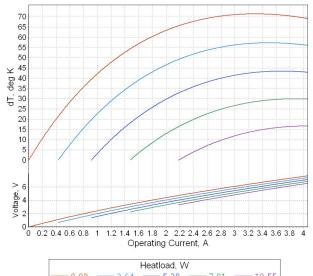
Note: Performance data is specified at optimal conditions (TEC hot side is stabilized at ambient temperature). Heatsink thermal resistance is not included into estimations. Use TECCad Software for estimations under different conditions.

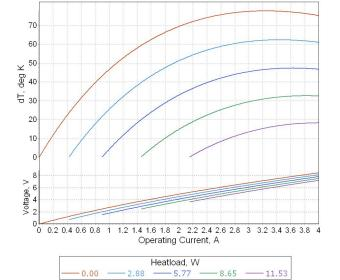
Performance Data

1MDL06-052-<u>05AN05</u>

| @ 27°C, Vacuum | ΔTmax K | Qmax W | lmax A | Umax V |
|-------------------|------------|-----------|-----------|-----------|
| 1MDL06-052-05AN05 | 71 | 13.19 | 3.3 | 6.5 |
| | | | | |

| @50°C, N2 | ΔTmax | Qmax | lmax | Umax |
|-------------------|-------|-------|------|------|
| | K | W | A | V |
| 1MDL06-052-05AN05 | 78 | 14.41 | 3.3 | 7.2 |





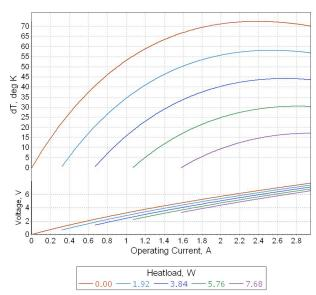
Note: Performance data is specified at optimal conditions (TEC hot side is stabilized at ambient temperature). Heatsink thermal resistance is not included into estimations. Use TECCad Software for estimations under different conditions.

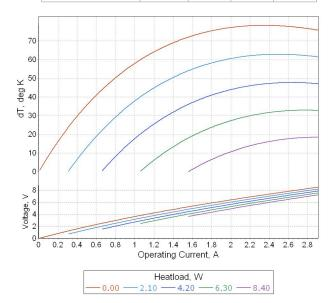
Performance Data

1MDL06-052-<u>07AN05</u>

| @ 27°C, Vacuum | ΔTmax | Qmax | lmax | Umax |
|-------------------|-------|------|------|------|
| | K | W | A | V |
| 1MDL06-052-07AN05 | 72 | 9.60 | 2.4 | 6.5 |

| @50°C, N2 | ΔTmax | Qmax | lmax | Umax |
|-------------------|-------|-------|------|------|
| | K | W | A | V |
| 1MDL06-052-07AN05 | 78 | 10.50 | 2.4 | 7.2 |





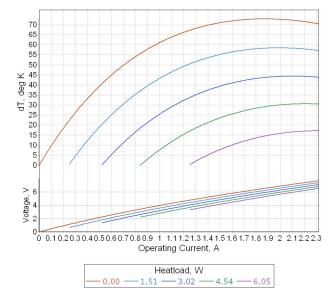
Note: Performance data is specified at optimal conditions (TEC hot side is stabilized at ambient temperature). Heatsink thermal resistance is not included into estimations. Use TECCad Software for estimations under different conditions.

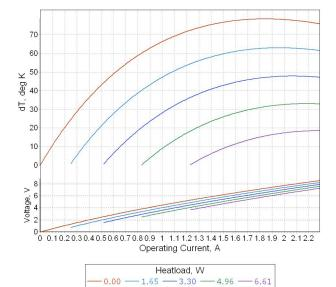
Performance Data

1MDL06-052-<u>09AN05</u>

| @ 27°C, Vacuum | ΔTmax | Qmax | lmax | Umax |
|-------------------|-------|------|------|------|
| | K | W | A | V |
| 1MDL06-052-09AN05 | 73 | 7.56 | 1.9 | 6.5 |

| @50°C, N2 | ΔTmax | Qmax | lmax | Umax |
|-------------------|-------|------|------|------|
| | K | W | A | V |
| 1MDL06-052-09AN05 | 79 | 8.26 | 1.9 | 7.2 |





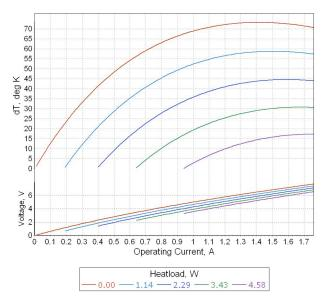
Note: Performance data is specified at optimal conditions (TEC hot side is stabilized at ambient temperature). Heatsink thermal resistance is not included into estimations. Use TECCad Software for estimations under different conditions.

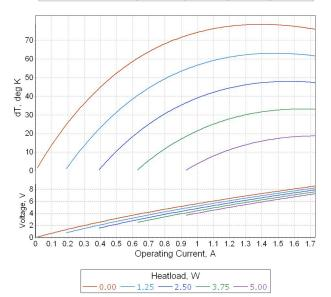
Performance Data

1MDL06-052-<u>12AN05</u>

| @ 27°C, Vacuum | ΔTmax | Qmax | lmax | Umax |
|-------------------|-------|------|------|------|
| | K | W | A | V |
| 1MDL06-052-12AN05 | 73 | 5.72 | 1.4 | 6.5 |

| @50°C, N2 | ΔTmax K | Qmax W | lmax A | Umax V |
|-------------------|------------|-----------|-----------|-----------|
| 1MDL06-052-12AN05 | 79 | 6.25 | 1.4 | 7.2 |





Note: Performance data is specified at optimal conditions (TEC hot side is stabilized at ambient temperature). Heatsink thermal resistance is not included into estimations. Use TECCad Software for estimations under different conditions.

Performance Data

@ 27°C, Vacuum

1MDL06-052-15AN05

1MDL06-052-<u>15AN05</u>

| 70 65 | | | |
|---|-----|--|---|
| 60 | | | |
| 55 50 | | | |
| 45 | | | |
| 45 9 40 35 30 | / / | | |
| 30 | | | _ |
| 25 20 | | | |
| 15 | | | |
| 5 / / | | | |
| 0 / | | | |
| | | | |
| > 6 | | | |
| > 6 \ \ \ 4 \ \ \ 2 \ \ \ \ 2 \ \ \ \ \ \ \ | | | |
| > 0 | | | |

Operating Current, A

Heatload, W

ΔTmax

Κ

73

Qmax

W

4.60

Imax

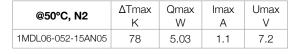
Α

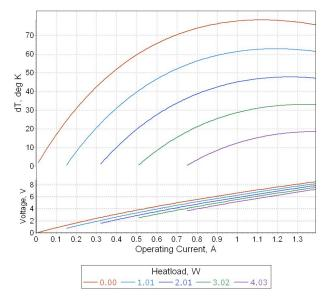
1.1

Umax

V

6.5





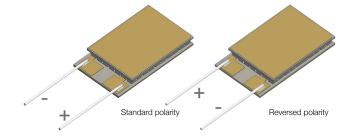
Note: Performance data is specified at optimal conditions (TEC hot side is stabilized at ambient temperature). Heatsink thermal resistance is not included into estimations. Use TECCad Software for estimations under different conditions.

Additional Options

TEC Polarity


TEC Polarity can be modified by request. The specified polarity in this datasheet is typical.

It can be reversed in accordance to Customer application requirements.



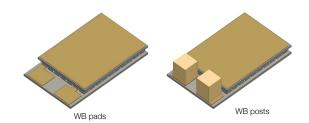
Terminal Wires Options

The standard solution is with terminal wires. TEC can be modified for WB process by request. In this case terminal wires are not mounted, TEC has Au plated WB pads.



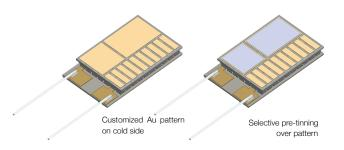
Optimization for WB process

In case of WB optimization, the standard WB solution is with WB pads (no posts) by default. WB posts are available by request. The dimensions of WB posts can be modified and optimized for Customers application. WB posts are made of Copper, Au plated.




Customized Au Patterns

Customized Au patterns on thermoelectric cooler cold side are available by request. Selective Pretinning over pattern is also available. Please, contact RMT Ltd for additional information about customized Au patterns requirements.

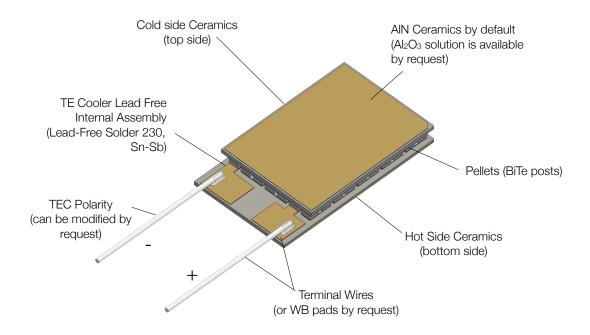


TEC Height modification

Standard TEC height can be modified without performance changes by using ceramics of different thickness. Standard thermoelectric cooler height (specified in this datasheet) can be modified in a range -0.5..+1.0 mm by request.



Thermoelectric Cooler Overview

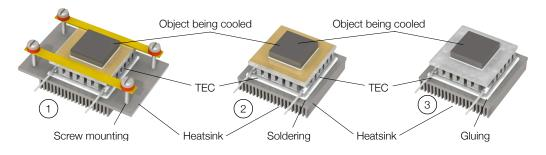


Application Tips

- 1. Never heat TE module more than 200°C (TEC assembled at 230°C).
- 2. Never use TE module without an attached heat sink at hot (bottom) side.
- Connect TE module to DC power supply according to polarity.
- 2. Do not apply DC current higher than Imax.

Installation

- 1. <u>Mechanical Mounting</u>. TEC is placed between two heat exchangers. This construction is fixed by screws or in another mechanical way. It is suitable for large modules (with dimensions 30x30mm and larger). Miniature types require other assembling methods in most cases.
- 1. <u>Soldering</u>. This method is suitable for a TE module with metallized outside surfaces. RMT provides this option and also makes pre-tinning for TE modules.
- 2. <u>Glueing</u>. It is an up-to-date method that is used by many customers due to availability of glues with good thermoconductive properties. A glue is usually based on some epoxy compound filled with some thermoconductive material such as graphite or diamond powders, silver, SiN and others. The application of a specific type depends on application features and the type of a TE module.



Contacts

RMT Ltd. Headquarters

Warshavskoe sh. 46, 115230, Moscow

Russia

Phone: +7-499-678-2082

Fax: +7-499-678-2083

Web: www.rmtltd.ru Email: info@rmtltd.ru

EUROPE/USA - TEC Microsystems GmbH

Schwarzschildstrasse 3, 12489 Berlin

Germany

Tel. +49 30 6789 3314

Fax+49 30 6789 3315

Web: www.tec-microsystems.com

Email: info@tec-microsystems.com

CHINA - ProTEC Ltd.

深圳市南山区登良路恒裕中心B座207

电话:+86-755-61596066

传真:+86-755-61596036

邮编:518054

Web: www.protecltd.com

Email: info@protecltd.com