

UNISONIC TECHNOLOGIES CO., LTD

BTB06A Preliminary TRIAC

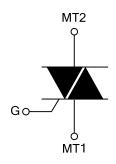
6A TRIACS

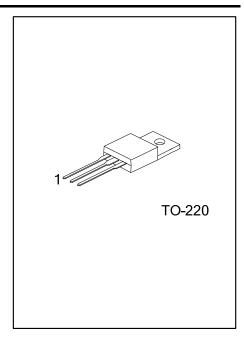
■ DESCRIPTION

The UTC **BTB06A** is a 6A triacs which can be operated in 3 quadrants, it uses UTC's advanced technology to provide customers with high commutation performances.

The UTC **BTB06A** is suitable for inductive load switching operations, also can be used in ON/OFF function applications such as induction motor starting circuits, heating regulation, static relays etc.

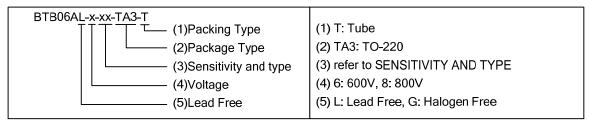
■ SYMBOL





ORDERING INFORMATION

Ordering	Dookogo	Pin .	Assignr	Dooking			
Lead Free	Halogen Free	Package	1	2	3	Packing	
BTB06AL-x-xx-TA3-T	BTB06AG-x-xx-TA3-T	TO-220	MT1	MT2	G	Tube	

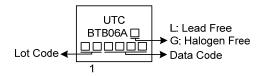


■ SENSITIVITY AND TYPE

DADT NUMBER	VOL	ΓAGE	OFNIOITIV/ITV	TVDE
PART NUMBER	600V	800V	SENSITIVITY	TYPE
BW	0	0	50mA	SNUBBERLESS
CW	0	0	35mA	SNUBBERLESS
SW	0	0	10mA	LOGIC LEVEL
TW	0	0	5mA	LOGIC LEVEL

⊚: Available

MARKING



www.unisonic.com.tw 1 of 4

■ ABSOLUTE MAXIMUM RATINGS

PARAMETER	SYMBOL	RATINGS	UNIT		
RMS On-State Current (Full Sine Wave)	T _C =105°C		I _{T(RMS)}	6	A
Non Repetitive Surge Peak On-State	F=50Hz	t=20ms	I _{TSM}	60	Α
Current (Full Cycle T _J initial=25°C)	F=60Hz	t=16.7ms	119111	63	Α
I ² t Value for Fusing	t _P =10ms		l ² t	21	A ² s
Critical Rate of Rise of On-State Current: I _G =2xI _{GT} , tr≤100ns	F=120Hz	T _J =125°C	dl/dt	50	A/µs
Peak Gate Current	t _P =20µs	T _J =125°C	I_{GM}	4	Α
Average Gate Power Dissipation	T _J =125°C	$P_{G(AV)}$	1	W	
Operating Junction Temperature		T_J	-40~+125	°C	
Storage Junction Temperature		T _{STG}	-40~+150	°C	

Note: Absolute maximum ratings are those values beyond which the device could be permanently damaged. Absolute maximum ratings are stress ratings only and functional device operation is not implied.

■ THERMAL RESISTANCES

PARAMETER	SYMBOL	RATINGS	UNIT
Junction to Ambient	θ_{JA}	60	°C/W
Junction to Case (AC)	θ_{JC}	1.8	°C/W

■ ELECTRICAL CHARACTERISTICS (T_J= 25°C, unless otherwise specified)

FOR SNUBBERLESS AND LOGIC LEVEL (3 QUADRANTS)

		TEST		TW			SW			CW			BW			
PARAMETER	SYMBOL	CONDITIO		MIN		MAX	MIN		MAX	MIN		MAX	MIN	TYP	MAX	UNIT
Gate Trigger Current (Note 1)	I _{GT}	V _D =12V	1-11-111			5			10			35			50	mA
Gate Trigger Voltage	V _{GT}	R _L =30Ω	1-11-111			1.3			1.3			1.3			1.3	V
Gate Non-Trigger Voltage	V_{GD}	$V_D=V_{DRM}$, $R_L=3.3k\Omega$, $T_J=125^{\circ}C$	1-11-111	0.2			0.2			0.2			0.2			V
Holding Current (Note 2)	Iн	I _T =100mA				10			15			35			50	mA
Latching Current	ΙL	I _G =1.2I _{GT}	I-III II			10 15			25 30			50 60			70 80	mA mA
Critical Rate of Rise of Off-State Voltage (Note 2)	dV/dt	V _D =67%V _{DR} Gate Open, T _J =125°C		20			40			400			1000			V/µs
Critical Rate of Rise of		(dV/dt)c=0.1 T _J =125°C	lV/μs	2.7			3.5									A/ms
Off-State Voltage at	(dl/dt)c	(dV/dt)c=10 T _J =125°C	V/µs,	1.2			2.4									A/ms
Commutation (Note 2)		Without Snu T _J = 125°C	ıbber							3.5			5.3		_	A/ms

Notes: 1. Minimum I_{GT} is guaranteed at 5% of I_{GT} max.

2. For both polarities of MT2 referenced to MT1.

■ STATIC CHARACTERISTICS

PARAMETER	SYMBOL	TEST CONDITIONS		MIN	TYP	MAX	UNIT
Peak On-State Voltage (Note 2)	V_{TM}	I _{TM} =8.5A, t _P =380μs	T _J =25°C			1.55	V
Threshold Voltage (Note 2)	V_{TO}		T _J =125°C			0.85	V
Dynamic Resistance (Note 2)	R_D		T _J =125°C			60	mΩ
Repetitive Peak Off-State Current	I _{DRM}	\ \ \ \ \ \ \ \ \ \ \ \ \ \ \ \ \ \ \	T _J =25°C			5	μΑ
	I _{RRM}	V _{DRM} =V _{RRM}	T _J =125°C			1	mA

Note: 1. Minimum I_{GT} is guaranteed at 5% of I_{GT} max.

2. For both polarities of MT2 referenced to MT1.

UTC assumes no responsibility for equipment failures that result from using products at values that exceed, even momentarily, rated values (such as maximum ratings, operating condition ranges, or other parameters) listed in products specifications of any and all UTC products described or contained herein. UTC products are not designed for use in life support appliances, devices or systems where malfunction of these products can be reasonably expected to result in personal injury. Reproduction in whole or in part is prohibited without the prior written consent of the copyright owner. The information presented in this document does not form part of any quotation or contract, is believed to be accurate and reliable and may be changed without notice.