

## DATASHEET

# SMD Top View LEDs 67-11-GHC-Y0U1V2A6E-2T8-AM



#### **Features**

- · RoHS compliant.
- P-LCC-2 package.
- · Colorless clear resin.
- Wide viewing angle 120°.
- Inner reflector and white package.
- Brightness: 450 to 1120 mcd at 20mA.
- · Qualification according to AEC-Q101 rev C
- Precondition: Bases on JEDEC J-STD 020 Level 3.
- Useable in severe lead free processes with automotive reflow profile (IR reflow or wave soldering)

### **Applications**

- Automotive backlighting or indicator: Dashboard, switch, audio and video equipments...etc.
- Backlight: LCD, switches, symbol, mobile phone and illuminated advertising.
- Display for indoor and outdoor application.
- · Ideal for coupling into light guides.
- Substitution of traditional light.
- Optical indicator.
- General applications.

www.everlight.com



#### **Device Selection Guide**

Chip Materials	Emitted Color	Resin Color
InGaN	Brilliant Green	Water Clear

## Absolute Maximum Ratings (Ta=25)

Parameter	Symbol	Rating	Unit
Reverse Voltage	$V_R$	5	V
Forward Current	I <sub>F</sub>	30	mA
Peak Forward Current (Duty 1/10 @1KHz)	I <sub>FP</sub>	100	mA
Power Dissipation	Pd	110	mW
Junction Temperature	T <sub>j</sub>	125	
Operating Temperature	$T_{opr}$	-40 ~ +100	
Storage Temperature	$T_{stg}$	-40 ~ +110	
T1 10 10	Rth <sub>J-A</sub>	250	K/W
Thermal Resistance	Rth <sub>J-S</sub>	150	K/W
ESD	ESD <sub>HBM</sub>	2000	V
(Classification acc. AEC Q101)	ESD <sub>MM</sub>	200	V
Soldering Temperature	$T_{sol}$		or 30 sec.



## **Electro-Optical Characteristics (Ta=25)**

Parameter	Symbol	Min.	Тур.	Max.	Unit	Condition
Luminous Intensity	lv	450		1120	mcd	I <sub>F</sub> =20mA
Viewing Angle	2θ <sub>1/2</sub>		120		deg	I <sub>F</sub> =20mA
Peak Wavelength	λр		518		nm	I <sub>F</sub> =20mA
Dominant Wavelength	λd	520		535	nm	I <sub>F</sub> =20mA
Spectrum Radiation Bandwidth	Δλ		35		nm	I <sub>F</sub> =20mA
Forward Voltage	V <sub>F</sub>	2.6		3.8	V	I <sub>F</sub> =20mA
Reverse Current	I <sub>R</sub>			50	μΑ	V <sub>R</sub> =5V

#### Note:

- 1. Tolerance of Luminous Intensity: ±11%
- 2. Tolerance of Dominant Wavelength: ±1nm
- 3. Tolerance of Forward Voltage: ±0.1V

## **Bin Range of Luminous Intensity**

Bin Code	Min.	Max.	Unit	Condition
U1	450	560		
U2	560	710		
V1	710	900	mcd	I <sub>F</sub> =20mA
V2	900	1120		

Note:

Tolerance of Luminous Intensity: ±11%

**Expired Period: Forever** 



## **Bin Range of Dominant Wavelength**

Bin Code	Min.	Max.	Unit	Condition
Х	520	525		
Y	525	530	nm	I <sub>F</sub> =20mA
Z	530	535		

Note:

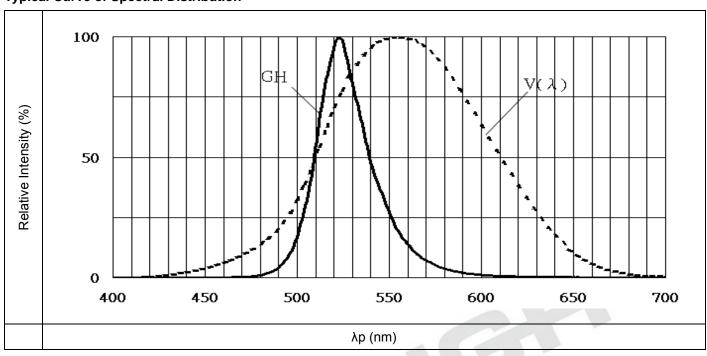
Tolerance of Dominant Wavelength: ±1nm





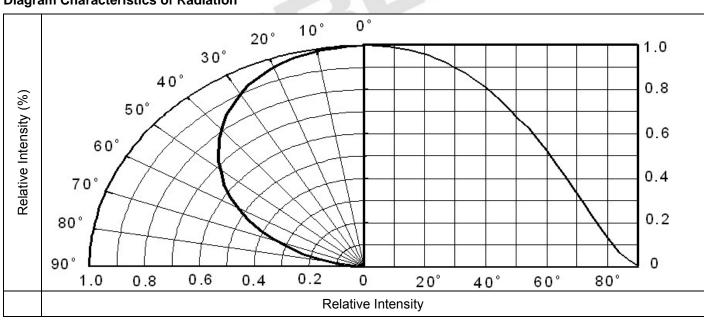
## **Typical Electro-Optical Characteristics Curves**

#### **Typical Curve of Spectral Distribution**



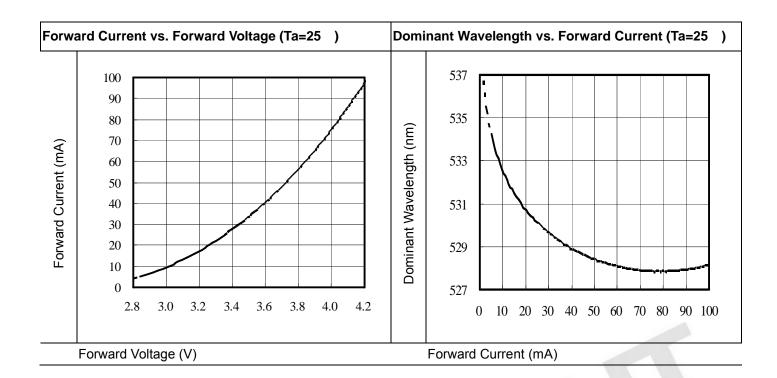
Note:  $V(\lambda)$ =Standard eye response curve;  $I_F$  =20mA

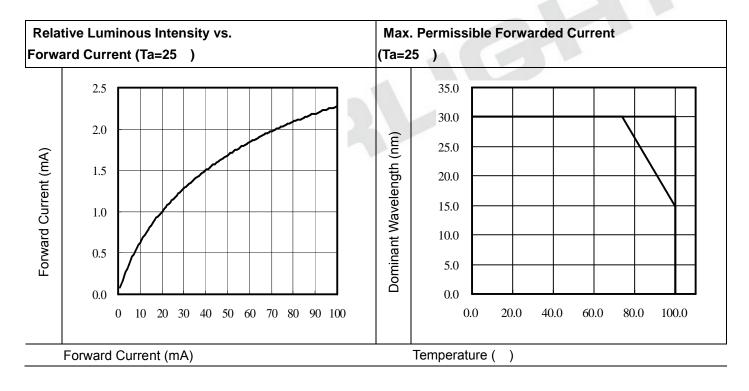
#### **Diagram Characteristics of Radiation**



LifecyclePhase: Approved

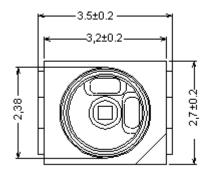


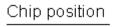


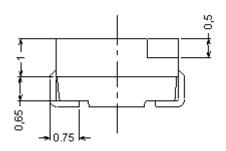


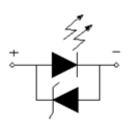


## **Package Dimension**

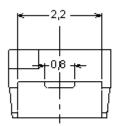








Polarity



Note: Tolerances unless mentioned ±0.1mm. Unit = mm



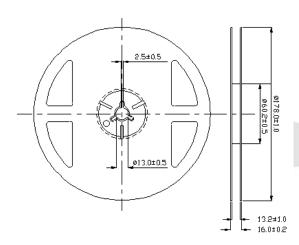
## **Moisture Resistant Packing Materials**

#### **Label Explanation**

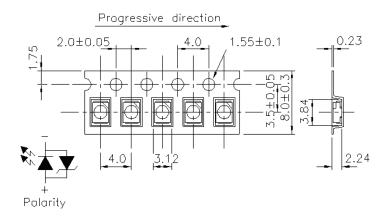


- CPN: Customer's Product Number
- P/N: Product Number
- · QTY: Packing Quantity
- CAT: Luminous Intensity Rank
- HUE: Dom. Wavelength Rank
- REF: Forward Voltage RankLOT No: Lot Number

#### **Reel Dimensions**



#### Carrier Tape Dimensions: Loaded Quantity 2000 pcs Per Reel



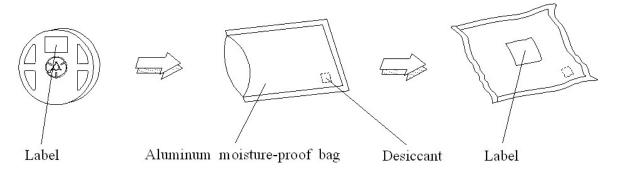
Note: Tolerances unless mentioned ±0.1mm. Unit = mm

R E

www.everlight.com



#### **Moisture Resistant Packing Process**

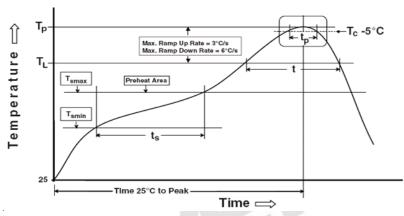


Note: Tolerances unless mentioned ±0.1mm. Unit = mm

#### **Precautions for Use**

#### 1. Soldering Condition

1.1 (A) Maximum Body Case Temperature Profile for evaluation of Reflow Profile



Note:

#### **Preheat**

Temperature min (T <sub>smin</sub> )	150 °C
Temperature max (T <sub>smax</sub> )	200°C

Time  $(T_{smin} \text{ to } T_{smax})$   $(t_s)$  60-120 seconds Average ramp-up rate  $(T_{smax} \text{ to } T_p)$  3 °C/second max

#### Other

Liquidus Temperature ( $T_L$ ) 217 °C Time above Liquidus Temperature ( $t_L$ ) 60-150 sec Peak Temperature ( $T_P$ ) 260°C Time within 5 °C of Actual Peak Temperature:  $T_P$  - 5°C 30 s

Ramp- Down Rate from Peak Temperature 6°C /second max.

Time 25°C to peak temperature 8 minutes max.

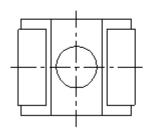
Reflow times 3 times

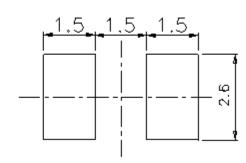
All parameters are maximum body case temperature values and cannot be considered as a soldering profile. The body case temperature was measured by soldering a thermal couple to the soldering point of LEDs.

www.everlight.com



#### (B) Recommend soldering pad-





Note: Tolerances unless mentioned ±0.1mm. Unit = mm

#### 2. Current limiting

A resistor should be used to limit current spikes that can be caused by voltage fluctuations. Otherwise damage could occur.

#### 3. Storage

- 3.1 Moisture proof bag should only be opened immediately prior to usage.
- 3.2 Environment should be less than 30 and 60% RH when moisture proof bag is opened.
- 3.3 After opening the package MSL Conditions stated on page 1 of this spec should not be exceeded.
- 3.4 If the moisture sensitivity card indicates higher than acceptable moisture, the component should be baked at min. 60deg +/-5deg for 24 hours.

#### 4. Iron Soldering

Hand soldering is not recommended for regular production. These guidelines are for rework only. Soldering iron tip should contact each terminal no more than 3 sec at 350 , using soldering iron with nominal power less than 25W. Allow min. 2 sec. between soldering intervals.

#### 5. Usage

Do not exceed the values given in this specification.

#### **Application Restrictions**

High reliability applications such as military/aerospace, automotive safety/security systems, and medical equipment may require different product. If you have any concerns, please contact Everlight before using this product in your application. This specification guarantees the quality and performance of the product as an individual component. Do not use this product beyond the specification described in this document.

Expired Period: Forever