

## **Common Mode Filters**

For high-speed differential signal line/general signal line

## **ACM** series

Type: ACM2012 [0805 inch]\*

ACM2520 [1008 inch]

\* Dimensions Code [EIA]

Issue date: June 2012

<sup>•</sup> All specifications are subject to change without notice.

<sup>•</sup> Conformity to RoHS Directive: This means that, in conformity with EU Directive 2002/95/EC, lead, cadmium, mercury, hexavalent chromium, and specific bromine-based flame retardants, PBB and PBDE, have not been used, except for exempted applications.



# Common Mode Filters Conformity to RoHS Directive For High-speed Differential Signal Line / General Signal Line

ACM Series ACM2012, 2520

#### **FEATURES**

- Although greatly miniaturized, this wire-wound chip-type filter maintains the characteristics needed for a common mode filter.
   Common mode impedance is 1000Ω [at 100MHz], so this filter is greatly effective in supporting noise.
- Almost no affect upon even high speed signals since differential mode impedance is kept low.
- This series includes both 2-line and 3-line types. They are used for various types of circuits and noise.

#### **APPLICATIONS**

- Used for radiation noise suppression for any electronic devices.
- Used to counter common mode noise affecting signals within high-speed lines.
- USB line for personal computers and peripheral equipment.
- IEEE1394 line for personal computers, DVC, STB, etc.
- · LVDS, panel link line for liquid crystal display panels.

## **TEMPERATURE RANGES**

Operating	-40 to +85°C	
Storage(After mount)	–40 to +85°C	

### **PACKAGING STYLE AND QUANTITIES**

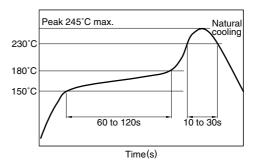
Packaging style	Type	Reel	Quantity
Taping	ACM2012	ø180mm	2000 pieces/reel
	ACIVIZUTZ	ø330mm	10000 pieces/reel
	ACM2520	ø180mm	2000 pieces/reel
		ø330mm	10000 pieces/reel

#### PRODUCT IDENTIFICATION

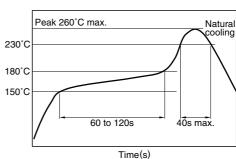
ACM	2012	- 900 -	2P	- T	
(1)	(2)	(3)	(4)	(5)	(6)

- (1) Series name
- (2) Dimensions L×W 2012: 2.0×1.2mm
- (3) Impedance[at 100MHz]  $900: 90\Omega$
- (4) Number of line 2P: 2-line 3P: 3-line
- (5) Packaging styleT: Ø180mm reel tapingTL: Ø330mm reel taping
- (6) TDK internal code

# RECOMMENDED SOLDERING CONDITIONS RECOMMENDED TEMPERATURE PROFILE FOR LEAD-FREE SOLDER



## REFLOW PROFILE FOR SOLDER HEAT RESISTANCE



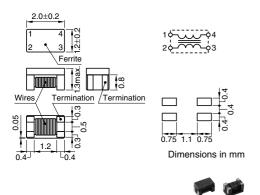
• Conformity to RoHS Directive: This means that, in conformity with EU Directive 2002/95/EC, lead, cadmium, mercury, hexavalent chromium, and specific bromine-based flame retardants, PBB and PBDE, have not been used, except for exempted applications.

## **愛TDK**

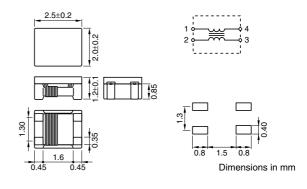
## SHAPES AND DIMENSIONS/CIRCUIT DIAGRAMS/RECOMMENDED PC BOARD PATTERNS

## 2-LINE TYPE

## ACM2012-2P

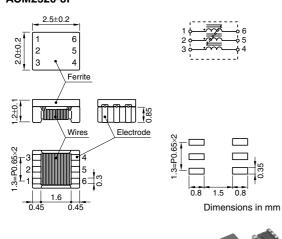


## ACM2520-2P





# 3-LINE TYPE ACM2520-3P



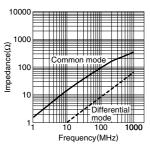
## **ELECTRICAL CHARACTERISTICS**

Part No.	Impedance	DC resistance	Rated voltage	Rated current
	$(\Omega)$ typ.[100MHz]	$(\Omega)$ max.[per 1 line]	Edc(V)max.	Idc(A)max.
2-LINE				
ACM2012-900-2P	90	0.19	50	0.4
ACM2012-121-2P	120	0.22	50	0.37
ACM2012-201-2P	200	0.25	50	0.35
ACM2012-361-2P	360	0.5	50	0.22
ACM2520-301-2P	300	0.35	20	0.4
ACM2520-451-2P	450	0.4	20	0.35
ACM2520-601-2P	600	0.45	20	0.3
ACM2520-102-2P	1000	0.9	20	0.2
3-LINE				
ACM2520-801-3P	800	1.6	20	0.15

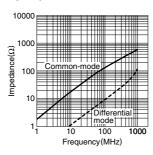


## TYPICAL ELECTRICAL CHARACTERISTICS **IMPEDANCE vs. FREQUENCY CHARACTERISTICS** 2-LINE

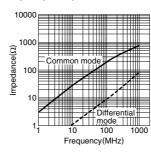
## ACM2012-900-2P



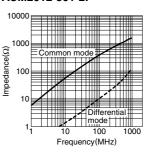
ACM2012-121-2P



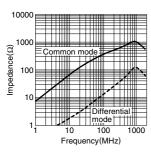
ACM2012-201-2P



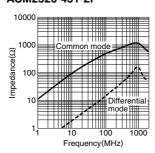
ACM2012-361-2P



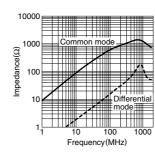
ACM2520-301-2P



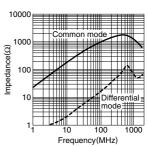
ACM2520-451-2P



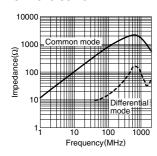
ACM2520-601-2P



ACM2520-102-2P

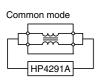


3-LINE ACM2520-801-3P

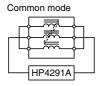


## **MEASURING CIRCUITS**

2-LINE



3-LINE



Differential mode



Differential mode



<sup>•</sup> All specifications are subject to change without notice.