## **EMI FILTER/TVS ARRAY**



### DESCRIPTION

The EM4DLP-100L is a 2mm square DFN-8, 4 line low pass filter array with integrated TVS diodes. The EM4DLP-100L is designed to suppress unwanted EMI/RFI signals and provide ESD protection for high-speed data interfaces such as LCD displays and camera imagers for SMART phones.

With a desired cutoff frequency of 150MHz, the EM4DLP-100L provides good EMI/RFI attenuation better than 35dB in the 800MHz - 3GHz bandwidth. This blocks RF noises from GSM, DCS or Bluetooth which can affect the baseband chipset and other blocks. Coupled with the integrated TVS diodes, this device is able to meet IEC 61000-4-2 (ESD) and 61000-4-4 (EFT) immunity requirements.

### **FEATURES**

- Compatible with IEC 61000-4-2 (ESD): Air 15kV, Contact 8kV
- Compatible with IEC 61000-4-4 (EFT): 40A 5/50ns
- ESD Protection > 25 kilovolts
- EMI Filtering/TVS Low Pass Filters
- >25dB Attenuation from 800MHz to 3GHz
- Protects up to 4 Data Lines
- RoHS Compliant
- REACH Compliant

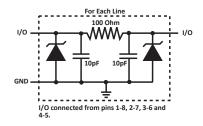
### **MECHANICAL CHARACTERISTICS**

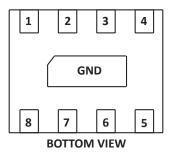
- Molded JEDEC DFN-8LP (Low Profile) Package
- Approximate Weight: 2 milligrams
- Lead-Free Pure-Tin Plating (Annealed)
- Solder Reflow Temperature:
  - Pure-Tin Sn, 100: 260-270°C
- 8mm Tape and Reel Per EIA Standard 481
- Flammability Rating UL 94V-0

### **APPLICATIONS**

- SMART Phones
- LCD Display Panel
- Portable Electronics
- SMART Cards

## **CIRCUIT DIAGRAM & PIN CONFIGURATION**





# **TYPICAL DEVICE CHARACTERISTICS**

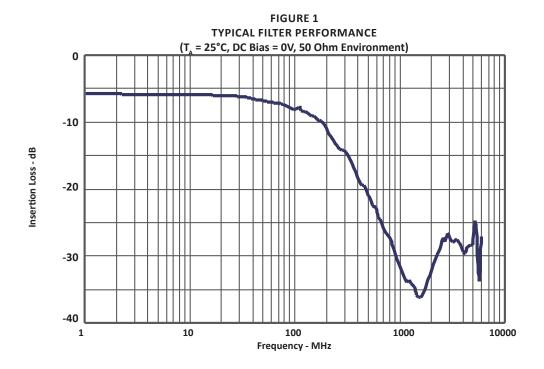
MAXIMUM RATINGS @ 25°C Unless Otherwise Specified							
PARAMETER	SYMBOL	VALUE	UNITS				
Operating Temperature	T <sub>A</sub>	-40 to 85	°C				
Storage Temperature	T <sub>stg</sub>	-55 to 150	°C				
DC Power per Resistor	Р	400	mW				
Typical Resistance ±20%	R	100	OHMs				
Soldering Temperature for 10 seconds	T <sub>L</sub>	265	°C				

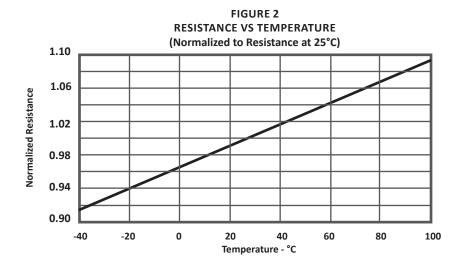
	ELECTRICAL CHARACTERISTICS PER LINE @ 25°C Unless Otherwise Specified								
PART NUMBER			MINIMUM BREAKDOWN VOLTAGE	MAXIMUM REVERSE LEAKAGE CURRENT	TYPICAL FORWARD VOLTAGE	MINIMUM ATTENUATION	CUT-OFF FREQUENCY (50 OHMS I/O) ZERO BIAS	TYPICAL CAPACITANCE (Note 1)	
		V <sub>WM</sub> VOLTS 00 1mA V <sub>(BR)</sub> VOLTS		@ 3V I <sub>D</sub> μΑ	@ 10mA V <sub>F</sub> VOLTS	@ 800-3000 MHz dB	fC MHz	@2.5V, 1MHz C pF	
EM4DLP-100L	4L	5.0	6.0	0.1	0.8	25	150	20	

## NOTES

<sup>1. 30</sup>pF @ 0V, 1MHz, ± 20% tolerance.

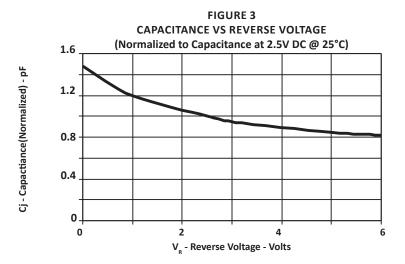
## **TYPICAL DEVICE CHARACTERISTICS**

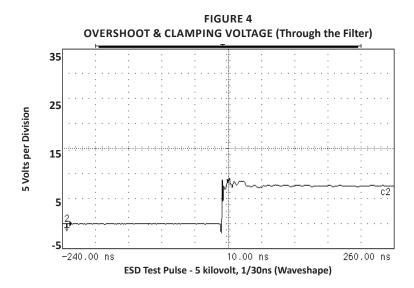




05251.R3 9/12 Page 3 <u>www.protekdevices.com</u>

## TYPICAL DEVICE CHARACTERISTICS





05251.R3 9/12 Page 4 <u>www.protekdevices.com</u>



# DFN-8LP(LOW PROFILE) PACKAGE INFORMATION

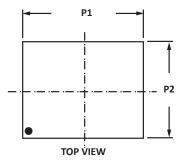
OUTLINE DIMENSIONS								
DIM	MILLIN	IETERS	INCHES					
ווועו	MIN	MAX	MIN	MAX				
P1	1.90	2.10	0.075	0.083				
P2	1.50	1.70	0.059	0.067				
P3	0.50 0.60	0.020	0.024					
L1	0.23	0.30	0.009	0.012				
L2	0.30	0.40	0.012	0.016				
L3	0.13	0.18	0.005	0.007				
р	0.50	BSC	0.020	) BSC				
G1	1.30	1.40	0.051	0.055				
G2	0.35	0.45	0.014	0.018				

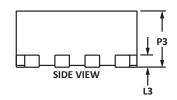
### NOTES

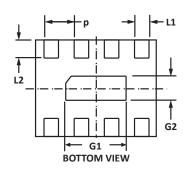
1. Controlling dimension: millimeters.

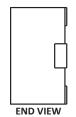
1. Controlling dimension: millimeters.

- 2. Dimensioning and tolerances per ANSI Y14.M, 1985.
- 3. Coplanarity applies to the exposed pad as well as the terminals.

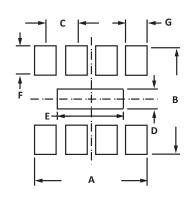




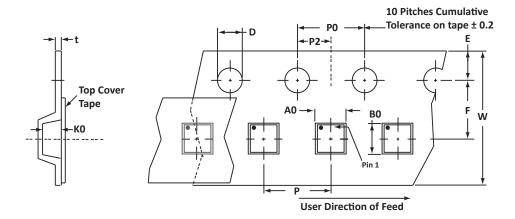




PAD LAYOUT DIMENSIONS								
DIM	MILLIMETERS	INCHES						
ווועו	NOMINAL	NOMINAL						
А	2.20	0.087						
В	1.90	0.075						
С	0.50 BSC	0.020 BSC						
D	0.50	0.020						
E	1.45	0.057						
F	0.40	0.016						
G 0.35 0.014								
NOTES								



## **TAPE AND REEL**



SPECIFICATIONS												
REEL DIA.	TAPE WIDTH	A0	В0	ко	D	E	F	w	P0	P2	Р	tmax
178mm (7")	8mm	2.30 ± 0.10	1.90 ± 0.10	0.70 ± 0.10	1.50 ± 0.10	1.75 ± 0.10	3.50 ± 0.05	8.00 ± 0.30	4.00 ± 0.10	2.00 ± 0.05	4.00 ± 0.10	0.25

### NOTES

- 1. Dimensions are in millimeters.
- 2. Surface mount product is taped and reeled in accordance with EIA-481.
- 3. Suffix T73 = 7" Reel 3,000 pieces per 8mm tape.
- 4. Marking on Part marking code (see page 2) and polarity dot.

Package outline, pad layout and tape specifications per document number 06057.R3 3/11.

	ORDERING INFORMATION								
	BASE PART NUMBER	LEADFREE SUFFIX	TAPE SUFFIX	QTY/REEL	REEL SIZE	TUBE QTY			
EM4DLP-100L -LF			-T73	3,000	7"	n/a			
This device is only available in a Lead-Free configuration.									

05251.R3 9/12 Page 6 <u>www.protekdevices.com</u>



### COMPANY INFORMATION

#### **COMPANY PROFILE**

In business more than 20 years, ProTek Devices™ is a privately-held company located in Tempe, Arizona, that offers a product line of transient voltage suppressors (TVS); avalanche breakdown diodes; steering diode TVS arrays and other surge suppressor component products. These TVS devices protect electronic systems from the effects of lightning, electrostatic discharge (ESD), nuclear electromagnetic pulses (NEMP), inductive switching and EMI / RFI. ProTek Devices also offers high performance interface and linear products that include analog switches; multiplexers; LED drivers; audio control ICs; RF and related high frequency products. The analog devices work in a host of consumer; industrial; automotive and other applications.

### **CONTACT US**

### **Corporate Headquarters**

2929 South Fair Lane Tempe, Arizona 85282 USA

### By Telephone

General: 602-431-8101

Sales: & Marketing: 602-414-5109 Customer Service: 602-414-5114 Product Technical Support: 602-414-5107

Rv Fax

General: 602-431-2288

#### By E-mail:

Sales: sales@protekdevices.com

Customer Service: <a href="mailto:service@protekdevices.com">service@protekdevices.com</a>
Technical Support: <a href="mailto:support@protekdevices.com">support@protekdevices.com</a>

### ProTek Devices (Asia Pacific) Pte. Ltd.

8 Ubi Road 2, #06-19

Zervex

Singapore - 408538 Tel: +65-67488312 Fax: +65-67488313

#### Web

www.protekdevices.com

COPYRIGHT © ProTek Devices 2005 - This literature is subject to all applicable copyright laws and is not for resale in any manner.

SPECIFICATIONS: ProTek reserves the right to change the electrical and or mechanical characteristics described herein without notice

DESIGN CHANGES: ProTek reserves the right to discontinue product lines without notice and that the final judgement concerning selection and specifications is the buyer's and that in furnishing engineering and technical assistance. ProTek assumes no responsibility with respect to the selection or specifications of such products. ProTek makes no warranty, representation or guarantee regarding the suitability of its products for any particular purpose, nor does ProTek assume any liability arising out of the application or use of any product or circuit and specifically disclaims any and all liability without limitation special, consequential or incidental damages.

LIFE SUPPORT POLICY: ProTek Devices products are not authorized for use in life support systems without written consent from the factory.