





WR5005S Single Color 5 Round Shape Type

Features

Package	5 Round shape type, Water Clear epoxy
Product features	 Outer Dimension 5 Round shape type Operation temperature range. Storage Temperature :-40 ~ 100 Operating Temperature :-40 ~ 85 Lead–free soldering compatible RoHS compliant
Dominant wavelength	637 nm
Half Intensity Angle	45 deg.
Die materials	GaAlAs
Rank grouping parameter	Sorted by luminous intensity per rank taping
Soldering methods	TTW (Through The Wave) soldering and manual soldering
ESD	More than 1kV(HBM)
Packing	Bulk: 200pcs(MIN.)

Recommended Applications

Amusement Equipment, Electric Household Appliances, OA/FA, Other General Applications





Color and Luminous Intensity

(Ta=25)

Part No.	Material	Emitted Color	Lens Color		Wave	inant length (nm)	Lumi	nous Inte	nsity
					TYP.	I _F (mA)	MIN.	TYP.	I _F (mA)
WR5005S	GaAlAs	Red	Water Clear	Clear	637	20	200	300	20

Absolute Maximum Ratings

(Ta=25)

Item	Symbol	Absolute Maximum Ratings	Unit
Power Dissipation	P_d	125	mW
Forward Current	I _F	50	mA
Pulse Forward Current 1	I _{FRM}	200	mA
Derating (Ta=25 or higher)	I _F	0.67	mA/
Reverse Voltage	V_R	5	V
Operating Temperature	T _{opr}	-40~+85	
Storage Temperature	T _{stg}	-40~+100	

¹ I_{FRM} Measurement condition: Pulse Width 1ms., Duty 1/20.





Electro-Optical Characteristics

(Ta=25)

Item	Conditions	Symbol	Charact	eristics	Unit
Forward Voltage	1 –20m A	V _F	TYP.	1.9	v
Forward Voltage	I _F =20mA	V F	MAX.	2.4	v
Reverse Current	V _R =4V	I _R	MAX.	100	μА
Peak Wavelength	I _F =20mA	р	TYP.	655	nm
Dominant Wavelength	I _F =20mA	d	TYP.	637	nm
Spectral Line Half Width	I _F =20mA		TYP.	25	nm
Half Intensity Angle	I _F =20mA	2 1/2	TYP.	45	deg.

Luminous Intensity Rank

(Ta=25)

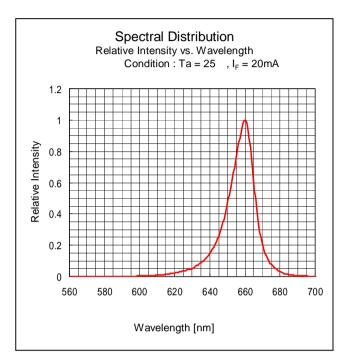
Rank	l _v (m	Condition	
- tallit	MIN.	MAX.	
Α	200	400	
В	280	560	
С	400	800	I _F = 20mA
D	560	1,120	
E	800	-	


Please contact our sales staff concerning rank designation.

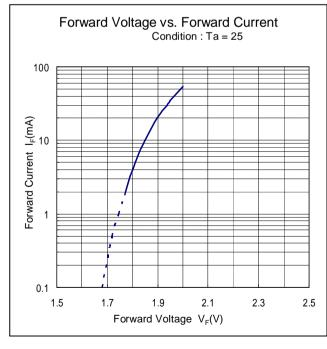


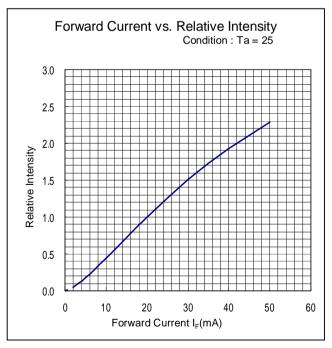


Technical Data





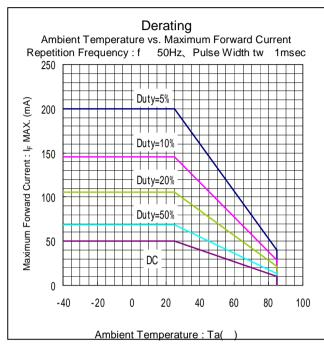


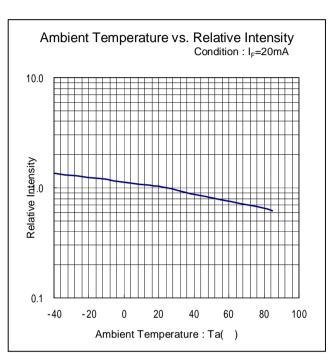


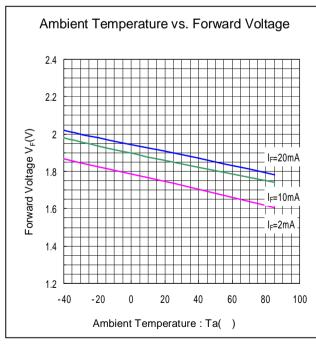


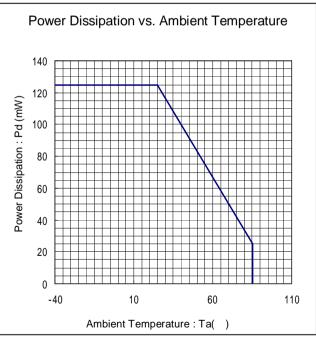


Technical Data





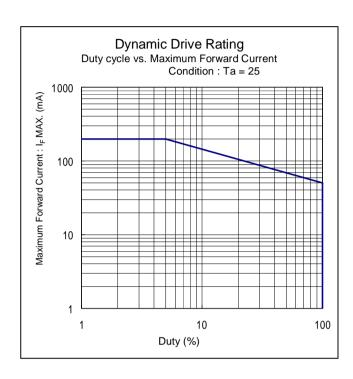


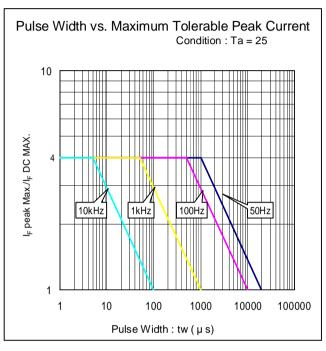






Technical Data





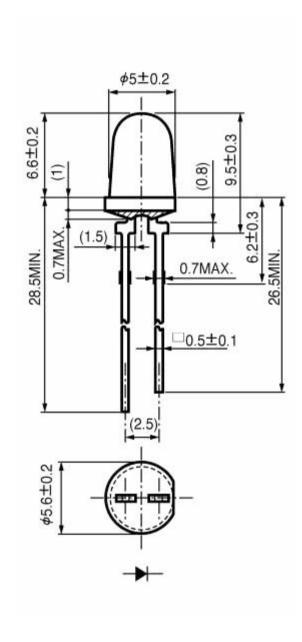




Package Dimensions

(Unit: mm)

Weight: (340)mg







TTW (Through The Wave) soldering Conditions

Pre-heating	100	(MAX.)
Solder Bath Temp.	265	(MAX.)
Dipping Time	5 s	(MAX.)

- 1) The dip soldering process shall be 2 times maximum.
- 2) The product shall be cooled to room temp. before the second dipping process.

The detail is described to LED and Photodetector handling precautions of home page: "Mounting through-hole Type Devices" and "Soldering", and use it after the confirmation, please.

Manual Soldering Conditions

Iron tip temp.	400	(MAX.)
Soldering time and frequency	3 s 2 times	(MAX.) (MAX.)

The detail is described to LED and Photodetector handling precautions of home page:

[&]quot;Mounting through-hole Type Devices" and "Soldering", and use it after the confirmation, please.





Reliability Testing Result

Reliability Testing Result	Applicable Standard	Testing Conditions	Duration	Failure
Room Temp. Operating Life	EIAJED- 4701/100(101)	Ta = 25 , IF = Maxium Rated Current	1,000 h	0/25
Resistance to Soldering Heat	EIAJED- 4701/300(302)	260 ± 5 , 3mm from package base	10s	0/25
Temperature Cycling	⊟AJED- 4701/100(105)	Minimum Rated Storage Temperature(30min) ~ Normal Temperature(15min) ~ Maximum Rated Storage Temperature(30min) ~ Normal Temperature(15min)	5 cycles	0/25
Wet High Temp. Storage Life	EIAJED- 4701/100(103)	$Ta = 60 \pm 2$, $RH = 90 \pm 5\%$	1,000 h	0/25
High Temp. Storage Life	EIAJED- 4701/200(201)	Ta = Maximum Rated Storage Temperature	1,000 h	0/25
Low Temp. Storage Life	EIAJED- 4701/200(202)	Ta = Minimum Rated Storage Temperature	1,000 h	0/25
Lead Tension	EIAJED- 4701/400(401)	10N,1time (0.4 and Flat Package: 5N)	10s	0/10
Vibration, Variable Frequency	EIAJED- 4701/400(403)	98.1m/s ² (10G), 100 ~ 2KHz sweep for 20min., XYZ each direction	2 h	0/10

Failure Criteria

Items	Symbols	Conditions	Failure criteria
Luminous Intensity	lv	IFValue of each product Luminous Intensity	Testing Min. Value < Spec. Min. Value x 0.5
Forward Voltage	VF	IFValue of each product Forward Voltage	Testing Max. Value Spec. Max. Value x 1.2
Reverse Current	I R	VR = Maximum Rated Reverse Voltage V	Testing Max. Value Spec. Max. Value x 2.5
Cosmetic Appearance	-	-	Occurrence of notable decoloration, deformation and cracking





Special Notice to Customers Using the Products and Technical Information Shown in This Data Sheet

- The technical information shown in the data sheets are limited to the typical characteristics and circuit
 examples of the referenced products. It does not constitute the warranting of industrial property nor the
 granting of any license.
- 2) For the purpose of product improvement, the specifications, characteristics and technical data described in the data sheets are subject to change without prior notice. Therefore it is recommended that the most
- 3) When using the products described in the data sheets, please adhere to the maximum ratings for operating voltage, heat dissipation characteristics, and other precautions for use. We are not responsible for any damage which may occur if these specifications are exceeded.
- 4) The products that have been described to this catalog are manufactured so that they will be used for the electrical instrument of the benchmark (OA equipment, telecommunications equipment, AV machine, home

appliance and measuring instrument).

updated specifications be used in your design.

The application of aircrafts, space borne application, transportation equipment, medical equipment and nuclear power control equipment, etc. needs a high reliability and safety, and the breakdown and the wrong

operation might influence the life or the human body. Please consult us beforehand if you plan to use our product for the usages of aircrafts, space borne application, transportation equipment, medical equipment and nuclear power control equipment, etc. except OA equipment, telecommunications equipment, AV machine, home appliance and measuring instrument.

- 5) In order to export the products or technologies described in this data sheet which are under the "Foreign Exchange and Foreign Trade Control Law," it is necessary to first obtain an export permit from the Japanese government.
- 6) No part of this data sheet may be reprinted or reproduced without prior written permission from Stanley Electric Co., Ltd.
- 7) The most updated edition of this data sheet can be obtained from the address below:

http://www.stanley-components.com