

# B40C5000/3300 - B500C5000/3300



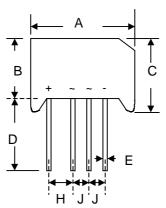
## 5.0A SINGLE-PHASE BRIDGE RECTIFIER

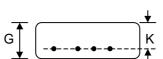
### **Features**

- Diffused Junction
- Low Forward Voltage Drop
- High Current Capability
- High Reliability
- High Surge Current Capability
- High Case Dielectric Strength
- Ideal for Printed Circuit Boards

# Mechanical Data

- Case: RS-5, Molded Plastic
- Terminals: Plated Leads Solderable per MIL-STD-202, Method 208
- Polarity: As Marked on Body
- Weight: 9.8 grams (approx.)
- Mounting Position: Any
- Marking: Type Number
- Lead Free: For RoHS / Lead Free Version,
  Add "-LF" Suffix to Part Number, See Page 4





RS-5				
Dim	Min	Max		
Α	39.40	40.10		
В	20.20	21.00		
С	21.00	21.70		
D	25.40	_		
E	0.97 Ø	1.07 Ø		
G	6.20	6.70		
Н	9.80	10.20		
J	7.20	7.60		
K	4.60	5.00		
All Dimensions in mm				

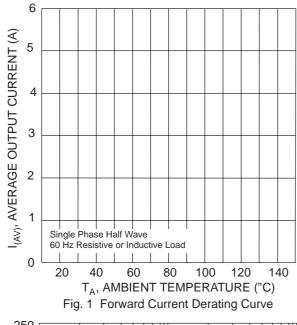
## Maximum Ratings and Electrical Characteristics @T<sub>A</sub>=25°C unless otherwise specified

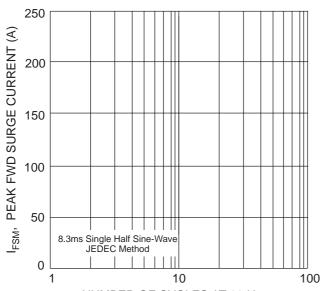
Single Phase, half wave, 60Hz, resistive or inductive load. For capacitive load, derate current by 20%.

Characteristic	Symbol	B40C 5000/3300	B80C 5000/3300	B125C 5000/3300	B250C 5000/3300	B380C 5000/3300	B500C 5000/3300	Unit
Peak Repetitive Reverse Voltage Working Peak Reverse Voltage DC Blocking Voltage	Vrrm Vrwm Vr	100	200	300	600	900	1000	V
Recommend Input Voltage	VRMS	40	80	125	250	380	500	٧
Average Rectified Output Current @T <sub>A</sub> = 45°C (Note 1)	ed Output Current @T <sub>A</sub> = 45°C Io 5.0		Α					
Non-Repetitive Peak Forward Surge Current 8.3ms Single half sine-wave superimposed on rated load (JEDEC Method)	IFSM	250			Α			
Repetitive Peak Forward Surge Current	İFRM	30				Α		
Forward Voltage per leg @I <sub>F</sub> = 5.0A	VFM			1	.0			٧
Peak Reverse Current $@T_C = 25^{\circ}C$ At Rated DC Blocking Voltage $@T_C = 125^{\circ}C$	lr	10 6.0		μA mA				
Rating for Fusing (t < 8.3ms) (Note 2)	l <sup>2</sup> t	110				A <sup>2</sup> s		
Typical Thermal Resistance per leg (Note 1)	$R_{\theta}$ JA			2	.6			°C/W
Operating and Storage Temperature Range	Tj, Tstg	-55 to +150					°C	

Note: 1. Mounted on 200mm<sup>2</sup> metal chassis.

2. Non-repetitive for t > 1ms and < 8.3ms.





NUMBER OF CYCLES AT 60 Hz Fig. 3 Max Non-Repetitive Peak Fwd Surge Current

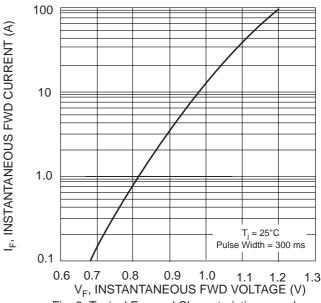


Fig. 2 Typical Forward Characteristics, per element

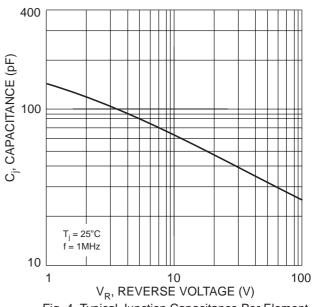
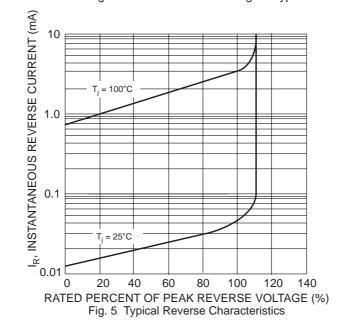
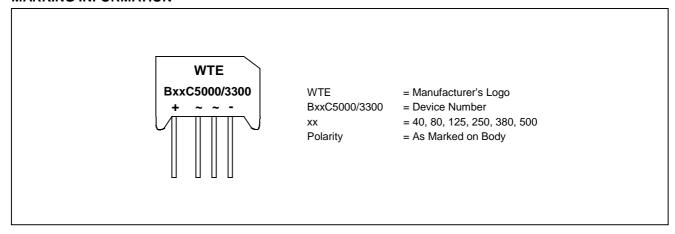


Fig. 4 Typical Junction Capacitance Per Element



## **MARKING INFORMATION**



## **PACKAGING INFORMATION**

## **BULK**

Inner Box Size L x W x H (mm)	Quantity (PCS)	Carton Size L x W x H (mm)	Quantity (PCS)	Approx. Gross Weight (KG)
230 x 230 x 56	200	500 x 255 x 275	2,000	23.0

Note: 1. Paper box, white or brown color.

#### **ORDERING INFORMATION**

Product No.	Package Type	Shipping Quantity		
B40C5000/3300	SIL Bridge	200 Units/Box		
B80C5000/3300	SIL Bridge	200 Units/Box		
B125C5000/3300	SIL Bridge	200 Units/Box		
B250C5000/3300	SIL Bridge	200 Units/Box		
B380C5000/3300	SIL Bridge	200 Units/Box		
B500C5000/3300	SIL Bridge	200 Units/Box		

- Shipping quantity given is for minimum packing quantity only. For minimum order quantity, please consult the Sales Department.
- To order Lead Free version (with Lead Free finish), add "-LF" suffix to part number above. For example, B40C5000/3300-LF.

Won-Top Electronics Co., Ltd (WTE) has checked all information carefully and believes it to be correct and accurate. However, WTE cannot assume any responsibility for inaccuracies. Furthermore, this information does not give the purchaser of semiconductor devices any license under patent rights to manufacturer. WTE reserves the right to change any or all information herein without further notice.

**WARNING**: DO NOT USE IN LIFE SUPPORT EQUIPMENT. WTE power semiconductor products are not authorized for use as critical components in life support devices or systems without the express written approval.

Won-Top Electronics Co., Ltd.

No. 44 Yu Kang North 3rd Road, Chine Chen Dist., Kaohsiung, Taiwan

**Phone:** 886-7-822-5408 or 886-7-822-5410

Fax: 886-7-822-5417 Email: sales@wontop.com Internet: http://www.wontop.com

We power your everyday.