
Board to Board Connectors



Features:

- Low profile connector system for 1.00mm pitch cable to board or board to board applications - only .100/(2.54mm) tall on female (socket) side.
- Robust design features screwmachined terminals and multifinger contacts rated at 3 amps.
- · Fits within existing board layouts.
- Over-molded lead frame seals surface mount pins to prevent solder wicking.
- SMT and thru-hole designs available.
- · Passed 20-Day MFG test.

Specifications:

Terminals:

Brass - Copper Alloy (C36000) ASTM-B-16

Contacts:

Beryllium Copper (C17200) ASTM-B-194

Lead Frame:

Beryllium Copper (CA 172)

Plating:

G - Gold over Nickel GH - Heavy Gold over Nickel M - Matte Tin over Nickel

Gold per ASTM-B-488 Matte Tin per ASTM545-97 Nickel per QQ-N-290

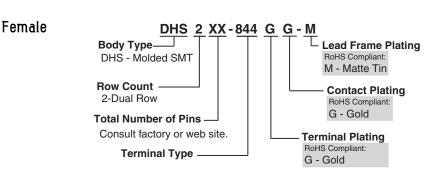


5 Energy Way, West Warwick, RI 02893 USA Tel: 800.424.9850 | 401.823.5200 Fax: 401.823.8723 info@advanced.com | www.advanced.com Catalog 16A

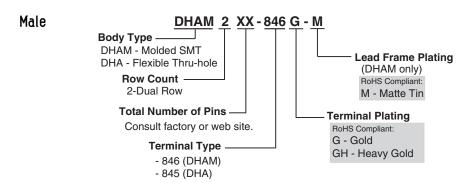
Mezza-pede® Low Profile SMT Connectors .039/(1.00mm) Pitch • For Cable to Board or Board to Board Applications



How To Order



Packaging: DHS is supplied in tape and reel packaging.

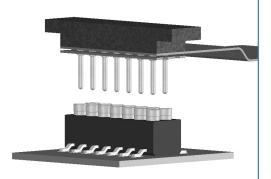


Packaging: DHAM is supplied with pick-and-place cover in tape and reel packaging.

DHA is supplied in standard trays. (Trays are not suitable for automated pick-and-place processes).


Mezza-pede® Low Profile SMT Connectors .039/(1.00mm) Pitch • For Cable to Board or Board to Board Applications

How It Works



Thru-hole Flex Cable Application


- 1. The male terminals are supplied in a polyimide film carrier to facilitate handling.
- A stiffener with a recommended thickness of .020 inches should be used between the terminal pins and the flex circuit. (Stiffener not supplied)
- 3. The recommended maximum hole in the stiffener is .018 diameter.
- The flex circuit should have a minimum diameter plated through hole of .016.
 Standard practices for flex circuit thru-hole and annular rings should apply.
- 5. An FR-4 cover can be used to protect the top solder joints if required. (not supplied)



SMT Board to Board Application

- In an SMT application, the SMT socket (DHS) or either header (DHA, DHAM) can be used on PC boards, rigid flex or flex circuits.
- 2. SMT pad size should meet IPC standards for surface mount components.
- 3. See lead dimension and foot size on applicable CAD drawing for reference.
- Tape and reel packaging is provided for SMT assembly.

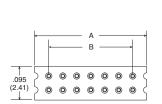
Board to Board Connectors

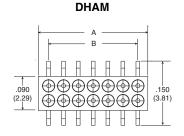


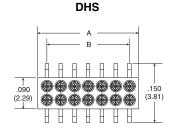
Typical Applications

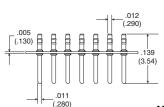
- Tunable Laser power connector (flex cable to board)
- Tunable Laser connector (board to board)
- Signal connector (flex cable to board)
- Low profile board to board connector

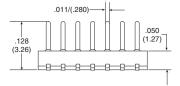
Dimensional Information DHA











.105 (2.67)	.(2))80 .03)
	LB B B B B B B C	.03)

(1200)	Number	Row Count		
Part Number	of Pins	Configuration	Α	В
DHS/DHAM	8	2 x 4	.171/(4.34)	.118/(3.00)
DHS/DHAM	14	2 x 7	.290/(7.36)	.236/(6.00)
DHS/DHAM	36	2 x 18	.722/(18.34)	.669/(17.00)
DHA	8	2 x 4	.197/(5.00)	.118/(3.00)
DHA	14	2 x 7	.315/(8.00)	.236/(6.00)
DHA	36	2 x 18	.748/(19.00)	.669/(17.00)

Note: Pin to pin spacing is.039/(1.00). Lead frame width is .010/(0.25).

Available Online:

- · Additional test data and reports
- CAD Drawings



5 Energy Way, West Warwick, RI 02893 USA Tel: 800.424.9850 | 401.823.5200 Fax: 401.823.8723 info@advanced.com | www.advanced.com Catalog 16A