
CPSM

www.vishay.com

Vishay Dale

Wirewound Resistors, Commercial Power, Surface Mount



FEATURES

- Direct mounting on printed circuit board
- High wattage capabilities, low board temperatures
- Meets or exceeds EIA-RS-344 requirements
- Special inorganic potting compound and ceramic case provide high thermal conductivity in a fireproof package
 GREEN
- Superior surge capability
- Compliant to RoHS Directive 2002/95/EC



(5-2008)**

Available

Notes

- * Pb containing terminations are not RoHS compliant, exemptions may apply
- ** Please see document "Vishay Material Category Policy": www.vishay.com/doc?99902

STANDARD ELECTRICAL SPECIFICATIONS						
GLOBAL MODEL	HISTORICAL MODEL	POWER RATING P _{40 °C} W	RESISTANCE RANGE Ω	TOLERANCE ± %	WEIGHT (typical) g	
CPSM03	CPSM-3	3	0.1 to 1K	5, 10	5.5	
CPSM05	CPSM-5	5	0.1 to 1K	5, 10	6.5	

TECHNICAL SPECIFICATIONS				
PARAMETER	UNIT	CPSM RESISTOR CHARACTERISTICS		
Temperature Coefficient	ppm/°C	\pm 300 for 1.0 Ω and above; \pm 600 below 1.0 Ω		
Short Time Overload - 5 x rated power for 5 s		5 x rated power for 5 s		
Operating Temperature °C		- 65 to + 275		
Dielectric Withstanding Voltage	V _{AC}	1000		
Maximum Working Voltage V $(P \times R)^{1/2}$		(P x R) ^{1/2}		

GLOBAL PART NUMBER INFORMATION						
Global Part Numbering example	Global Part Numbering example: CPSM0315R00JB31					
C P S M 0 3 1 5 R 0 0 J B 3 1						
GLOBAL MODEL	VALUE	TOLER	ANCE	PACKAGING		SPECIAL
CPSM03	R = Decimal	$H = \pm 3$.0 %	E31 = Lead(Pb)-free,		(Dash number)
CPSM05	K = Thousand	J = ± 5.0 %		4 layer bulk		(Up to 3 digits)
	R1500 = 0.15 Ω	R1500 = 0.15 Ω K = ± 10 %		B31 =Tin/lead		From 1 to 999
	100R0 = 100 Ω	100R0 = 100 Ω		4 layer bulk	,	as applicable
	1K000 = 1 kΩ					
Historical Part Numbering example: CPSM-3 15 Ω 5 % B31						
CPSM-3	15 Ω	15 Ω		5 %		B31
HISTORICAL MODEL	RESISTANCE	RESISTANCE VALUE TOLE		RANCE CODE		PACKAGING

Document Number: 30106

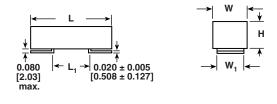
THIS DOCUMENT IS SUBJECT TO CHANGE WITHOUT NOTICE. THE PRODUCTS DESCRIBED HEREIN AND THIS DOCUMENT ARE SUBJECT TO SPECIFIC DISCLAIMERS, SET FORTH AT www.vishay.com/doc?91000

Vishay Dale

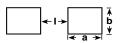
CPSM

DIMENSIONS

VISHA



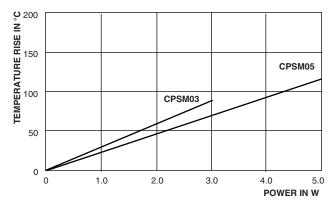
www.vishay.com



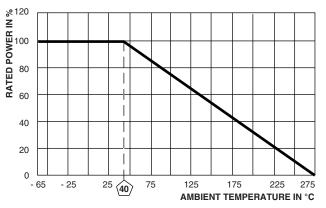
	DIMENSIONS in inches [millimeters]					
MODEL	L ± 0.032 [0.813]	W ± 0.031 [0.787]	L ₁ ± 0.062 [1.57]	W ₁ + 0.032 [0.813] - 0.012 [0.305]	H ± 0.031 [0.787]	
CPSM03	0.906	0.374	0.480	0.287	0.374	
	[23.01]	[9.50]	[12.19]	[7.29]	[9.50]	
CPSM05	1.060	0.374	0.590	0.287	0.374	
	[26.92]	[9.50]	[14.99]	[7.29]	[9.50]	

MODEL	SOLDER PAD DIMENSIONS in inches [millimeters]				
WODEL	а	b	I		
CPSM03	0.420	0.340	0.380		
	[10.67]	[8.64]	[9.65]		
CPSM05	0.440	0.340	0.490		
	[11.18]	[8.64]	[12.45]		

TEMPERATURE RISE



DERATING



MATERIAL SPECIFICATIONS				
Element	Copper-nickel alloy or nickel-chrome alloy, depending on resistance value			
Core	Woven fiberglass			
Body	Steatite ceramic case with inorganic potting compound			
Terminals	Tin/lead plated steel (lead (Pb)-free version will be 100 % tin)			
Part Marking	DALE, model, wattage, value, tolerance, date code			

PERFORMANCE					
TEST	CONDITIONS OF TEST	TEST LIMITS (EIA RS-344)			
Thermal shock	- 55 °C to + 165 °C, 5 cycles, 30 min dwell time	± (5.0 % + 0.05 Ω) Δ <i>R</i>			
Short time overload	5 x rated power for 5 s	\pm (4.0 % + 0.05 Ω) Δ <i>R</i>			
Dielectric withstanding voltage	1000 V _{RMS} for one min	\pm (2.0 % + 0.05 Ω) ΔR			
Low temperature operation	- 65 °C, full rated working voltage for 45 min	± (3.0 % + 0.05 Ω) Δ <i>R</i>			
Humidity	75 °C, 90 % to 100 % RH, 240 h	± (5.0 % + 0.05 Ω) Δ <i>R</i>			
Load life	1000 h at rated power, + 40 °C, 1.5 h "ON", 0.5 h "OFF"	± (10.0 % + 0.05 Ω) Δ <i>R</i>			
Resistance to solder heat	+ 260 °C solder, 10 s to 12 s dwell, 25 mm/s emergence	± (4.0 % + 0.05 Ω) Δ <i>R</i>			

Document Number: 30106

For technical questions, contact: <u>ww2aresistors@vishay.com</u> THIS DOCUMENT IS SUBJECT TO CHANGE WITHOUT NOTICE. THE PRODUCTS DESCRIBED HEREIN AND THIS DOCUMENT ARE SUBJECT TO SPECIFIC DISCLAIMERS, SET FORTH AT <u>www.vishay.com/doc?91000</u>



Vishay

Disclaimer

ALL PRODUCT, PRODUCT SPECIFICATIONS AND DATA ARE SUBJECT TO CHANGE WITHOUT NOTICE TO IMPROVE RELIABILITY, FUNCTION OR DESIGN OR OTHERWISE.

Vishay Intertechnology, Inc., its affiliates, agents, and employees, and all persons acting on its or their behalf (collectively, "Vishay"), disclaim any and all liability for any errors, inaccuracies or incompleteness contained in any datasheet or in any other disclosure relating to any product.

Vishay makes no warranty, representation or guarantee regarding the suitability of the products for any particular purpose or the continuing production of any product. To the maximum extent permitted by applicable law, Vishay disclaims (i) any and all liability arising out of the application or use of any product, (ii) any and all liability, including without limitation special, consequential or incidental damages, and (iii) any and all implied warranties, including warranties of fitness for particular purpose, non-infringement and merchantability.

Statements regarding the suitability of products for certain types of applications are based on Vishay's knowledge of typical requirements that are often placed on Vishay products in generic applications. Such statements are not binding statements about the suitability of products for a particular application. It is the customer's responsibility to validate that a particular product with the properties described in the product specification is suitable for use in a particular application. Parameters provided in datasheets and/or specifications may vary in different applications and performance may vary over time. All operating parameters, including typical parameters, must be validated for each customer application by the customer's technical experts. Product specifications do not expand or otherwise modify Vishay's terms and conditions of purchase, including but not limited to the warranty expressed therein.

Except as expressly indicated in writing, Vishay products are not designed for use in medical, life-saving, or life-sustaining applications or for any other application in which the failure of the Vishay product could result in personal injury or death. Customers using or selling Vishay products not expressly indicated for use in such applications do so at their own risk and agree to fully indemnify and hold Vishay and its distributors harmless from and against any and all claims, liabilities, expenses and damages arising or resulting in connection with such use or sale, including attorneys fees, even if such claim alleges that Vishay or its distributor was negligent regarding the design or manufacture of the part. Please contact authorized Vishay personnel to obtain written terms and conditions regarding products designed for such applications.

No license, express or implied, by estoppel or otherwise, to any intellectual property rights is granted by this document or by any conduct of Vishay. Product names and markings noted herein may be trademarks of their respective owners.

Material Category Policy

Vishay Intertechnology, Inc. hereby certifies that all its products that are identified as RoHS-Compliant fulfill the definitions and restrictions defined under Directive 2011/65/EU of The European Parliament and of the Council of June 8, 2011 on the restriction of the use of certain hazardous substances in electrical and electronic equipment (EEE) - recast, unless otherwise specified as non-compliant.

Please note that some Vishay documentation may still make reference to RoHS Directive 2002/95/EC. We confirm that all the products identified as being compliant to Directive 2002/95/EC conform to Directive 2011/65/EU.