LOW CAPACITANCE MINIATURE TVS ARRAY



DESCRIPTION

The PRSB6.8C is a transient voltage suppressor array (TVS) designed to protect applications such as wireless telecommunication devices, SMART phones and portable electronics. The PRSB6.8C is available in a bidirectional configuration with a working voltage of 4.7V and a minimum breakdown voltage of 5.7V. This device is rated for 10 Watt peak pulse power using the $10/1000\mu s$ waveform, which is sufficient protection for tertiary type lightning threats at key interface locations.

The PRSB6.8C is also suited to protect data lines against ESD and EFT. This device meets the IEC 61000-4-2 and IEC 61000-4 requirements. At higher operating frequencies or faster edge rates, insertion loss and signal integrity are a major concern. This device in conjunction with passive components integrated into a TVS/filter network can be used for EMI/RFI protection.

FEATURES

- Compatible with IEC 61000-4-2 (ESD)
- Compatible with IEC 61000-4-4 (EFT)
- 10 Watts Peak Pulse Power per Line (tp =10/1000µs)
- Bidirectional Configuration
- Protects 1 Data Line
- Low Clamping Voltage
- · Easy Placement for Manufacturing
- Low Capacitance
- RoHS Compliant
- REACH Compliant

MECHANICAL CHARACTERISTICS

- Molded JEDEC DFN-2-0402 Package
- Approximate Weight: 0.8 milligrams
- · Lead-Free Nickel Paladium Gold Plating
- Solder Reflow Temperature 260-270°C
- 8mm Tape and Reel Per EIA Standard 481
- Flammability Rating UL 94V-0

APPLICATIONS

- Noise Suppression for Data Lines
- SMART Phones
- Portable Electronics

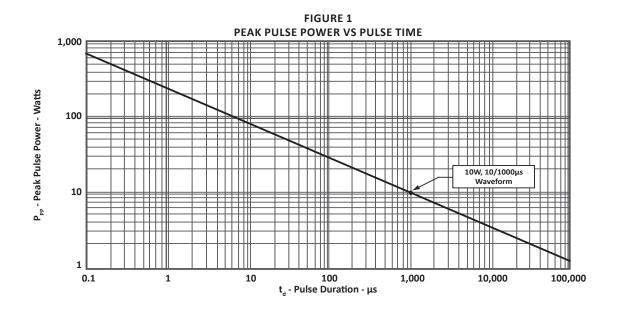
PIN CONFIGURATION



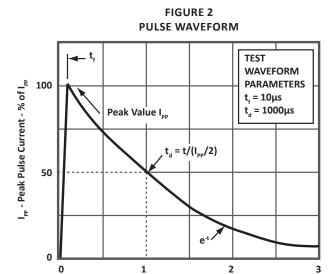
TYPICAL DEVICE CHARACTERISTICS

MAXIMUM RATINGS @ 25°C Unless Otherwise Specified									
PARAMETER SYMBOL VALUE UNIT									
Operating Temperature	T _{OPR}	-55 to 150	°C						
Storage Temperature	T _{stg}	-55 to 150	°C						
Junction Temperature	T _A	150	°C						
Peak Pulse Power (tp = 10/1000μs) - See Figure 1	P _{pp}	10	Watts						
Power Dissipation	Р	150	mW						

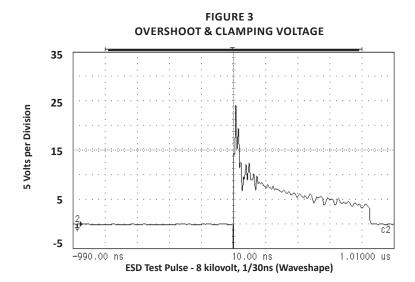
ELECTRICAL CHARACTERISTICS PER LINE @ 25°C Unless Otherwise Specified							
PART NUMBER	DEVICE MARKING	RATED STAND-OFF VOLTAGE V _{wm}	MINIMUM BREAKDOWN VOLTAGE @ 1mA V _(BR)	MAXIMUM LEAKAGE CURRENT @ 3.5V I _D	TYPICAL CAPACITANCE @0V, 1MHz C		
		VOLTS	VOLTS	μΑ	pF		
PRSB6.8C	А	4.7	5.7	0.5	15		



TYPICAL DEVICE CHARACTERISTICS



t - Time - ms





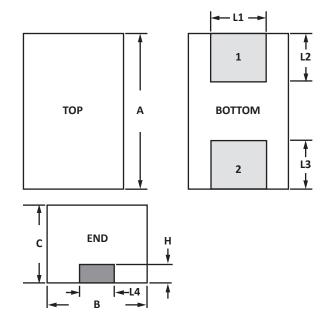


DFN-2-0402 PACKAGE INFORMATION

OPTION 1 - OUTLINE DIMENSIONS						
DIM	MILLIN	IETERS	INCHES			
	MIN	MAX	MIN	MAX		
Α	0.99	1.04	0.039	0.041		
В	0.58	0.64	0.023	0.025		
С	0.43	0.48	0.017	0.019		
Н	0.13	0.18	0.005	0.007		
L1	0.28	0.33	0.011	0.013		
L2	0.23	0.28	0.009	0.011		
L3	0.23	0.28	0.009	0.011		
L4	0.18	0.23	0.007	0.009		

NOTES

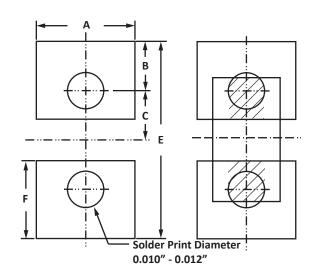
- 1. Dimensioning and tolerances per ANSI Y14.M, 1985.
- 2. Controlling dimension: inches.



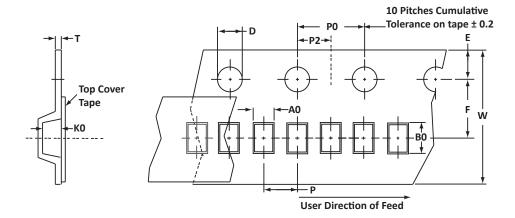
OPTION 1 - PAD LAYOUT DIMENSIONS						
DIM	MILLIN	IETERS	INCHES			
	MIN	MAX	MIN	MAX		
А	0.737	0.787	0.029	0.031		
В	0.331	0.381	0.013	0.015		
С	0.356	0.406	0.014	0.016		
E	1.423	1.523	0.056	0.060		
F	0.534	0.584	0.021	0.023		

NOTES

- 1. Controlling dimension: inches.
- 2. Decimal tolerances for mounting pad: ±0.003" (±0.08 mm).



TAPE AND REEL



SPECIFICATIONS												
REEL DIA.	TAPE WIDTH	A0	В0	ко	D	E	F	w	P0	P2	Р	tmax
178mm (7")	8mm	0.70 ± 0.05	1.15 ± 0.05	0.60 ± 0.003	1.55 ± 0.10	1.75 ± 0.10	3.50 ± 0.05	8.00 ± 0.30	4.00 ± 0.10	2.00 ± 0.05	2.00 ± 0.05	0.25

NOTES

- 1. Dimensions are in millimeters.
- 2. Surface mount product is taped and reeled in accordance with EIA-481.
- 3. Suffix T710 = 7" Reel 10,000 pieces per 8mm tape.
- 4. Marking on Part marking code (see page 2).

Package outline, pad layout and tape specifications per document number 06094.R1 3/11 - Option 1.

ORDERING INFORMATION							
BASE PART NUMBER LEADFREE SUFFIX TAPE SUFFIX QTY/REEL REEL SIZE TUBE Q							
PRSB6.8C	-LF	10,000	7"	n/a			
This device is only available in a Lead-Free configuration.							

 05224.R15 10/12
 Page 5
 www.protekdevices.com



COMPANY INFORMATION

COMPANY PROFILE

In business more than 20 years, ProTek Devices™ is a privately-held company located in Tempe, Arizona, that offers a product line of transient voltage suppressors (TVS); avalanche breakdown diodes; steering diode TVS arrays and other surge suppressor component products. These TVS devices protect electronic systems from the effects of lightning, electrostatic discharge (ESD), nuclear electromagnetic pulses (NEMP), inductive switching and EMI / RFI. ProTek Devices also offers high performance interface and linear products that include analog switches; multiplexers; LED drivers; audio control ICs; RF and related high frequency products. The analog devices work in a host of consumer; industrial; automotive and other applications.

CONTACT US

Corporate Headquarters

2929 South Fair Lane Tempe, Arizona 85282 USA

By Telephone

General: 602-431-8101

Sales: & Marketing: 602-414-5109 Customer Service: 602-414-5114 Product Technical Support: 602-414-5107

Bv Fax

General: 602-431-2288

By E-mail:

Sales: sales@protekdevices.com

Customer Service: service@protekdevices.com
Technical Support: support@protekdevices.com

ProTek Devices (Asia Pacific) Pte. Ltd.

8 Ubi Road 2, #06-19

Zervex

Singapore - 408538 Tel: +65-67488312 Fax: +65-67488313

Web

www.protekdevices.com

COPYRIGHT © ProTek Devices 2007 - This literature is subject to all applicable copyright laws and is not for resale in any manner.

SPECIFICATIONS: ProTek reserves the right to change the electrical and or mechanical characteristics described herein without notice

DESIGN CHANGES: ProTek reserves the right to discontinue product lines without notice and that the final judgement concerning selection and specifications is the buyer's and that in furnishing engineering and technical assistance. ProTek assumes no responsibility with respect to the selection or specifications of such products. ProTek makes no warranty, representation or guarantee regarding the suitability of its products for any particular purpose, nor does ProTek assume any liability arising out of the application or use of any product or circuit and specifically disclaims any and all liability without limitation special, consequential or incidental damages.

LIFE SUPPORT POLICY: ProTek Devices products are not authorized for use in life support systems without written consent from the factory.