EMK23G2H-24.99825M



Series RoHS Compliant (Pb-free) 4 Pad 3.2mm x 5mm SMD 3.3Vdc LVCMOS MEMS Oscillator

EMK23 G 2 H -24.99825M

Nominal Frequency 24 99825MHz

> **Output Control Function** Tri-State (Disabled Output: High Impedance)

Temperature Cycling

Thermal Shock

Vibration

Frequency Tolerance/Stability ±100ppm Maximum over -40°C to +85°C

> **Duty Cycle** 50 ±5(%)

ELECTRICAL SPECIFICATIONS 24.99825MHz **Nominal Frequency** ±100ppm Maximum over -40°C to +85°C (Inclusive of all conditions: Calibration Tolerance at 25°C, **Frequency Tolerance/Stability** Frequency Stability over the Operating Temperature Range, Supply Voltage Change, Output Load Change, First Year Aging at 25°C, 260°C Reflow, Shock, and Vibration) Aging at 25°C ±1ppm Maximum First Year **Operating Temperature Range** -40°C to +85°C Supply Voltage 3.3Vdc ±10% Input Current 20mA Maximum Output Voltage Logic High (Voh) 90% of Vdd Minimum (IOH=-8mA) **Output Voltage Logic Low (Vol)** 10% of Vdd Maximum (IOL=+8mA) **Rise/Fall Time** 2nSec Maximum (Measured from 20% to 80% of waveform) **Duty Cycle** 50 ±5(%) (Measured at 50% of waveform) Load Drive Capability 15pF Maximum **Output Logic Type** CMOS **Output Control Function** Tri-State (Disabled Output: High Impedance) **Output Control Input Voltage** +0.7Vdd Minimum or No Connect to Enable Output, +0.3Vdd Maximum to Disable Output Peak to Peak Jitter (tPK) 250pSec Maximum, 100pSec Typical Start Up Time 50mSec Maximum -55°C to +125°C Storage Temperature Range **ENVIRONMENTAL & MECHANICAL SPECIFICATIONS ESD Susceptibility** MIL-STD-883, Method 3015, Class 2, HBM 2000V Flammability UL94-V0 MIL-STD-883, Method 2002, Condition G, 30,000G **Mechanical Shock Moisture Resistance** MIL-STD-883, Method 1004 **Moisture Sensitivity Level** J-STD-020, MSL 1 **Resistance to Soldering Heat** MIL-STD-202, Method 210, Condition K **Resistance to Solvents** MIL-STD-202, Method 215 Solderability MIL-STD-883, Method 2003 (Pads on bottom of package only)

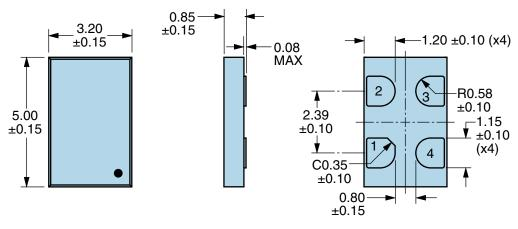
MIL-STD-883, Method 1010, Condition B

MIL-STD-883, Method 1011, Condition B MIL-STD-883, Method 2007, Condition A, 20G

EMK23G2H-24.99825M



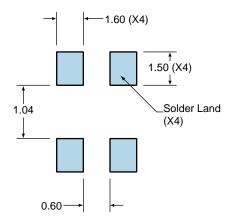
MECHANICAL DIMENSIONS (all dimensions in millimeters)



PIN	CONNECTION
1	Tri-State
2	Ground
3	Output
4	Supply Voltage
LINE	MARKING
1	XXXX or XXXXX XXXX or XXXXX=Ecliptek Manufacturing Lot Code

Suggested Solder Pad Layout

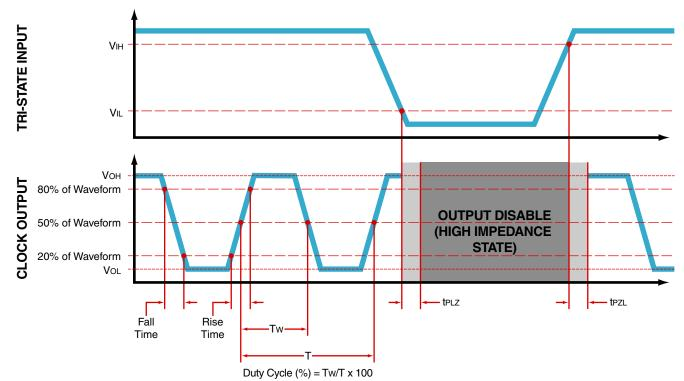
All Dimensions in Millimeters



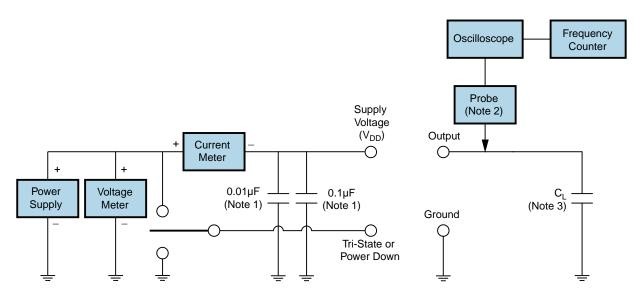
All Tolerances are ±0.1

EMK23G2H-24.99825M









Note 1: An external 0.1μ F low frequency tantalum bypass capacitor in parallel with a 0.01μ F high frequency ceramic bypass capacitor close to the package ground and V_{DD} pin is required.

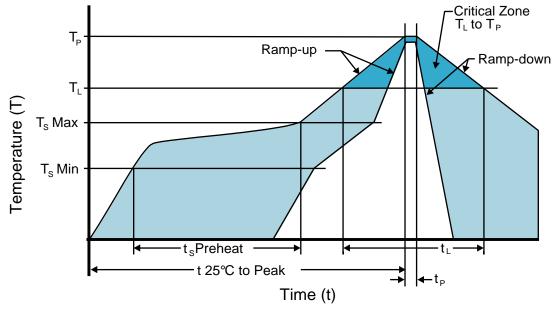
Note 2: A low capacitance (<12pF), 10X attenuation factor, high impedance (>10Mohms), and high bandwidth (>300MHz) passive probe is recommended.

Note 3: Capacitance value \dot{C}_L includes sum of all probe and fixture capacitance.



Recommended Solder Reflow Methods

EMK23G2H-24.99825M



High Temperature Infrared/Convection

T _s MAX to T _L (Ramp-up Rate)	3°C/second Maximum
Preheat	
- Temperature Minimum (T _s MIN)	150°C
 Temperature Typical (T_s TYP) 	175°C
 Temperature Maximum (T_s MAX) 	200°C
- Time (t _s MIN)	60 - 180 Seconds
Ramp-up Rate (T⊾ to T _P)	3°C/second Maximum
Time Maintained Above:	
- Temperature (T∟)	217°C
- Time (t∟)	60 - 150 Seconds
Peak Temperature (T _P)	260°C Maximum for 10 Seconds Maximum
Target Peak Temperature (T _P Target)	250°C +0/-5°C
Time within 5°C of actual peak (t _P)	20 - 40 seconds
Ramp-down Rate	6°C/second Maximum
Time 25°C to Peak Temperature (t)	8 minutes Maximum
Moisture Sensitivity Level	Level 1



Recommended Solder Reflow Methods

EMK23G2H-24.99825M



Low Temperature Infrared/Convection 240°C

T _s MAX to T _L (Ramp-up Rate)	5°C/second Maximum
Preheat	
- Temperature Minimum (Ts MIN)	N/A
- Temperature Typical (T _s TYP)	150°C
- Temperature Maximum (T _s MAX)	N/A
- Time (t _s MIN)	60 - 120 Seconds
Ramp-up Rate (T _L to T _P)	5°C/second Maximum
Time Maintained Above:	
- Temperature (T∟)	150°C
- Time (t∟)	200 Seconds Maximum
Peak Temperature (T _P)	240°C Maximum
Target Peak Temperature (T _P Target)	240°C Maximum 1 Time / 230°C Maximum 2 Times
Time within 5°C of actual peak (t _p)	10 seconds Maximum 2 Times / 80 seconds Maximum 1 Time
Ramp-down Rate	5°C/second Maximum
Time 25°C to Peak Temperature (t)	N/A
Moisture Sensitivity Level	Level 1

Low Temperature Manual Soldering

185°C Maximum for 10 seconds Maximum, 2 times Maximum.

High Temperature Manual Soldering

260°C Maximum for 5 seconds Maximum, 2 times Maximum.