MODULAR CONNECTORS

CL 222 TM

MODULAR PLUG-JACK CONNECTORS

GENERAL

Developed by Western Electric Inc. in the U.S., the TM Series are telephone connectors manufactured by us under a patent license from the company.

Complying with the Federal Communications Commission (FCC) Title 47, Part 68, Subpart F Standard, the TM Series are easy to operate and resistant to harsh environmental conditions. They are available in a variety of models for prevention of EMI on plugs and jacks and for modem conversion, so they can be used for telephones, radio equipment, and computer-related applications.

FEATURES:

- (1) Easy to operate. Can be locked by a single operation.
- (2) The gold-plated contacts are highly resistant to adverse environmental conditions.
- (3) Require minimal space for installation, being designed for light weight and compact size.
- (4) A variety of jacks are available such as wire lead type, DIP, and EMI-protected to match the requirements of your equipment.
- (5) Plugs are available for round cables and shielded cables in addition to copper-foil flat multi-conductor telephone cables.
- (6) Special hand wiring tools for plug harnesses available.
- (7) Modular connectors are available for RS-232C modem conversion for communications between computers.
- (8) Eight-core plugs and jacks comply with ISO 8877 Standard (ISDN interface connector)

MAIN APPLICATIONS

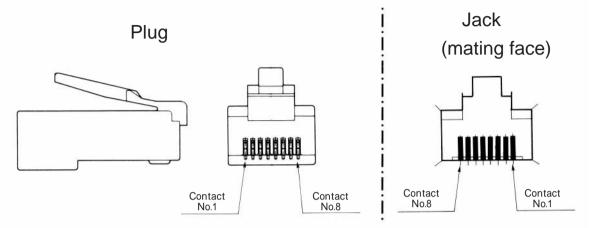
Single-line telephones, electronic key telephone systems, mobile telephones, radio equipment, intercoms, portable terminals, fax machines, computer terminals, and measuring instruments.

MODULAR CONNECTORS

CL 222 TM

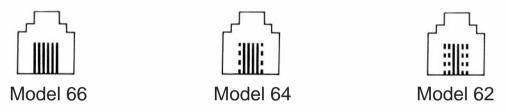
MODULAR CONNECTOR TERMINAL NUMBERS

Unless otherwise specified, see the figures below for the terminal numbers of the product.



OPENING SIZE AND NUMBER OF CONDUCTORS (6-CONDUCTOR)

See the figures below for the relationship between the opening size and the number of conductors of the jack connectors.



Models 64 and 62 are obtained by removing 1 pin and 2 pins, respectively, from both sides of model 66. For details, please contact us for drawings because only standard models are shown in the catalogs.

RECOMMENDED SOLDERING FOR MODULAR DIP CONNECTORS

Flow solder (automatic soldering machine)

ł

	Pre-heat:	90 - 130
	Pre-heat time:	60 seconds maximum
	Solder temperature:	240 - 260
	Soldering time:	10 seconds maximum
Hand	soldering	
	Soldering iron tip temperature:	350
	Soldering temperature:	5 seconds maximum
	Soldering iron output:	30 - 40W

Note: When soldering, use care not to apply excessive force to the connector terminals.

Recommended Solder composition: Paste, 96.5%Sn/3.0%Ag/0.5%Cu

MODULAR CONNECTORS

CL 222 TM

UL STANDARDS FOR MODULAR CONNECTORS

These connectors meet the UL1863 Standard (for communications circuit accessories) for modular connectors to prevent injuries, and achieve better electrical, mechanical, and flame-resistant properties. UL 1863 provides, for example, the following:

- (1) A rubber probe (6.9 ± 0.5 mm) inserted into the connector mating face shall be able to be pulled out with a force of 4.45 N or less.
- (2) Insulating materials shall be flame-resistant (UL94V-0).

Our modular connectors have recently obtained approval from UL as meeting the requirements of the UL1863.

UL File No. 134282


IDENTIFICATION OF CONNECTORS MEETING UL STANDARDS

To discriminate these modular connectors from non-compliant connectors, we add "X" to their part numbers.

TMIR - 623K64 - - \longrightarrow TMIRX - 623K64 - - \uparrow Authorized UL connector TM5RE3 - 64 \longrightarrow TM5RE3X - 64 \uparrow Authorized UL connector

UL COVERAGE (JACK WITH LEAD WIRES)

Only jack connectors with stripped terminal lead wires have been approved by UL. Other connectors and terminals have not been approved.



Authorized UL connectors

Jac	Modulos alua		
Jack with lead wires	Dip type jack	Modular plug	
TM1RX - 616B - * *	TM2REX	ТМЗРХ	
TM1RX - 616M - * *	TM2REAX	TM4PX	
TM1RX - 616P - * *	TM3RX	TM8PX	
TM1RX - 616W - * *	TM3RAX	TM10PX	
TM1RX - 623K - * *	TM3RA1X	TM11APX - 88P	
TM1RX - 623P - * *	TM3RA1X - 10 * *	TM11APAX - 88P	
TM1RX - 647A - * *	TM5RCX		
TM2RCX - * *	TM5RE3X		
TM2RGX - * *	TM5RFX		
TM2RDX - * *	TM5RF1X		
TM2RDAX - * *	TM5RJ2X		
TM7RX - * *	TM5RJ3X		
TMRAX - * *	TM5RQX - 14 * *		
TM11RX - *88 - **	TM5RQX - 20 * *		
	TM5RSAX - 24 * *		
	TM5RSBX - 24 * *		
	TM13RX		
	TM13RAX - 10 * *		
	TM11RX - 5C - 88		

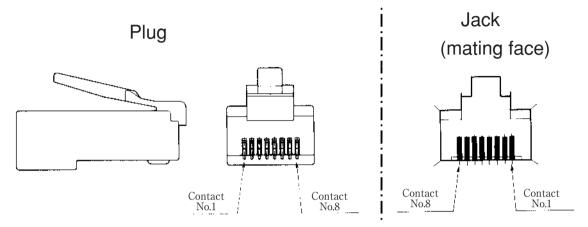
· For details, contact our sales representative

MODULAR CONNECTORS

CL 222 TM

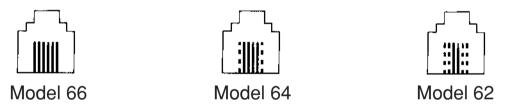
MODULAR CONNECTOR TERMINAL NUMBERS

Unless otherwise specified, see the figures below for the terminal numbers of the product.



OPENING SIZE AND NUMBER OF CONDUCTORS (6-CONDUCTOR)

See the figures below for the relationship between the opening size and the number of conductors of the jack connectors.



Models 64 and 62 are obtained by removing 1 pin and 2 pins, respectively, from both sides of model 66. For details, please contact us for drawings because only standard models are shown in the catalogs.

RECOMMENDED SOLDERING FOR MODULAR DIP CONNECTORS

• Flow solder (automatic soldering machine)

Pre-heat:	90 - 130 °C
Pre-heat time:	60 seconds maximum
Solder temperature:	240 - 260 °C
Soldering time:	10 seconds maximum
 Hand soldering 	
Soldering iron tip temperature:	350 °C
Soldering time:	5 seconds maximum

Soldering iron output: 30 - 40W

Note: When soldering, use care not to apply excessive force to the connector terminals.

• Recommended Solder composition: Paste, 96.5%Sn/3.0%Ag/0.5%Cu

MODULAR CONNECTORS

CL 222 TM

MODULAR PLUGS

Ordering information

ТМ	4 P	- 6	4 P
(1)	(2)	(3)	(4)

- (1) Indication for the Series
- (2) Jack type identification
 - 3, 8p ----- Plug for flat cables
 - 4, 10P ---- Plug for round cables
 - 11AP ----- EMI-protected plug
 - 11AP1 ----- EMI-protected slender plug
 - 11APA ----- EMI-protected L-shaped plug
 - 11APA1 --- EMI-protected T-shaped plug
 - 20P ----- Single-conductor cable plug
 - (0.4, 0.5, 0.65 mm)
 - 30P ------ Small-diameter cable plug (for AWG28)
- (3) Size of opening
 - 4 ---- For up to 4 single conductors
 - 6 ---- For up to 6 single conductors
 - 8 ---- For up to 8 single conductors
- (4) Number of conductors
 - 2P --- 2 conductors
 - 4P --- 4 conductors
 - 6P --- 6 conductors
 - 8P --- 8 conductors

MODULAR CONNECTORS

Product Specifications

Ratings	Current rating : 0.5A	Operating temperature range	Plug	-25	to + 60	(Note)
	Voltage rating : 125V AC		Jack	-25	to + 80	(Note)

Item		Specification		Conditions		
		2, 4, 6 pos.	8 pos.	Conditions		
1. Insulation	resistance	100 M ohms min.		100 V DC		
2. Withstandi (between adja	ing voltage cent contacts)	No flashover or insulation breakdown.		500 V AC / one minute		
3. Withstand		No flashover or insulation breakdown.		1500 V AC / one minute		
4. Contact re	sistance	200m ohms max.	230m ohms max.	100mA		
		No electrical discontinuity of 5µs min.		Frequency: 10 to 55 Hz, single amplitude of 0.75 mm, 1 octave/		
5. Vibration	Contact resistance	220m ohms max.	250m ohms max.	min. conduct, 2 hours in each 3 directions.		
C. Chaoli		No electrical discontinuity of 5µs min.		Acceleration of 490 m/s ² ,11 ms duration, sine half-wave waveform,		
6. Shock	Contact resistance	220m ohms max.	250m ohms max.	3 cycles in each of the 3 axes.		
7. Durability (mating/un-mating)	Contact resistance	220m ohms max.	250m ohms max.	200 cycles		
8. Temperature	Contact resistance	220m ohms max.	250m ohms max.	Temperature : -55 +5 to +35 +85 +5 to +35		
cycle	Insulation resistance	100 M ohms min.		Duration : 30 5 30 5 (Minutes) 5 cycles		
9. Humidity	Contact resistance	220m ohms max.	250m ohms max.			
	Insulation resistance (High humidity)	1 M ohms min.		500 hours at 40 and humidity of 90% to 95%.		
	Insulation resistance (Dry state)	10 M ohms min.				
10. Salt Spray Contact resistance		220m ohms max.	. 250m ohms max. 5% salt water for 48 hours			

Note 1 : Includes temperature rise caused by current flow.

Note 2 : The product information in this catalog is for reference only. Please request the Engineering Drawging for the most current and accurate design information.

MODULAR CONNECTORS

Material

Modular Jacks

Part	Material		Finish	Remarks
la culata r	DIP type	PBT		UL94V-0
Insulator	Wire lead type	ABS		
Contacts	Phosphor bronze		Contact area : 1.27 µ m gold plated Termination area : gold plated	
Metal shield	Copper alloy		Tin plated	
Metal fitting	Copper alloy		Tin plated	

Note : The product information in this catalog is for reference only. Please request the Engineering Drawging for the most current and accurate design information.

Modular Plugs

Part	Material	Finish	Remarks
Insulator	Polycarbonate		Color : clear
Contacts	Phosphor bronze	Contact area : 1.27 µ m gold plated	
Metal shield	Copper alloy	Tin plated	
Cover	Polycarbonate		

Note : The product information in this catalog is for reference only. Please request the Engineering Drawging for the most current and accurate design information.