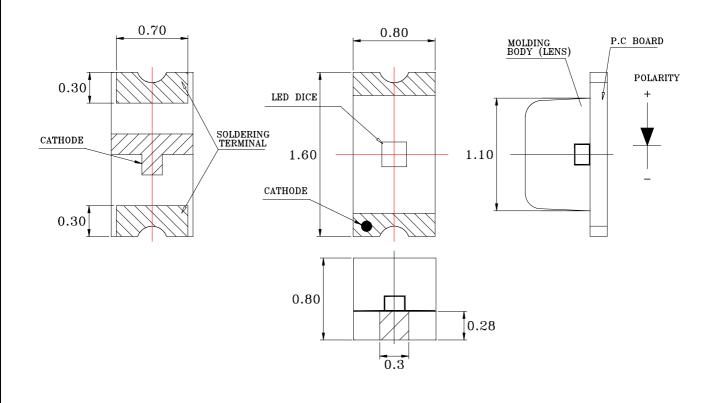
Property of Lite-On Only

#### Features

- \* Meet RoHS, Green Product.
- \* Ultra bright InGaN White Chip LED.
- \* Package in 8mm tape on 7" diameter reels.
- \* Compatible with automatic placement equipment.
- \* Compatible with infrared and vapor phase reflow solder process.
- \* EIA STD package.
- \* I.C. compatible.

#### Package Dimensions



Part No.	Lens	Emitted Color
LTW-C190DA5	Green	InGaN White

Notes:

- 1. All dimensions are in millimeters (inches).
- 2. Tolerance is  $\pm \ 0.10 \ mm$  (.004") unless otherwise noted.

### LITE-ON TECHNOLOGY CORPORATION

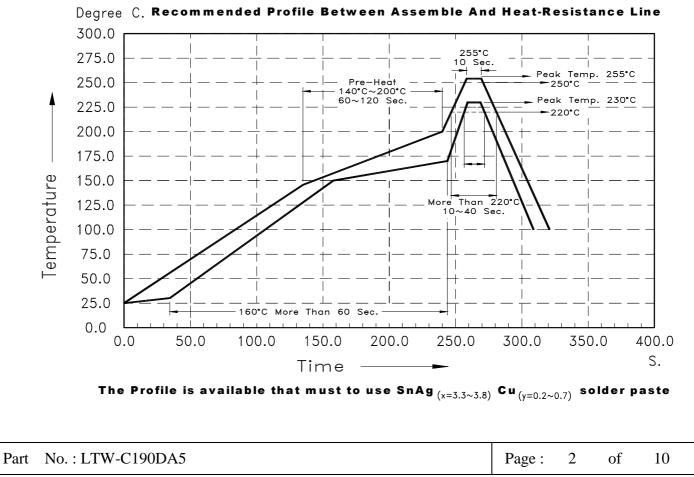
Property of Lite-On Only

Absolute	Maximum	Ratings	At	Ta=25℃
----------	---------	---------	----	--------

LITEON

Parameter	LTW-C190DA5	Unit		
Power Dissipation	72	mW		
Peak Forward Current (1/10 Duty Cycle, 0.1ms Pulse Width)	100	mA		
DC Forward Current	20	mA		
Reverse Voltage	5	V		
Operating Temperature Range	-30°C to + 85°C			
Storage Temperature Range	-55°C to + 105°C			
Soldering Temperature	260°C For 5 Seconds			

#### Suggest IR Reflow Condition :



#### BNS-OD-C131/A4

#### Property of Lite-On Only

Parameter	Symbol	Part No. LTW-	Min.	Тур.	Max.	Unit	Test Condition
Luminous Intensity	IV	C190DA5	45.0		180.0	mcd	IF = 5mA Note 1, 2, 5
Viewing Angle	2 <del>0</del> 1/2	C190DA5		130		deg	Fig.6
Chromoticity Coordinates	х	C190DA5		0.203			IF = 5mA
Chromaticity Coordinates	у	C190DA5		0.319			Note 3, 5 Fig.1
Forward Voltage	VF	C190DA5	2.55		3.15	V	IF = 5mA
Reverse Current	IR	C190DA5			10	μΑ	VR = 5V

Electrical Optical Characteristics At Ta=25°C

Note : 1. Luminous intensity is measured with a light sensor and filter combination that approximates the CIE eye-response curve.

- 2. Iv classification code is marked on each packing bag.
- 3. The chromaticity coordinates (x, y) is derived from the 1931 CIE chromaticity diagram.
- 4. Caution in ESD:

Static Electricity and surge damages the LED. It is recommend to use a wrist band or anti-electrostatic glove when handling the LED. All devices, equipment and machinery must be properly grounded.

5. Tester

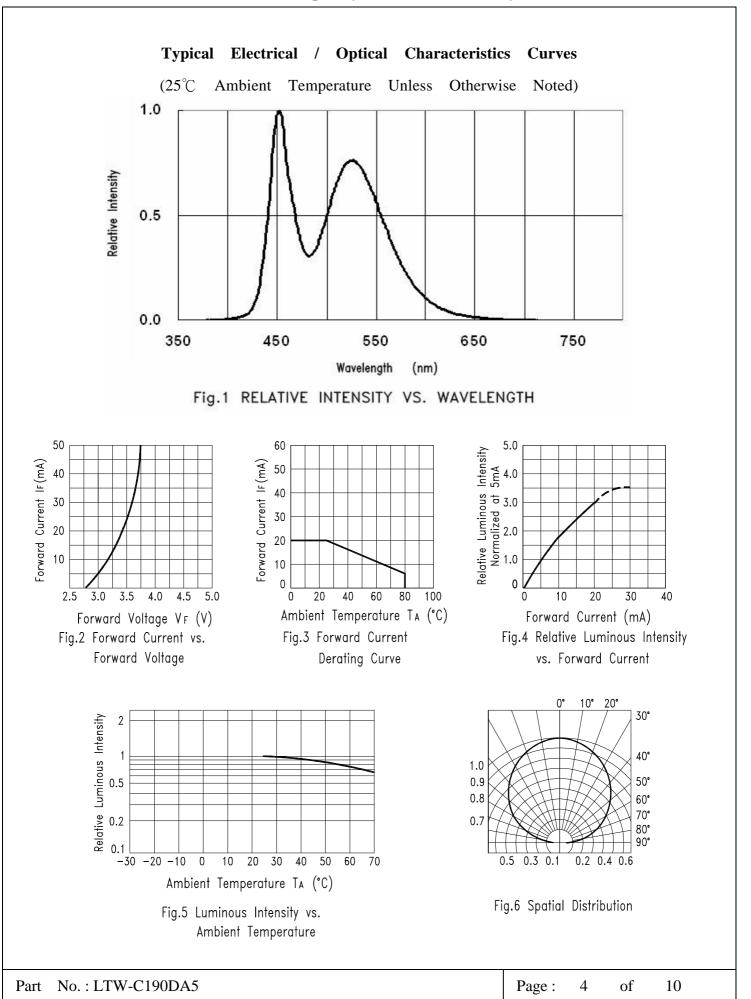
CAS140B is for the chromaticity coordinates (x, y) and Iv.

6. The chromaticity coordinates (x, y) guarantee should be added  $\pm 0.01$  tolerance.

Part No. : LTW-C190DA5	Page :	3	of	10	
------------------------	--------	---	----	----	--

### LITE-ON TECHNOLOGY CORPORATION

Property of Lite-On Only



LITEON

#### Property of Lite-On Only

#### **Bin Code List**

VF Spec. Table

vi spec. rusie					
VF Bin	Forward Voltage	e(V) at IF = 5mA			
	Min.	Max.			
А	2.55	2.75			
В	2.75	2.95			
С	2.95	3.15			

Tolerance on each Forward Voltage bin is +/-0.1 volt

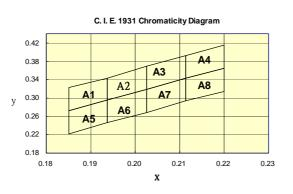
#### IV Spec. Table

IV Bin	Luminous Intensity	(mcd) at IF = $5mA$
	Min.	Max.
Р	45.0	71.0
Q	71.0	112.0
R	112.0	180.0

Tolerance on each Luminous Intensity bin is +/- 15%.

		Hue Spec. 7	Table		
Hue Bin Color bin limits at IF = 5mA					
Hue Bhi		CIE 1931C	hromaticity	coordinates	
A1	Х	0.1850	0.1850	0.1938	0.1938
	у	0.2720	0.3230	0.3438	0.2954
A2	Х	0.1938	0.1938	0.2025	0.2025
112	у	0.2954	0.3438	0.3690	0.3185
A3	Х	0.2025	0.2025	0.2113	0.2113
115	у	0.3185	0.3690	0.3920	0.3428
Α4	х	0.2113	0.2113	0.2200	0.2200
717	у	0.3428	0.3920	0.4150	0.3650
А5	х	0.1850	0.1850	0.1938	0.1938
AJ	у	0.2220	0.2720	0.2954	0.2470
A6	Х	0.1938	0.1938	0.2025	0.2025
AU	у	0.2470	0.2954	0.3185	0.2685
A7	Х	0.2025	0.2113	0.2113	0.2025
$\Delta I$	у	0.3185	0.3428	0.2935	0.2685
	Х	0.2113	0.2113	0.2200	0.2200
A8	У	0.2935	0.3428	0.3650	0.3150

Tolerance on each Hue (x, y) bin is +/-0.01.



Part No.: LTW-C190DA5

5 of Page :

BNS-OD-C131/A4

10

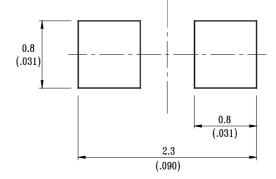
### LITEON LITE-ON TECHNOLOGY CORPORATION Property of Lite-On Only

#### Cleaning

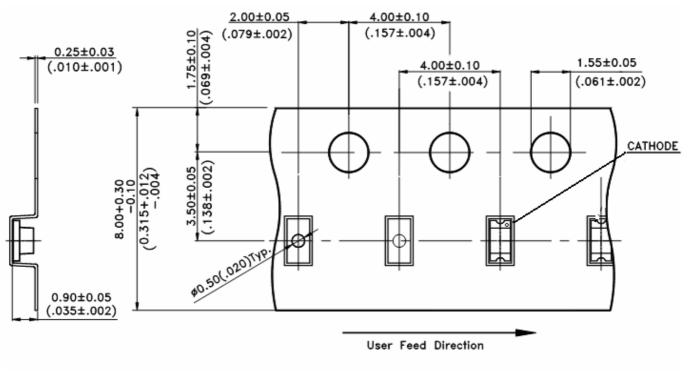
Do not use unspecified chemical liquid to clean LED they could harm the package.

If clean is necessary, immerse the LED in ethyl alcohol or in isopropyl alcohol at normal temperature for less one minute.

#### **Suggest Soldering Pad Dimensions**



#### Package Dimensions Of Tape And Reel

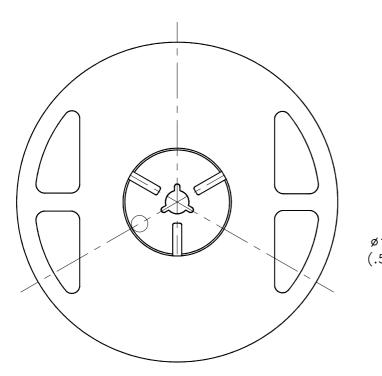


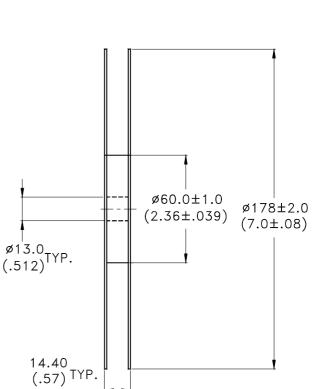
#### Notes:

1. All dimensions are in millimeters (inches).

## LITEON LITE-ON TECHNOLOGY CORPORATION Property of Lite-On Only

**Package Dimensions of Reel** 





#### Notes:

- 1. Empty component pockets sealed with top cover tape.
- 2. 7 inch reel-3000 pieces per reel.
- 3. Minimum packing quantity is 500 pieces for remainders.
- 4. The maximum number of consecutive missing lamps is two.
- 5. In accordance with ANSI/EIA 481-1-A-1994 specifications.

Part No. : LTW-C190DA5 Pag	ge: 7	7	of	10	
----------------------------	-------	---	----	----	--

Property of Lite-On Only

### CAUTIONS

#### 1. Application

The LEDs described here are intended to be used for ordinary electronic equipment (such as office equipment, communication equipment and household applications).Consult Liteon's Sales in advance for information on applications in which exceptional reliability is required, particularly when the failure or malfunction of the LEDs may directly jeopardize life or health (such as in aviation, transportation, traffic control equipment, medical and life support systems and safety devices).

#### 2. Storage

The storage ambient for the LEDs should not exceed 30°C temperature or 70% relative humidity. It is recommended that LEDs out of their original packaging are IR-reflowed within one week. For extended storage out of their original packaging, it is recommended that the LEDs be stored in a sealed container with appropriate desiccant, or in a desiccators with nitrogen ambient. LEDs stored out of their original packaging for more than a week should be baked at about 60 deg C for at least 24 hours before solder assembly.

#### 3. Cleaning

Use alcohol-based cleaning solvents such as isopropyl alcohol to clean the LED if necessary.

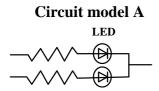
#### 4. Soldering

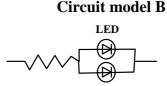
Recommended soldering conditions:

Reflow soldering		Wave Sc	oldering	Soldering iron		
Peak temperature	120 sec. Max. 260°C Max.	Pre-heat Pre-heat time Solder wave Soldering time	100°C Max. 60 sec. Max. 260°C Max. 10 sec. Max.	1	300°C Max. 3 sec. Max. (one time only)	

#### 5. Drive Method

An LED is a current-operated device. In order to ensure intensity uniformity on multiple LEDs connected in parallel in an application, it is recommended that a current limiting resistor be incorporated in the drive circuit, in series with each LED as shown in Circuit A below.





(A) Recommended circuit.

(B) The brightness of each LED might appear different due to the differences in the I-V characteristics of those LEDs.

#### 6. ESD (Electrostatic Discharge)

Static Electricity or power surge will damage the LED. Suggestions to prevent ESD damage:

- Use of a conductive wrist band or anti-electrostatic glove when handling these LEDs.
- All devices, equipment, and machinery must be properly grounded.
- Work tables, storage racks, etc. should be properly grounded.
- Use ion blower to neutralize the static charge which might have built up on surface of the LED's plastic lens as a result of friction between LEDs during storage and handling.

Part No. : LTW-C190DA5

### LITEON LITE-ON TECHNOLOGY CORPORATION Property of Lite-On Only

ESD-damaged LEDs will exhibit abnormal characteristics such as high reverse leakage current, low forward voltage, or " no lightup " at low currents.

To verify for ESD damage, check for "lightup" and Vf of the suspect LEDs at low currents.

The Vf of "good " LEDs should be >2.0V@0.1mA for InGaN product and >1.4V@0.1mA for AlInGaP product.

#### 7. Reliability Test

Classification	Test Item	Test Condition	Reference Standard
	Operation Life	Ta= Under Room Temperature As Per Data Sheet Maximum Rating *Test Time= 500HRS (-24HRS,+72HRS)*@20mA.	MIL-STD-750D:1026 MIL-STD-883D:1005 JIS C 7021:B-1
Endurance Test	High Temperature High Humidity Storage	IR-Reflow In-Board, 2 Times Ta= $65\pm5^{\circ}$ C,RH= 90 $\sim$ 95% *Test Time= 240HRS $\pm$ 2HRS	MIL-STD-202F:103B JIS C 7021:B-11
	High Temperature Storage	Ta= 105±5°C *Test Time= 500HRS (-24HRS,+72HRS)	MIL-STD-883D:1008 JIS C 7021:B-10
	Low Temperature Storage	Ta= -55±5°C *Test Time=500HRS (-24HRS,+72H RS)	JIS C 7021:B-12
	Temperature Cycling	$105^{\circ}$ C ~ $25^{\circ}$ C ~ $-55^{\circ}$ C ~ $25^{\circ}$ C 30mins 5mins 30mins 5mins 10 Cycles	MIL-STD-202F:107D MIL-STD-750D:1051 MIL-STD-883D:1010 JIS C 7021:A-4
	Thermal Shock	IR-Reflow In-Board, 2 Times $85 \pm 5^{\circ}$ C ~ -40^{\circ}C $\pm 5^{\circ}$ C 10mins 10mins 10 Cycles	MIL-STD-202F:107D MIL-STD-750D:1051 MIL-STD-883D:1011
Environmental	Solder Resistance	T.sol= $260 \pm 5^{\circ}$ C Dwell Time= $10 \pm 1$ secs	MIL-STD-202F:210A MIL-STD-750D:2031 JIS C 7021:A-1
Environmental Test	IR-Reflow	Ramp-up rate(217°C to Peak) +3°C/ second max Temp. maintain at 175( $\pm$ 25)°C 180 seconds max Temp. maintain above 217°C 60-150 seconds Peak temperature range 260°C+0/-5°C Time within 5°C of actual Peak Temperature (tp) 20-40 seconds Ramp-down rate +6°C/second max	MIL-STD-750D:2031.2 J-STD-020C
	Solderability	T.sol= $235 \pm 5^{\circ}$ C Immersion time 2±0.5 sec Immersion rate 25±2.5 mm/sec Coverage $\geq$ 95% of the dipped surface	MIL-STD-202F:208D MIL-STD-750D:2026 MIL-STD-883D:2003 IEC 68 Part 2-20 JIS C 7021:A-2

#### 8. Others

The appearance and specifications of the product may be modified for improvement without prior notice.

BNS-OD-C131/A4

### Property of Lite-On Only

#### 9. Suggested Checking List

#### Training and Certification

- 1. Everyone working in a static-safe area is ESD-certified?
- 2. Training records kept and re-certification dates monitored?

Static-Safe Workstation & Work Areas

- 1. Static-safe workstation or work-areas have ESD signs?
- 2. All surfaces and objects at all static-safe workstation and within 1 ft measure less than 100V?
- 3. All ionizer activated, positioned towards the units?
- 4. Each work surface mats grounding is good?

#### Personnel Grounding

- 1. Every person (including visitors) handling ESD sensitive (ESDS) items wears wrist strap, heel strap or conductive shoes with conductive flooring?
- 2. If conductive footwear used, conductive flooring also present where operator stand or walk?
- 3. Garments, hairs or anything closer than 1 ft to ESD items measure less than 100V\*?
- 4. Every wrist strap or heel strap/conductive shoes checked daily and result recorded for all DLs?
- 5. All wrist strap or heel strap checkers calibration up to date? Note: \*50V for Blue LED.

#### Device Handling

- 1. Every ESDS items identified by EIA-471 labels on item or packaging?
- 2. All ESDS items completely inside properly closed static-shielding containers when not at static-safe workstation?
- 3. No static charge generators (e.g. plastics) inside shielding containers with ESDS items?
- 4. All flexible conductive and dissipative package materials inspected before reuse or recycles?

#### Others

- 1. Audit result reported to entity ESD control coordinator?
- 2. Corrective action from previous audits completed?
- 3. Are audit records complete and on file?

Part No.: LTW-C190DA5	Page :	10	of	10	
-----------------------	--------	----	----	----	--