ocker

Features/Benefits

- 15 AMPS @ 125 V AC
- Illuminated actuator
- Various actuator styles

Typical Applications

- Power outlet strips
- Appliances
- Handling and packaging machines
- RoHS compliant





Specifications

ELECTRICAL LIFE: 10,000 make-and-break cycles at full load.

LAMP LIFE: 20,000 hours typ.

INSULATION RESISTANCE: $10^9 \Omega$ min.

DIELECTRIC STRENGTH: 1,000 Vrms min. @ sea level.

Materials

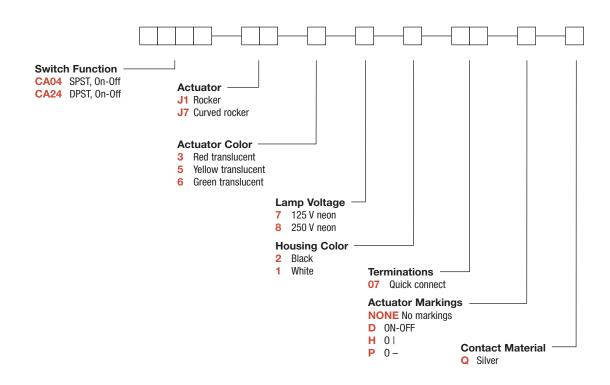
HOUSING: 6/6 nylon (UL 94V-2), black. ACTUATOR: Polycarbonate (UL 94V-2), red. CONTACTS: Coin silver, silver plated.

OPERATING TEMPERATURE: -30°C to +85°C

NOTE: Specifications and materials listed above are for switches with standard options. For information on specific and custom switches, consult Customer Service Center.

Build-A-Switch

To order, simply select desired option from each category and place in the appropriate box. Available options are shown and described on pages G-110 through G-112. For additional options not shown in catalog, consult Customer Service Center.





Dimensions are shown: Inches (mm) Specifications and dimensions subject to change

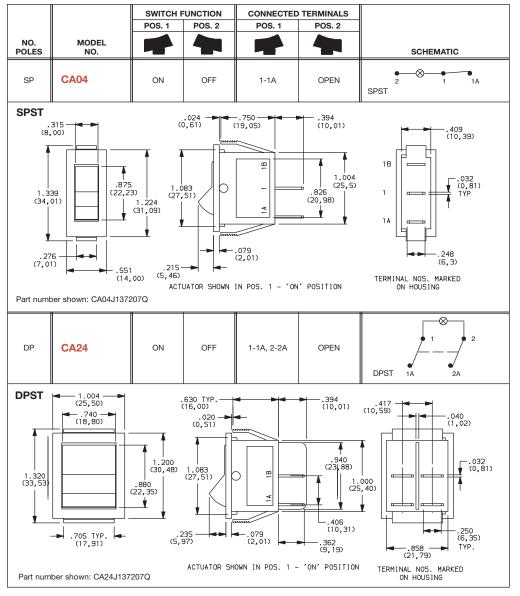




Rocker

CA Series Illuminated Power Rocker Switches

SWITCH FUNCTION

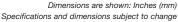


See CONTACT MATERIAL section, page G-112, for complete contact ratings and agency approvals. Contacts make on side opposite actuator thrown.

All models ** With all options.





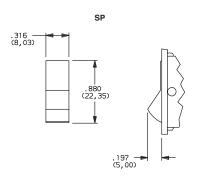


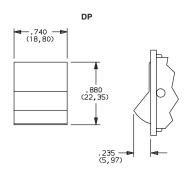


CA Series Illuminated Power Rocker Switches

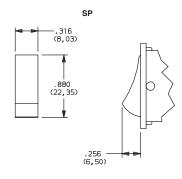
ACTUATOR

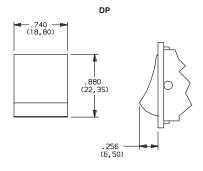
ROCKER





J7 CURVED ROCKER





ACTUATOR COLOR -----

7	125 V NEON

OPTION CODE	ACTUATOR COLOR	
3	RED TRANSLUCENT	
5	YELLOW	
6	GREEN	

NOTE: Special colors available, consult Customer Service Center. 8 250 V NEON

NEON LAMP VOLTAGE

HOUSING COLOR

OPTION CODE	HOUSING COLOR	
2	BLACK	
1	WHITE	

NOTE: Housing frame finish: matte. Special colors available, consult Customer Service Center.

G-111

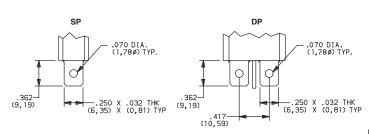


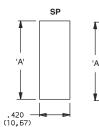
CA Series

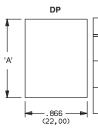
Illuminated Power Rocker Switches



07 QUICK CONNECT







PANEL THICKNESS	DIM 'A'
.059078	1.102
(1,50) (2,00)	(28,00)
.078118	1.110
(2,00) (3,00)	(28,20)
.118177	1.126
(3,00) (4,50)	(28,60)
	•

ACTUATOR MARKINGS

NONE NO MARKING







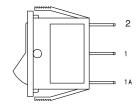
PANEL MOUNTING











Marking color white, standard for all actuator colors except yellow. Marking color black, standard for yellow actuators. Consult Customer Service Center for other available markings and colors.

NOTE: Orientation of actuator markings and terminals

CONTACT MATERIAL

OPTION CODE	CONTACT AND TERMINAL MATERIAL	RATINGS	
Q	SILVER ¹	POWER	15 AMPS @ 125 V AC; 10 AMPS @ 250 V AC; 1/4 HP @ 125 V AC or 250 V AC (UL/CSA).

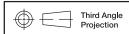
^{*} Note: See Technical Data section of this catalog for RoHS compliant and compatible definitions and specifications.

All models with all options.









¹ CONTACTS: Coin silver, silver plated. TERMINALS: Copper, silver plated.