C Series Power Rocker Switches



Features/Benefits

- Positive detent
- Attractive design
- Snap-in mounting

Typical Applications

- Floor care products
- Power outlet strips
- Small appliances
- RoHS compliant



Specifications

ELECTRICAL LIFE: 10,000 make-and-break cycles at full load.

INSULATION RESISTANCE: $10^9 \ \Omega$ min.

DIELECTRIC STRENGTH: 2,500 Vrms min. @ sea level.

NOTE: Specifications and materials listed above are for switches with standard options For information on specific and custom switches, consult Customer Service center.

Materials

HOUSING & ACTUATOR: 6/6 nylon (UL 94V-2), black (standard).

MOVABLE CONTACTS: Copper, silver plated.

STATIONARY CONTACT & TERMINALS:

C121, C122 models with 'QA' rating: Copper, silver plated.

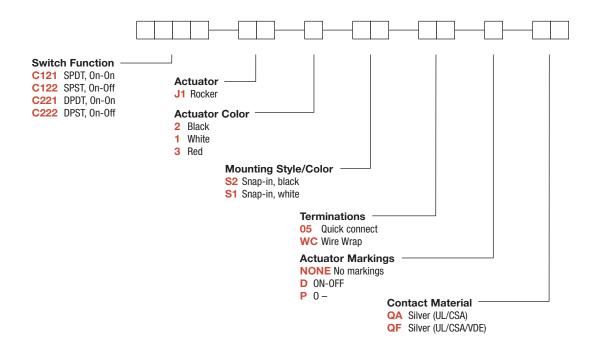
C221, C222 models with 'QA' rating: Copper.
All models with 'QF' rating: Copper, silver plated.

CONTACT SPRING: Music wire or stainless steel.

OPERATING TEMPERATURE: -30°C to +65°C

Build-A-Switch

To order, simply select desired option from each category and place in the appropriate box. Available options are shown and described on pages G-103 and G-104. For additional options not shown in catalog, consult Customer Service Center.

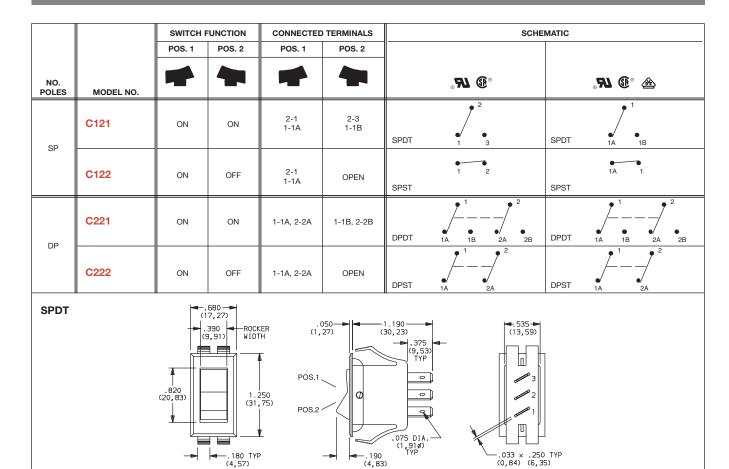






C Series **Power Rocker Switches**

SWITCH FUNCTION

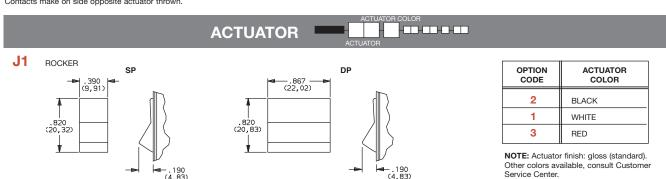


All models with all options.

Part number shown: C121J12S205QF

Only models with 'QF' rating meet international dimensional and electrical requirements 📤

Contacts make on side opposite actuator thrown.



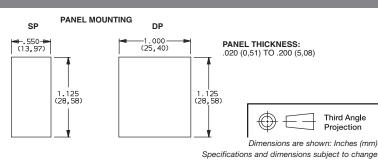
MOUNTING STYLE/COLOR

G-103

S1, S2 SNAP-IN

OPTION CODE	HOUSING COLOR	
S2	BLACK	
S1	WHITE	

NOTE: Frame finish on housing: gloss (standard). Other colors available, consult Customer Service Center.



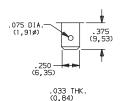
TERM. NOS. FOR REFERENCE ONLY



Rocker

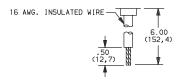
TERMINATIONS

05 QUICK CONNECT



WC

WIRE WRAP



Available with 'QA' contact material only, ($_{\odot}$ $\mbox{\ }^{\odot}$ only) SP models only. Black wire standard, other colors and

lengths available, consult Customer Service Center. UL style 1015.

ACTUATOR MARKINGS

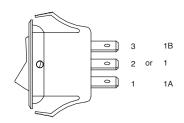
NONE NO MARKING











NOTE: Orientation of actuator markings and terminals.

Shown in Pos. 1

'D, H, K & P' marking options: marking color white, standard for all actuator colors except white. Black, standard for white actuators. Consult Customer Service Center for other available markings and colors.

CONTACT MATERIAL

OPTION CODE	CONTACT AND TERMINAL MATERIAL	RATINGS	
QA	SILVER 1,2	POWER	15 AMPS @ 125 V AC; 10 AMPS @ 250 V AC (UL/CSA).
QF			15 AMPS @ 125 V AC; 10 AMPS @ 250 V AC (UL/CSA/VDE).

^{*} Note: See Technical Data section of this catalog for RoHS compliant and compatible definitions and specifications.

¹ STATIONARY CONTACT & TERMINALS: All models with 'QA' rating: Copper, silver plated. All models with 'QF' rating: Copper, silver top lay.

 $^{2}\ \mbox{MOVABLE}$ CONTACTS: Copper, silver plated.

All models All ®

Only models with 'QF' rating meet international dimensional and electrical requirements 🔊 🐿 🍪

NOTE: 'QF' rating available with '05' terminations only.

