EVERLIGHT ELECTRONICS CO.,LTD.

Technical Data Sheet

Chip LED with Right Angle Lens

27-21/BHC-AP1Q2/3C

Release Date:2008-09-20 00:16:12.0

Features

- Package in 8mm tape on 7" diameter reel.
- Compatible with automatic placement equipment.
- Compatible with infrared and vapor phase reflow solder process.
- Mono-color type.
- Pb-free.
- The product itself will remain within RoHS compliant version

Descriptions

- The 27-21 SMD LED is much smaller than lead frame type components, thus enable smaller board size, higher packing density, reduced storage space and finally smaller equipment to be obtained.
- Besides, lightweight makes them ideal for miniature applications. etc.

Applications

- Backlighting in dashboard and switch.
- Telecommunication: indicator and backlighting in telephone and fax.
- Flat backlight for LCD, switch and symbol.
- General use.

Revision

: 1

Device Selection Guide

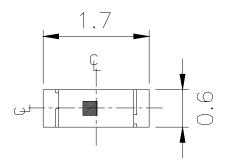
Part No.	Chip Material	Emitted Color	Resin Color
27-21/BHC-AP1Q2/3C	InGaN	Blue	Water Clear

Everlight Electronics Co., Ltd. http://www.everlight.com Rev 1 Page: 1 of 10

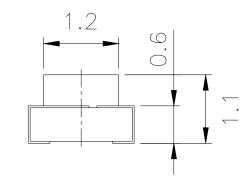
Device No:SZDSE-271-B17 Prepared date: 15-Apr-2008 Prepared by: Xiao XiaoLi

LifecyclePhase:正式發行 Expired Period: Forever

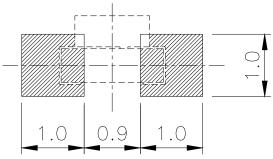
Package Outline Dimensions

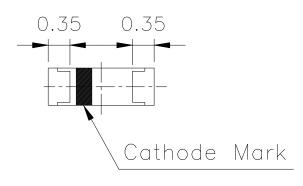












Note: The tolerances unless mentioned is ± 0.1 mm, Unit = mm

Everlight Electronics Co., Ltd.

Device No:SZDSE-271-B17

Revision: 1

LifecyclePhase:正式發行

http://www.everlight.com

Prepared date: 15-Apr-2008

Rev 1 Page: 2 of 10

Prepared by: Xiao XiaoLi Release Date:2008-09-20 00:16:12.0



Absolute Maximum Ratings (Ta=25

Parameter	Symbol	Rating	Unit
Reverse Voltage	V_R	5	V
Forward Current	I F	25	mA
Peak Forward Current (Duty 1/10 @1KHz)	IFP	100	mA
Power Dissipation	Pd	95	mW
Electrostatic Discharge(HBM)	ESD	150	V
Operating Temperature	Topr	-40 ~ +85	
Storage Temperature	Tstg	-40 ~ +90	
Soldering Temperature	Tsol	Reflow Soldering: 260 Hand Soldering: 350	

Electro-Optical Characteristics (Ta=25)

		,				
Parameter	Symbol	Min.	Тур.	Max.	Unit	Condition
Luminous Intensity	Iv	45.0	A	112.0	mcd	
Viewing Angle	2 1/2	14	130		deg	
Peak Wavelength	p	17	468		nm	1 20 4
Dominant Wavelength	d	464.5		476.5	nm	I _F =20mA
Spectrum Radiation Bandwidth			25		nm	
Forward Voltage	V_{F}	2.7	3.3	3.7	V	
Reverse Current	I_R			50	μA	V _R =5V

Notes:

: 1 LifecyclePhase:正式發行

Revision

- 1.Tolerance of Luminous Intensity ±11%
- 2.Tolerance of Dominant Wavelength ±1nm

Everlight Electronics Co., Ltd.

Device No:SZDSE-271-B17

Prepared date: 15-Apr-2008

http://www.everlight.com

Rev 1 Page: 3 of 10

Prepared by: Xiao XiaoLi Release Date:2008-09-20 00:16:12.0



Bin Range Of Dom. Wavelength

Group	Bin	Min	Max	Unit	Condition
	A9	464.5	467.5	- nm	m $I_F=20$ mA
A	A10	467.5	470.5		
	A11	470.5	473.5		
	A12	473.5	476.5		

Bin Range Of Luminous Intensity

Bin	Min	Max	Unit	Condition
P1	45.0	57.0		
P2	57.0	72.0		
Q1	72.	90.0	mcd	$I_F=20$ mA
Q2	90.0	112.0	TIP	

Notes:

1. Tolerance of Luminous Intensity ±11%

2. Tolerance of Dominant Wavelength ±1nm

Everlight Electronics Co., Ltd.

Device No:SZDSE-271-B17

Revision: 1

LifecyclePhase:正式發行

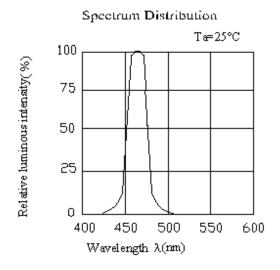
http://www.everlight.com

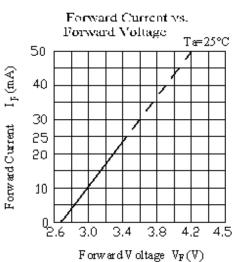
Prepared date: 15-Apr-2008

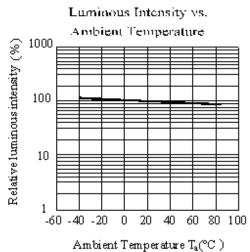
Rev 1 Page: 4 of 10


Prepared by: Xiao XiaoLi
Release Date:2008-09-20 00:16:12.0

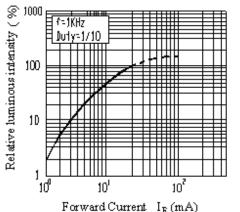
Typical Electro-Optical Characteristics Curves



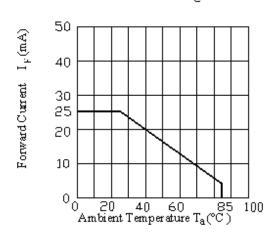




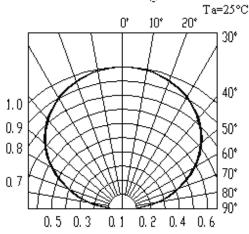












Everlight Electronics Co., Ltd.

Device No:SZDSE-271-B17

Revision: 1

2000 Large 120

LifecyclePhase:正式發行

http://www.everlight.com

Prepared date: 15-Apr-2008

Rev 1 Page: 5 of 10

Prepared by: Xiao XiaoLi

Release Date:2008-09-20 00:16:12.0

Label explanation

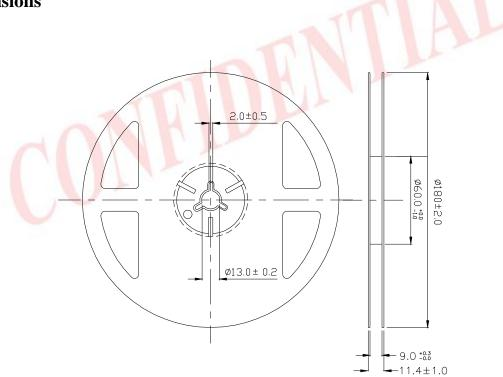
CAT: Luminous Intensity Rank

HUE: Dom. Wavelength Rank

REF: Forward Voltage Rank



Reel Dimensions



Note: The tolerances unless mentioned is ± 0.1 mm, Unit = mm

Everlight Electronics Co., Ltd.

Device No:SZDSE-271-B17

Revision : 1

LifecyclePhase:正式發行

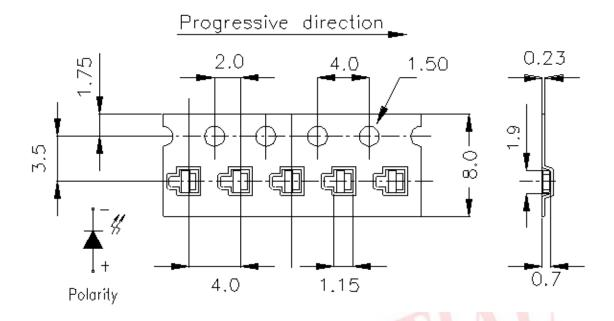
http://www.everlight.com

Prepared date: 15-Apr-2008

Rev 1 Page: 6 of 10

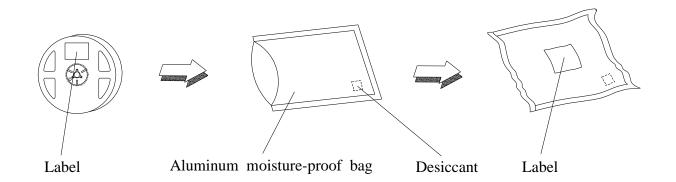
Prepared by: Xiao XiaoLi Release Date:2008-09-20 00:16:12.0

Carrier Tape Dimensions: Loaded quantity 3000 PCS per reel



Note: The tolerances unless mentioned is ± 0.1 mm, Unit = mm

Moisture Resistant Packaging



Everlight Electronics Co., Ltd.

Device No:SZDSE-271-B17

Revision: 1

LifecyclePhase:正式發行

Device No.SZDSE-271-B1

http://www.everlight.com

Prepared date: 15-Apr-2008

Rev 1 Page: 7 of 10

Prepared by: Xiao XiaoLi Release Date:2008-09-20 00:16:12.0



Reliability Test Items And Conditions

The reliability of products shall be satisfied with items listed below.

Confidence level: 90%

LTPD: 10%

No.	Items	Test Condition	Test Hours/Cycles	Sample Size	Ac/Re
1	Reflow Soldering	Temp.: 260 ±5 Min. 5sec.	6 Min.	22 PCS.	0/1
2	Temperature Cycle	H: +100 15min 5 min L: -40 15min	300 Cycles	22 PCS.	0/1
3	Thermal Shock	H: +100 5min 10 sec L: -10 5min	300 Cycles	22 PCS.	0/1
4	High Temperature Storage	Temp.: 100	1000 Hrs.	22 PCS.	0/1
5	Low Temperature Storage	Temp. : -40	1000 Hrs.	22 PCS.	0/1
6	DC Operating Life	$I_F = 20 \text{ mA}$	1000 Hrs.	22 PCS.	0/1
7	High Temperature / High Humidity	85 / 85% RH	1000 Hrs.	22 PCS.	0/1

Everlight Electronics Co., Ltd.

Device No:SZDSE-271-B17

Revision: 1

LifecyclePhase:正式發行

http://www.everlight.com

Prepared date: 15-Apr-2008

Rev 1 Page: 8 of 10

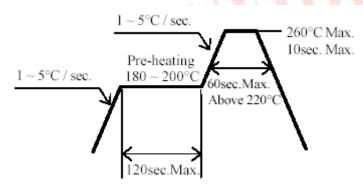
Prepared by: Xiao XiaoLi Release Date:2008-09-20 00:16:12.0

Precautions For Use

- 1. Over-current-proof Customer must apply resistors for protection, otherwise slight voltage shift will cause big current change (Burn out will happen).
- 2. Storage
 - 2.1 Do not open moisture proof bag before the products are ready to use.
- 2.2 Before opening the package, the LEDs should be kept at 30 or less and 90%RH or less.
- 2.3 After opening the package: The LED's floor life is 1 year under 30 or less and 60% RH or less. If unused LEDs remain, it should be stored in moisture proof packages.
- 2.4 If the moisture absorbent material (silica gel) has faded away or the LEDs have exceeded the storage time, baking treatment should be performed using the following conditions.

Baking treatment: 60±5 for 24 hours.

- 3. Soldering Condition
- 3.1 Pb-free solder temperature profile



- 3.2 Reflow soldering should not be done more than two times.
- 3.3 When soldering, do not put stress on the LEDs during heating.
- 3.4 After soldering, do not warp the circuit board.

Everlight Electronics Co., Ltd.

Device No:SZDSE-271-B17

Revision : 1

LifecyclePhase:正式發行

http://www.everlight.com

Prepared date: 15-Apr-2008

Page: 9 of 10 Rev 1

Prepared by: Xiao XiaoLi Release Date:2008-09-20 00:16:12.0

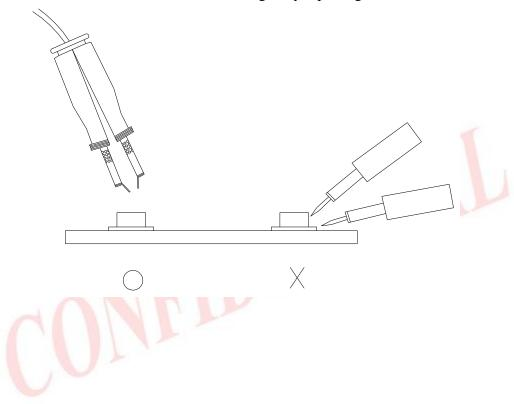


4. Soldering Iron

Each terminal is to go to the tip of soldering iron temperature less than 350 for 3 seconds within once in less than the soldering iron capacity 25W. Leave two seconds and more intervals, and do soldering of each terminal. Be careful because the damage of the product is often started at the time of the hand solder.

5.Repairing

Repair should not be done after the LEDs have been soldered. When repairing is unavoidable, a double-head soldering iron should be used (as below figure). It should be confirmed beforehand whether the characteristics of the LEDs will or will not be damaged by repairing.



EVERLIGHT ELECTRONICS CO., LTD.

Office: No 25, Lane 76, Sec 3, Chung Yang Rd, Tucheng, Taipei 236, Taiwan, R.O.C Tel: 886-2-2267-2000, 2267-9936

Fax: 886-2267-6244, 2267-6189, 2267-6306

http://www.everlight.com

Everlight Electronics Co., Ltd.

Device No:SZDSE-271-B17

Revision: 1

LifecyclePhase:正式發行

7

http://www.everlight.com

Prepared date: 15-Apr-2008

Rev 1 Page: 10 of 10

Prepared by: Xiao XiaoLi Release Date:2008-09-20 00:16:12.0