# MAATSS0019



# Digital Attenuator, 4-Bit, Single Control, 15 dB 0.5 - 4.0 GHz

Rev. V3

#### **Features**

- Single Control CMOS Logic for Each Bit
- Attenuation: 1 dB Steps to 15 dB
- Low DC Power Consumption: 50 µW
- Lead-Free TSSOP-16 Package
- 100% Matte Tin Plating over Copper
- Halogen-Free "Green" Mold Compound
- RoHS\* Compliant and 260°C Reflow Compatible

### Description

The M/A-COM MAATSS0019 is a 4 Bit, 1 dB step GaAs MMIC digital attenuator in a lead-free TSSOP-16 surface mount plastic package. MAATSS0019 is ideally suited for use where high accuracy, very low power consumption and low intermodulation products are required. applications include radio, cellular, wireless LANs, GPS equipment and other gain / level control circuits.

The MAATSS0019 is fabricated using a mature 1 micron GaAs MESFET process. The process features full chip passivation for increased performance and reliability.

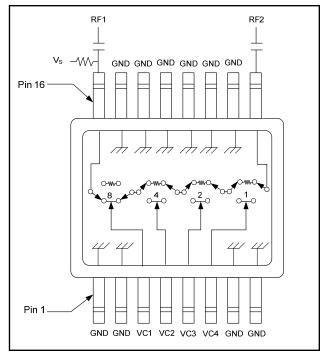
# Ordering Information 1,2

Part Number	Package
MAATSS0019	Bulk Packaging
MAATSS0019TR	1000 piece reel
MAATSS0019SMB	Sample Board

- 1. Reference Application Note M513 for reel size information.
- 2. All sample boards include 5 loose parts.

Commitment to produce in volume is not guaranteed.

#### Functional Schematic 3,4



- 3. Required external blocking caps shown.
- VS can be applied at RF1 or RF2 using a 10K Ω or greater pull-up resistor.

# **Pin Configuration**

Pin No.	Function	Pin No.	Function	
1	Ground	9	RF Port 2	
2	Ground	10	Ground	
3	VC1	11	Ground	
4	VC2	12	Ground	
5	VC3	13	Ground	
6	VC4	14	Ground	
7	Ground	15 Groun		
8	Ground	16	RF Port 1	

<sup>\*</sup> Restrictions on Hazardous Substances, European Union Directive 2002/95/EC.

# MAATSS0019



# Digital Attenuator, 4-Bit, Single Control, 15 dB 0.5 - 4.0 GHz

Rev. V3

Electrical Specifications:  $T_A = 25^{\circ}C$ 

Parameter	Test Conditions	Units	Min.	Тур.	Max.
Reference Insertion Loss	0.5 - 1.0 GHz 1.0 - 2.0 GHz 2.0 - 3.0 GHz 3.0 - 4.0 GHz	dB dB dB dB	_ _ _	1.3 1.6 1.8 2.5	1.6 — —
Attenuation Accuracy	0.5 - 1.0 GHz 1.0 - 2.0 GHz 2.0 - 4.0 GHz	± (0.4 dB +	5% of Atten.	atten. setting in setting in dB	) dB Typical
VSWR	0.5 - 2.0 GHz 2.0 - 4.0 GHz	Ratio Ratio	_	1.3:1 1.3:1	_
Trise, Tfall	_	μS	_	2.5	_
Ton, Toff	_	μS	_	1.0	_
Input P1dB	> 0.5 GHz	dBm	_	24	_
IP <sub>2</sub>	Measured Relative to Input Power, Two Tone input up to 5 dBm, 5 MHz Spacing > 0.5 GHz	dBm	_	80	_
IP <sub>3</sub>	Measured Relative to Input Power, Two Tone input up to 5 dBm, 5 MHz Spacing > 0.5 GHz	dBm	_	47	_

# **Absolute Maximum Ratings** 5,6

Parameter	Absolute Maximum	
Input Power 50 MHz 500 - 4000 MHz	+27 dBm +34 dBm	
Control Voltage	+8 V, -1.0 V	
Operating Temperature	-40°C to +85°C	
Storage Temperature	-65°C to +150°C	

<sup>5.</sup> Exceeding any one or combination of these limits may cause permanent damage to this device.

## **Handling Procedures**

Please observe the following precautions to avoid damage:

# **Static Sensitivity**

Gallium Arsenide Integrated Circuits are sensitive to electrostatic discharge (ESD) and can be damaged by static electricity. Proper ESD control techniques should be used when handling these devices.

### Truth Table 7,8

VC1	VC2	VC3	VC4	Attenuation (dB)
1	1	1	1	Reference IL
1	1	1	0	1
1	1	0	1	2
1	0	1	1	4
0	1	1	1	8
0	0	0	0	15

<sup>7.</sup>  $0 = 0 \pm 0.2 \text{ V}$ , 1 = +5 V @ 50  $\mu\text{A}$  max. current total.

M/A-COM does not recommend sustained operation near these survivability limits.

<sup>8.</sup> VS = +5 V.

<sup>•</sup> India Tel: +91.80.43537383 • China Tel: +86.21.2407.1588

Visit www.macomtech.com for additional data sheets and product information.

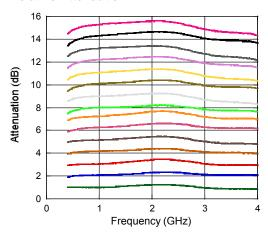


Digital Attenuator, 4-Bit, Single Control, 15 dB 0.5 - 4.0 GHz

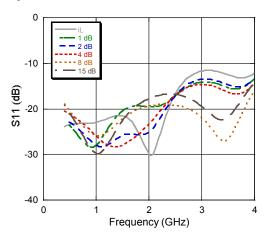
Rev. V3

## **Typical Performance Curves**

#### Relative Attenuation

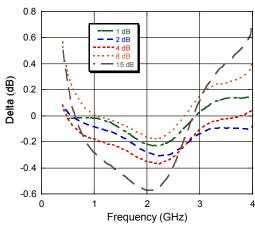


#### Input Return Loss

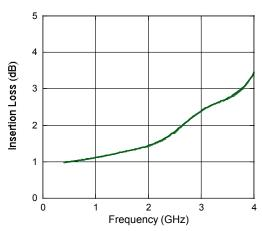


#### Attenuation Accuracy

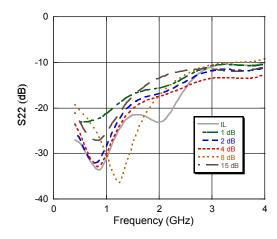
3



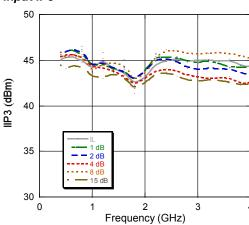
#### **Insertion Loss**



#### **Output Return Loss**



#### Input IP3



ADVANCED: Data Sheets contain information regarding a product M/A-COM Technology Solutions is considering for development. Performance is based on target specifications, simulated results, and/or prototype measurements. Commitment to develop is not guaranteed.

PRELIMINARY: Data Sheets contain information regarding a product M/A-COM Technology Solutions has under development. Performance is based on engineering tests. Specifications are typical. Mechanical outline has been fixed. Engineering samples and/or test data may be available. Commitment to produce in volume is not guaranteed.

- North America Tel: 800.366.2266 Europe Tel: +353.21.244.6400
- India Tel: +91.80.43537383
- China Tel: +86.21.2407.1588

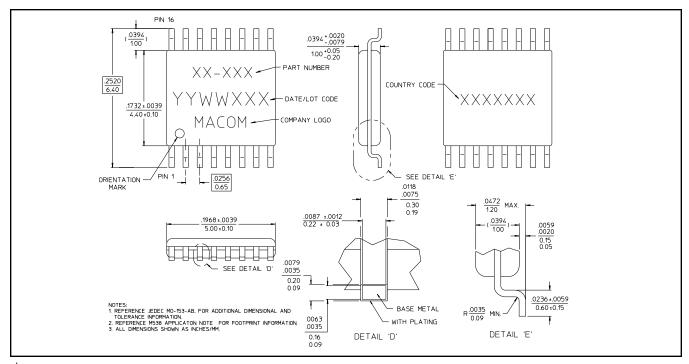
# MAATSS0019



Digital Attenuator, 4-Bit, Single Control, 15 dB 0.5 - 4.0 GHz

Rev. V3

### Lead Free TSSOP-16<sup>†</sup>



<sup>†</sup> Reference Application Note M538 for lead-free solder reflow recommendations. Meets JEDEC moisture sensitivity level 1 requirements.

<sup>•</sup> India Tel: +91.80.43537383 Visit www.macomtech.com for additional data sheets and product information.