
Bussmann®

125A

Non-Fusible Disconnect Switches

For a complete assembly, please select one of each:

- 1 switch
- 1 handle
- 1 shaft



CDNF160D



BDH60



BDH61



BDS_



BDST__







BDH60

125 Amp Base & DIN rail mounted switches¹, 600V

					,	-			
UL .	IEC	Maximum horsepower rating							
general purpose	AC21 amp			Three phase	e		Terminal lugs Catalog		
amp rating	rating	200V	208V	240V	480V	600V	Wire size	Wire type	Turnber
2 pole									
125	160	_	—	—	_	—	#8 — 1/0	Cu	CDNF160-2
3 pole 125	160	30	30	30	60	75	#8 – 1/0	Cu	CDNF160

BDS210

125 Amp Door mounted switch⁽⁾, 600V, 3 pole

UL	IEC		Maximum horsepower rating				1			
general purpose	AC21 amp			Three phase	Э		Termin	al lugs	Catalog number	
amp rating	rating	200V	208V	240V	480V	600V	Wire size	Wire type	number	
125	160	30	30	30	60	75	#8 – 1/0	Cu	CDNF160D	

Pistol handles — for use with \Box .24 x .24" (\Box 6 x 6 mm)

NEMA type	IEC type	Color	Length in/mm	Marking	Defeat- able	Padlock- able	Weight (lbs)	Catalog number	
1, 3R, 12 1, 3R, 12 1, 3R, 12 1, 3R, 12 1, 3R, 12	IP65 IP65 IP65 IP65	Black Red/Yel Black Red/Yel	2.6/65 2.6/65 3.1/80 3.1/80	O/I & Off/On O/I & Off/On O/I & Off/On O/I & Off/On	Yes Yes Yes Yes	Yes Yes Yes Yes	0.29 0.29 0.30 0.30	BDH58 BDH59 BDH60 BDH61	
1, 3R, 4, 4X, 12 1, 3R, 4, 4X, 12	IP66 IP66	Black Red/Yel	3.1/80 3.1/80	O/I & Off/On O/I & Off/On	Yes Yes	Yes Yes	0.30 0.30	CDHXB86 CDHXY86	

Shafts — for use with pistol handles \square .24 x .24" (\square 6 x 6 mm)

Shaft length inches/mm	H Mounting depth [®]	Weight (lbs)	Catalog number	Ľ
5.2/130 5.9/150 8.3/210 11.4/290 14.2/360 16.9/430	$\begin{array}{c} 4.3 - 6.0 \\ 5.0 - 6.7 \\ 7.4 - 9.1 \\ 10.5 - 12.2 \\ 13.3 - 15.0 \\ 16.0 - 17.8 \end{array}$	0.08 0.09 0.13 0.18 0.23 0.27	BDS130 BDS150 BDS210 BDS290 BDS360 BDS430	

Twisted shafts — Rotates handle 45° □ .24 x .24" (□ 6 x 6 mm)

Shaft length inches/mm	H Mounting dept	h ^③ Weight (lbs)	Catalog number
5.2/130	4.3 - 6.0	0.08	BDST4
8.3/210	7.4 – 9.1	0.13	BDST25
11.4/290	10.5 – 12.2	0.18	BDST29
14.2/360	13.3 – 15.0	0.23	BDST30

① A snap on fourth pole may be added

③ Mounting depth is the distance from the outside of the door to the disconnect switch mounting plate. Shaft can be cut to desired length.

Accessories


for 125A Non-Fusible Disconnect Switches



Fusible

CDAUXCA10


CDAUXCA01

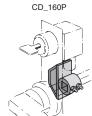


CDAUXB160



CDAUX16011 CDMB160





CDETL-ZW16



Auxiliary contacts, top mounted

· Accepts four contacts maximum, mounting base always required

Description	For use on:	Weight (lbs)	AC thermal amp rating	AC rated voltage	Catalog number
1 N.O.	CDNF160	0.07	10	600	CDAUXCA10
1 N.C.	ODINI 100		10	600	CDAUXCA01
1 N.O. gold plated	CDNF160	0.07	10	600	CDEA-10AU
1 N.C. gold plated	CDN 100		10	600	CDEA-01AU
Mounting base – required for CDAUX_	CDAUX	0.06	—	—	CDAUXB160

Auxiliary contacts, side mounted

Accepts four contacts maximum

Description	For use on:	Weight (lbs)	AC thermal amp rating	AC rated voltage	Catalog number
1 N.O. & 1 N.C.	CDNF160	0.07	10	600	CDAUX16011
Mounting base, required for CDAUX16011	CDNF160	0.06	—	—	CDMB160

Max. two contacts on each side of switch. One mounting base required for each side of switch

Numbering stickers[®]

Description	For use on:	Package qty.	Catalog number
1 Pkg. of blank labels for OBEA-10, 1 N.O.	CDNF160	10	CDEA-ZX10
1 Pkg. of blank labels for OBEA-01, 1 N.C.	CDNF160	10	CDEA-ZX01

Power pole - for use with base or door mounted switch

Only one power pole per switch Mounts on left or right side of switch Moi

Description	For use on:	Weight (Ibs)	AC thermal amp rating	AC rated voltage	Catalog number
Fourth pole	CDNF160	0.66	125	600	CDS160P

Terminal poles — for use with base or door mounted switch Switch accepts one terminal pole per side

Mounts on left or right side of switch

Description	For use on:	Weight (Ibs)	AC thermal amp rating	AC rated voltage	Catalog number
Detachable neutral mounts on side of switch or DIN rail	CDNF160	0.66	125	600	CDN160P
Ground terminal	CDNF160	0.66	125	600	CDE160P

Locking accessories

Description	For use on:	Weight (lbs)	Catalog number
Cam attachment for Kirk Key, Castell, Lowe & Fletcher and Ronis interlock. For adapting to the interlock system The interlock is not included.	5, 6 & 8mm shafts	0.29	CDETL-ZW16

Handle support bracket

Description	For use on:	Weight (Ibs)	Catalog number
Allows pistol handle to be directly mounted to switch behind the door	CDNF160	0.33	CDZX5

Shaft extension couplers

Description	For use on:	Weight (lbs)	Catalog number
Joins two shafts together for applications where extended length is required	for 6mm shafts for 12mm shafts	0.26 0.26	BDZX167 BDZX95

🛈 Type _AU for low energy applications. The contacts are gold-plated. AC & DC ratings — Maximum: A600 & P600. Minimum: 12V, 1mA;

5V, 2mA Required if several contact blocks are used in the same installation.

Non-Fused

Accessories

for 125A Non-Fusible Disconnect Switches

