

# PMMK150-D series





Model Number	Output Voltage	Output Amps (max)	Line Regulation	Ripple & Noise
SINGLE OUTPUT				
PMMK150S-5D	5 VDC	30	±0.5%	100mV pk-pk
PMMK150S-12D	12 VDC	12.5	±0.5%	100mV pk-pk
PMMK150S-15D	15 VDC	10	±0.5%	100mV pk-pk
PMMK150S-24D	24 VDC	6.3	±0.5%	100mV pk-pk
PMMK150S-48D	48 VDC	3.2	±0.5%	100mV pk-pk
DUAL OUTPUT				
PMMK150D-AD	5/12 VDC	15/7	±0.5/1%	50/100mV pk-pk
PMMK150D-BD	5/24 VDC	15/3.5	±0.5/2%	50/200mV pk-pk
PMMK150D-CD	12/24 VDC	7/3.5	±1/2%	100/200mV pk-pk
PMMK150D-DD	12/48 VDC	7/1.5	±1/4%	100/400mV pk-pk



# PMMK150-D series

#### INPUT SPECIFICATIONS

Input Voltage Range	90-264 VAC
Frequency Range	47-63 Hz
Power Factor Correction	0.96 to 0.98
Inrush Current, typ:	30A @ 115VAC
	60A @ 230VAC *

#### **OUTPUT SPECIFICATIONS**

Voltage and Current (Note 6)	See Selection Chart	
Line Regulation (Note 8)	See Selection Chart	
Load Regulation (10%-FL, Note 7)		
Singles:	± 0.5%, typ	
Duals:	±3/5%, typ	
Preset Accuracy (Note 9)	±1%, typ	
DC Voltage Adjust (typ)	±6%, typ	
Temperature Coefficient	±0.05%/°C	
Ripple/Noise (Notes 1, 3, 10)	See Selection Chart	
Over Voltage Protection	Latching, Auto Recover after fault	
	condition is removed *	
Short Circuit Protection	Latching, Auto Recover after fault	
	condition is removed *	
Hold Up Time	20mS, typ (Nom I/P, FL)	

#### **GENERAL SPECIFICATIONS**

I/P-O/P: 4000VAC
I/P-Ground: 2000VAC
O/P-Ground: 500 VAC
75%, min.
67Khz, (fixed, typical)
UL,TUV, CB, CE

All specifications are typical at nominal input, full load, and 25  $^{\circ}\mathrm{C}$  unless otherwise noted

\* These are stress ratings. Exposure of the devices to any of these conditions may adversely affect long term reliability. Proper operation under conditions other than the standard operating conditions is neither warranteed nor implied.

#### ENVIRONMENTAL SPECIFICATIONS

Oper. Temperature	-10 to +70°C
	(See Derate Curve)
Storage Temperature	-25 to +85°C *
Relative Humidity	0% to +95%, non-cond *
EMC	EN55011 Class B
MTBF	270,000 Hrs
	Mil Std 217, 25°C

#### PHYSICAL SPECIFICATIONS

Size	3.2" x 5.5" x 1.6"
Construction	Enclosed DIN Rail
Weight	1.4 lb, (635g)

#### NOTES

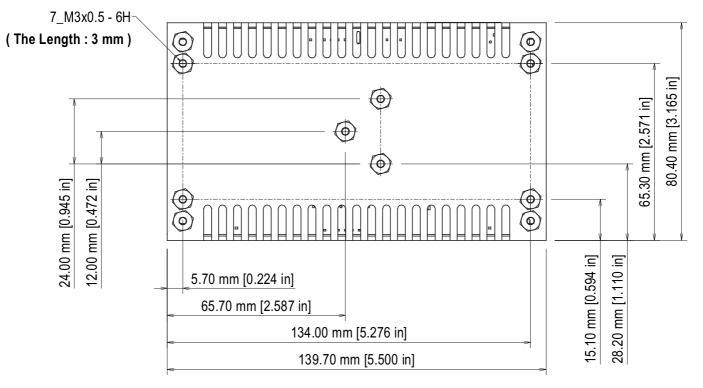
- 1. All measurements should be made directly at the terminals of the power supply
- 2. All specifications typical @ 25°C, unless otherwise noted, at nominal line and load.
- 3. Ripple and noise dependent upon output voltage as specified per particular model.
- 4. Isolation for up to 1 minute duration.
- 5. Specified for free air convection cooling.
- 6. Minimum load is not required for proper operation.
- 7. Load Regulation is measured by change  $\pm40\%$  of measured output load from 60% full load, with the other output set to 60% full load.
- 8. Line Regulation measured from 90-264VAC. 100VAC minimum required for full load start.
- 9. Preset Accuracy measured at nominal load, 120VAC input.
- O/P Noise measured directly at the pins/terminals at nominal load, 0.1uF bypass and 47uF electrolytic, pk-pk @ 20MHz bandwidth.

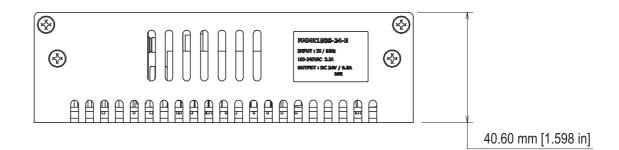
Astrodyne products are not authorized or warranteed for use as critical components in life support systems, equipment used in hazardous environments, nuclear controls systems, or other mission-critical applications.



PMMK150-D series

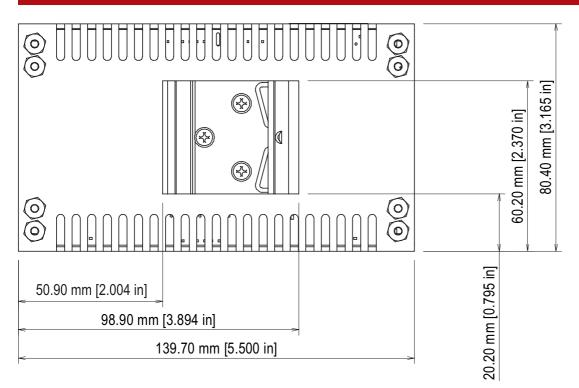
### MECHANICAL DIMENSIONS

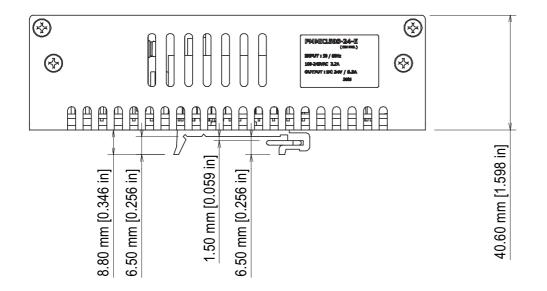






PMMK150-D series



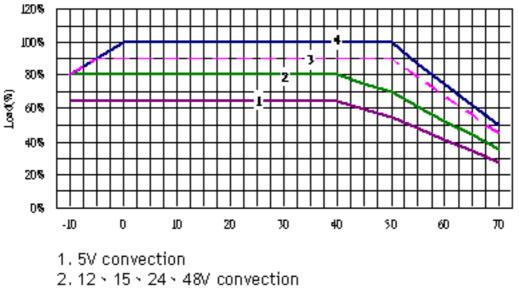


ASTRODYNE USA: 1-800-823-8082 ASTRODYNE PACIFIC: 886-2-26983458 ASTRODYNE EUROPE: 353 51 561060



PMMK150-D series

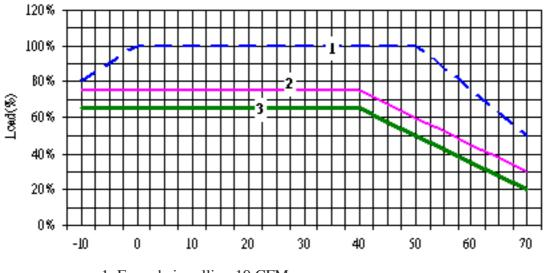
## **OUTPUT DERATING CURVE - SINGLE OUTPUT**



3. 5V Forced air cooling 10CFM

4. 12V \$ 15V \$ 24V \$ 48V Forced air cooling 10CFM

### **OUTPUT DERATING CURVE - DUAL OUTPUT**



1. Forced air colling 10 CFM

- 2. Free air convection
  - Open Frame, U-Channel

3. Free air convection

- Enclosed

ASTRODYNE USA: 1-800-823-8082 ASTRODYNE PACIFIC: 886-2-26983458 ASTRODYNE EUROPE: 353 51 561060