EVERLIGHT ELECTRONICS CO.,LTD.

Technical Data Sheet

1206 Package Chip LED (1.0mm Height)

15-21/G6C-FM1N2B/2T

Features

- Package in 8mm tape on 7" diameter reel.
- Compatible with automatic placement equipment.
- Compatible with infrared and vapor phase reflow solder process.
- Mono-color type.
- Pb-free.
- The product itself will remain with in RoHS complaint version

Descriptions

- The 15-21 SMD LED Taping is much smaller than lead frame type components, thus enable smaller board size, higher packing density, reduced storage space and finally smaller equipment to be obtained.
- Besides, lightweight makes them ideal for miniature applications. etc.

Applications

- Backlighting in dashboard and switch.
- Telecommunication: indicator and backlighting in telephone and fax.
- Flat backlight for LCD, switch and symbol.
- General use.

Device Selection Guide

Part No.	Chip Material	Emitted Color	Resin Color	
15-21/G6C-FM1N2B/2T	AlGaInP	Brilliant Yellow Green	Water Clear	

-G33

Prepared date:30-Aug-2007

http://www.everlight.com

Prepared by: Libin

Rev 1

Release Date:2008-09-20 00:16:10.0

Page: 1 of 10

Expired Period: Forever

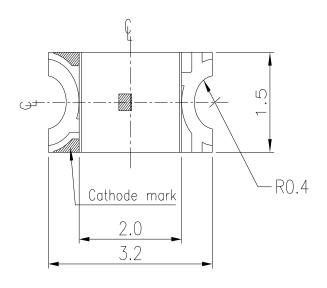
Everlight Electronics Co., Ltd.

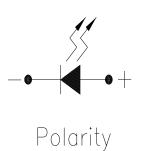
Device No:SZDSE-151-G33

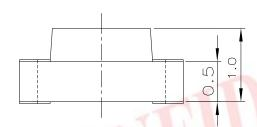
Revision: 1

LifecyclePhase:正式發行

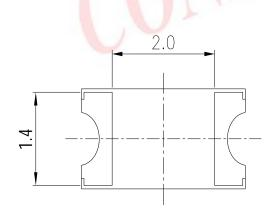
Package Outline Dimensions

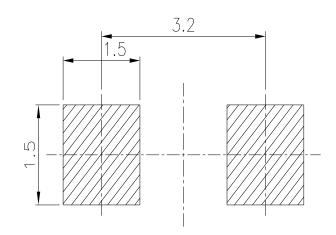






For reflow soldering (propose)





Note: Tolerances Unless Dimension ± 0.1 mm, Unit = mm

Everlight Electronics Co., Ltd.

Device No:SZDSE-151-G33

Revision : 1

LifecyclePhase:正式發行

http://www.everlight.com

Prepared date:30-Aug-2007

Rev 1

Page: 2 of 10

Prepared by: Libin

Release Date:2008-09-20 00:16:10.0



Absolute Maximum Ratings (Ta=25)

Parameter	Symbol	Rating	Unit
Reverse Voltage	V_R	5	V
Forward Current	I_{F}	25	mA
Peak Forward Current (Duty 1/10 @1KHz)	IFP	60	mA
Power Dissipation	Pd	60	mW
Electrostatic Discharge	ESD	2000	V
Operating Temperature	Topr	-40 ~ +85	
Storage Temperature	Tstg	-40 ~ +90	
Soldering Temperature	Tsol	Reflow Soldering: 260 Hand Soldering: 350	for 10sec.

Electro-Optical Characteristics (Ta=25)

Parameter	Symbol	Min.	Тур.	Max.	Unit	Condition
Luminous Intensity	Iv	18.0	14	45.0	mcd	
Viewing Angle	2 1/2	1	140		deg	
Peak Wavelength	p		575		nm	. 20 4
Dominant Wavelength	d	570.0		574.5	nm	$I_F = 20 \text{mA}$
Spectrum Radiation Bandwidth			20		nm	
Forward Voltage	V_{F}	1.75		2.35	V	
Reverse Current	I_R			10	μA	$V_R = 5V$

Notes:

- 1.Tolerance of Luminous Intensity ±11%
- 2.Tolerance of Dominant Wavelength ±1nm
- 3. Tolerance of Forward Voltage ±0.1V

Everlight Electronics Co., Ltd.

http://www.everlight.com

Page: 3 of 10

Device No:SZDSE-151-G33 **Revision** : 1

Prepared date:30-Aug-2007

Prepared by: Libin Release Date:2008-09-20 00:16:10.0

Expired Period: Forever

Rev 1

LifecyclePhase:正式發行

Bin Range Of Dom. Wavelength

Group	Bin	Min	Max	Unit	Condition
	CC2	570.0	571.5		
F	CC3	571.5	573.0	nm	$I_F=20mA$
	CC4	573.0	574.5		

Bin Range Of Luminous Intensity

		<u> </u>				
Bin	Min	Max	Unit	Condition		
M1	18.0	22.5				
M2	22.5	28.5	,	. 20 A		
N1	28.5	36.0	mcd	$I_F=20mA$		
N2	36.0	45.0		. 1		

Bin Range Of Forward Voltage

Group	Bin	Min	Max	Unit	Condition
	0	1.75	1.95		
В	1	1.95	2.15	V	$I_F=20mA$
	2	2.15	2.35		

Notes:

1.Tolerance of Luminous Intensity ±11%

2. Tolerance of Dominant Wavelength ±1nm

3. Tolerance of Forward Voltage ±0.1V

Everlight Electronics Co., Ltd.

Rev 1

Page: 4 of 10

Device No:SZDSE-151-G33 Revision : 1

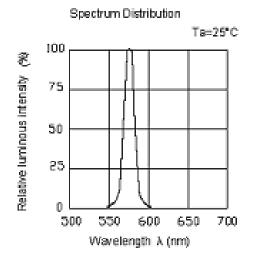
Prepared date:30-Aug-2007

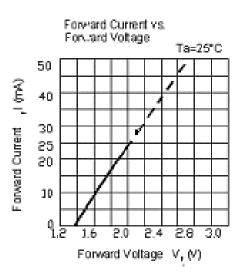
http://www.everlight.com

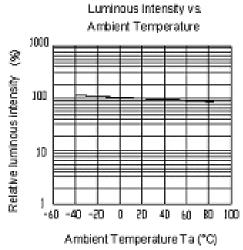
Prepared by: Libin

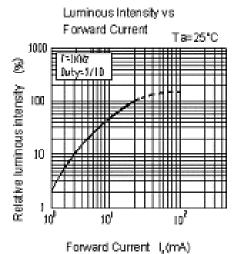
Release Date:2008-09-20 00:16:10.0

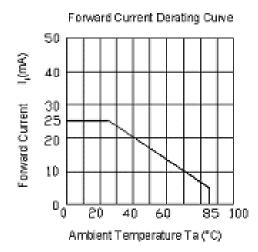
Typical Electro-Optical Characteristics Curves

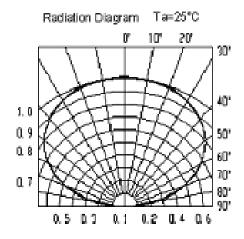












Everlight Electronics Co., Ltd.

Device No:SZDSE-151-G33

Revision : 1

LifecyclePhase:正式發行

http://www.everlight.com

Prepared date: 30-Aug-2007

Rev 1

Page: 5 of 10

Prepared by: Libin

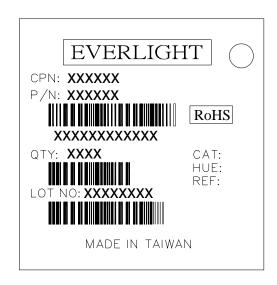
Release Date:2008-09-20 00:16:10.0

Label explanation

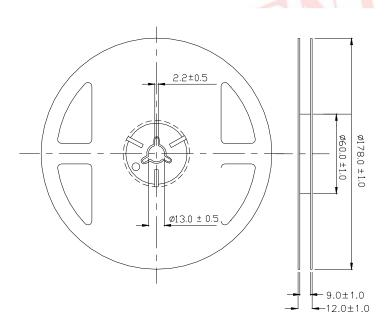
CAT: Luminous Intensity Rank

HUE: Dom. Wavelength Rank

REF: Forward Voltage Rank



Reel Dimensions



Note: Tolerances Unless Dimension ± 0.1 mm, Unit = mm

Everlight Electronics Co., Ltd.

Device No:SZDSE-151-G33

Revision: 1

11 : 1

LifecyclePhase:正式發行

http://www.everlight.com

Prepared date:30-Aug-2007

Rev 1

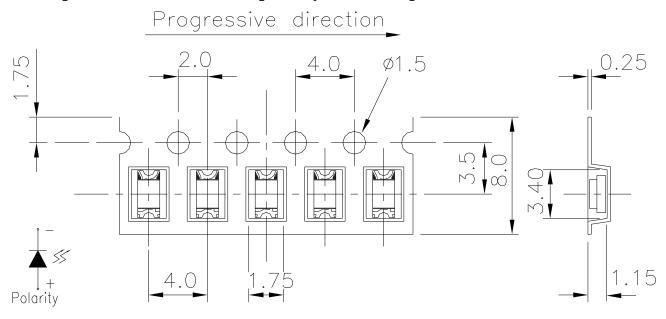
Page: 6 of 10

Prepared by: Libin

Release Date:2008-09-20 00:16:10.0

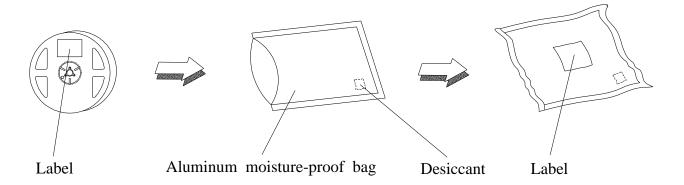


Carrier Tape Dimensions: Loaded quantity 2000 PCS per reel



Note: Tolerances Unless Dimension ±0.1mm, Unit = mm

Moisture Resistant Packaging



Everlight Electronics Co., Ltd.

Device No:SZDSE-151-G33

Revision: 1

20000 124000000

LifecyclePhase:正式發行

http://www.everlight.com

Prepared date:30-Aug-2007

Rev 1

Page: 7 of 10

Prepared by: Libin

Release Date:2008-09-20 00:16:10.0



Reliability Test Items And Conditions

The reliability of products shall be satisfied with items listed below.

Confidence level: 90%

LTPD: 10%

No.	Items	Test Condition	Test Hours/Cycles	Sample Size	Ac/Re
1	Reflow Soldering	Temp.: 260 ±5 Min 5 sec.	6 Min.	22 Pcs.	0/1
2	Temperature Cycle	H:+100 15min 5 min L:-40 15min	300 Cycles	22 PCS.	0/1
3	Thermal Shock	H: +100 5min 10 sec L: -10 5min	300 Cycles	22 PCS.	0/1
4	High Temperature Storage	Temp. : 100	1000 Hrs.	22 PCS.	0/1
5	Low Temperature Storage	Temp. : -40	1000 Hrs.	22 PCS.	0/1
6	DC Operating Life	$I_F = 20 \text{ mA}$	1000 Hrs.	22 PCS.	0/1
7	High Temperature / High Humidity	85 /85% RH	1000 Hrs.	22 PCS.	0/1

Everlight Electronics Co., Ltd.

Device No:SZDSE-151-G33

Revision: 1

LifecyclePhase:正式發行

http://www.everlight.com Prepared date:30-Aug-2007 Rev 1

Page: 8 of 10

Prepared by: Libin

Release Date:2008-09-20 00:16:10.0

Precautions For Use

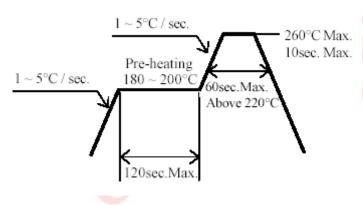
1. Over-current-proof

Customer must apply resistors for protection, otherwise slight voltage shift will cause big current change (Burn out will happen).

- 2. Storage
- 2.1 Do not open moisture proof bag before the products are ready to use.
- 2.2 Before opening the package, the LEDs should be kept at 30 or less and 90%RH or less.
- 2.3After opening the package, the LEDs should be kept at 30 or less and 70%RH or less(Floor life). However,it's recommended that The LEDs should be used within 168 hours (7 days) after opening the package. If unused LED remain, it should be stored in moisture proof packages.
- 2.4 If the moisture absorbent material (silica gel) has faded away or the LEDs have exceeded the storage time, baking treatment should be performed using the following conditions.

Baking treatment : 60±5 for 24 hours.

- 3. Soldering Condition
- 3.1 Pb-free solder temperature profile



- 3.2 Reflow soldering should not be done more than two times.
- 3.3 When soldering, do not put stress on the LEDs during heating.
- 3.4 After soldering, do not warp the circuit board.

Everlight Electronics Co., Ltd.

Device No:SZDSE-151-G33

Revision: 1

LifecyclePhase:正式發行

-G33

http://www.everlight.com

Prepared date:30-Aug-2007

Rev 1

Page: 9 of 10

Prepared by: Libin

Release Date:2008-09-20 00:16:10.0

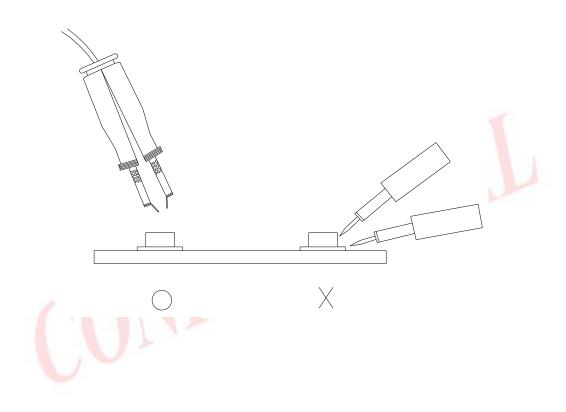


4. Soldering Iron

Each terminal is to go to the tip of soldering iron temperature less than 350 for 3 seconds within once in less than the soldering iron capacity 25W. Leave two seconds and more intervals, and do soldering of each terminal. Be careful because the damage of the product is often started at the time of the hand solder.

5.Repairing

Repair should not be done after the LEDs have been soldered. When repairing is unavoidable, a double-head soldering iron should be used (as below figure). It should be confirmed beforehand whether the characteristics of the LEDs will or will not be damaged by repairing.



EVERLIGHT ELECTRONICS CO., LTD.

Office: No 355, Zhong Shan North Rd , WuJiang, Economy Development Zone (YunXi Area), SongLing Town, WuJiang City, Jiang Su PRC, China. Tel: 0512-63409123-1603 Fax: 0512-63409123-1510 http://www.everlight.com

Everlight Electronics Co., Ltd.

Device No:SZDSE-151-G33

Revision: 1

LifecyclePhase:正式發行

http://www.everlight.com

Rev 1

Page: 10 of 10

Prepared date:30-Aug-2007 Pre

Prepared by: Libin

Release Date:2008-09-20 00:16:10.0