

# **BAS19W - BAS21W**

# SURFACE MOUNT FAST SWITCHING DIODE

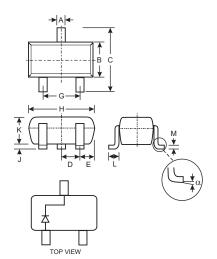
# INCORPORATED

#### **Features**

- Fast Switching Speed
- Surface Mount Package Ideally Suited for Automatic Insertion
- For General Purpose Switching Applications
- High Conductance
- Lead Free/RoHS Compliant (Note 3)
- Qualified to AEC-Q101 Standards for High Reliability
- "Green" Device (Note 4 and 5)

#### **Mechanical Data**

- Case: SOT-323
- Case Material: Molded Plastic, "Green" Molding Compound, Note 5. UL Flammability Classification Rating 94V-0
- Moisture Sensitivity: Level 1 per J-STD-020C
- Terminal Connections: See Diagram
- Terminals: Solderable per MIL-STD-202, Method 208
- Lead Free Plating (Matte Tin Finish annealed over Alloy 42 leadframe).
- BAS19W Marking: KA8 or KT2 or KT3 (See Page 3)
- BAS20W Marking: KT2 or KT3 (See Page 3)
- BAS21W Marking: KT3 (See Page 3)
- Weight: 0.006 grams (approximate)



SOT-323										
Dim	Min	Max								
Α	0.25	0.40								
В	1.15	1.35								
С	2.00	2.20								
D	0.65 Nominal									
E	0.30	0.40								
G	1.20	1.40								
Н	1.80	2.20								
J	0.0	0.10								
K	0.90	1.00								
L	0.25	0.40								
М	0.10	0.18								
α	0°	8°								
All Dimensions in mm										

# Maximum Ratings @ T<sub>A</sub> = 25°C unless otherwise specified

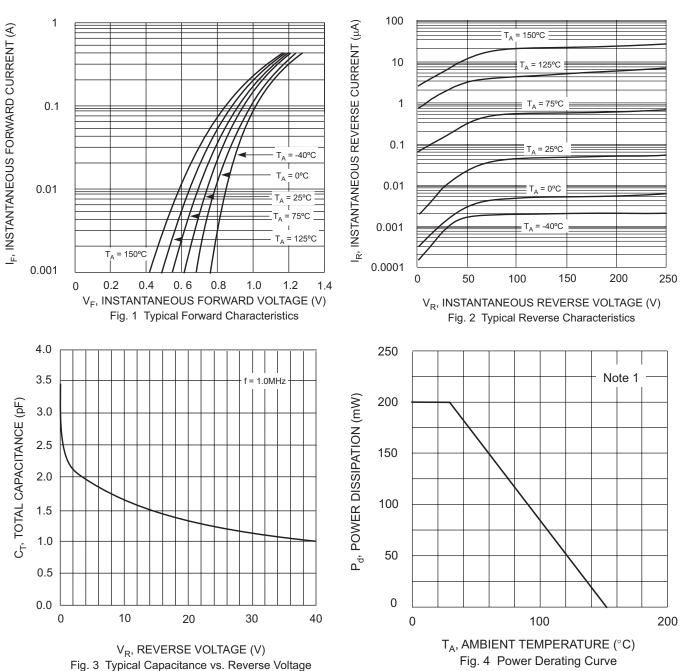
Characteristic	Symbol	BAS19W	BAS20W	BAS21W	Unit		
Repetitive Peak Reverse Voltage	V <sub>RRM</sub>	120	200	250	V		
Working Peak Reverse Voltage DC Blocking Voltage	V <sub>RWM</sub> V <sub>R</sub> 100 150 2						
RMS Reverse Voltage	V <sub>R(RMS)</sub>	71	71 106				
Forward Continuous Current (Note 1)	I <sub>FM</sub>			mA			
Average Rectified Output Current (Note 1)	lo			mA			
Non-Repetitive Peak Forward Surge Current @ t = 1.0μs @ t = 1.0s	I <sub>FSM</sub>	2.5 0.5					
Repetitive Peak Forward Surge Current	I <sub>FRM</sub>		625		mA		
Power Dissipation	P <sub>d</sub>			mW			
Thermal Resistance Junction to Ambient Air (Note 1)	$R_{\theta JA}$		625		°C/W		
Operating and Storage Temperature Range	T <sub>j</sub> , T <sub>STG</sub>	-65 to +150					

## **Electrical Characteristics** @ T<sub>A</sub> = 25°C unless otherwise specified

Characteristic	Symbol	Min	Max	Unit	Test Condition	
Reverse Breakdown Voltage (Note 2)	BAS19W BAS20W BAS21W	V <sub>(BR)R</sub>	120 200 250	_ _ _	V	$I_{R} = 100 \mu A$
Forward Voltage		VF	_	1.0 1.25	V	I <sub>F</sub> = 100mA I <sub>F</sub> = 200mA
Reverse Current @ Rated DC Blocking Voltage (Note 2)		I <sub>R</sub>	_	100 15	nA μA	$\begin{array}{ll} T_j = & 25^{\circ}C \\ T_j = & 100^{\circ}C \end{array}$
Total Capacitance		C <sub>T</sub>	_	5.0	pF	V <sub>R</sub> = 0, f = 1.0MHz
Reverse Recovery Time		t <sub>rr</sub>	_	50	ns	$I_F = I_R = 30 \text{mA},$ $I_{rr} = 0.1 \text{ x } I_R, R_L = 100 \Omega$

- Notes: 1. Part mounted on FR-4 PC board with minimum recommended pad layout, which can be found on our website at http://www.diodes.com/datasheets/ap02001.pdf.
  - 2. Short duration test pulse used to minimize self-heating effect.
  - 3. No purposefully added lead.
  - 4. Diodes Inc.'s "Green" policy can be found on our website at http://www.diodes.com/products/lead\_free/index.php.
  - 5. Product manufactured with Date Code 0609 (week 9, 2006) and newer are built with Green Molding Compound. Product manufactured prior to Date Code 0609 are built with Non-Green Molding Compound and may contain Halogens or Sb2O3 Fire Retardants.







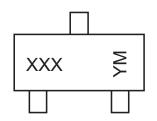
### Ordering Information (Note 5 and 6)

Device	Packaging	Shipping			
BAS19W-7-F	SOT-323	3000/Tape & Reel			
BAS20W-7-F	SOT-323	3000/Tape & Reel			
BAS21W-7-F	SOT-323	3000/Tape & Reel			

Notes: 5. Product manufactured with Date Code 0609 (week 9, 2006) and newer are built with Green Molding Compound. Product manufactured prior to Date Code 0609 are built with Non-Green Molding Compound and may contain Halogens or Sb2O3 Fire Retardants.

6. For Packaging Details, go to our website at http://www.diodes.com/datasheets/ap02007.pdf.

# **Marking Information**



XXX = Product Type Marking Code (See Page 1 Diagrams)

YM = Date Code Marking

Y = Year ex: N = 2002

M = Month ex: 9 = September

Date Code Key

•	Year	2000	2001	2002	2003	2004	2005	2006	2007	2008	2009	2010	2011	2012
	Code	L	М	N	Р	R	S	Т	U	V	W	Х	Υ	Z

Month	Jan	Feb	March	Apr	May	Jun	Jul	Aug	Sep	Oct	Nov	Dec
Code	1	2	3	4	5	6	7	8	9	0	N	D

#### IMPORTANT NOTICE

Diodes Incorporated and its subsidiaries reserve the right to make modifications, enhancements, improvements, corrections or other changes without further notice to any product herein. Diodes Incorporated does not assume any liability arising out of the application or use of any product described herein; neither does it convey any license under its patent rights, nor the rights of others. The user of products in such applications shall assume all risks of such use and will agree to hold Diodes Incorporated and all the companies whose products are represented on our website, harmless against all damages.

#### LIFE SUPPORT

Diodes Incorporated products are not authorized for use as critical components in life support devices or systems without the expressed written approval of the President of Diodes Incorporated.

DS30118 Rev. 11 - 2 3 of 3 BAS19W - BAS21W