

SAW Components

SAW RF filter Short range devices

Series/type: Ordering code:

B3728 B39921B3728U410

Date: Version: July 27, 2009 2.0

© EPCOS AG 2009. Reproduction, publication and dissemination of this data sheet, enclosures hereto and the information contained therein without EPCOS' prior express consent is prohibited.



SAW Components		B3728
SAW RF filter		915.00 MHz
Data sheet	SMD	

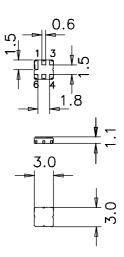
Application

- Low-loss RF filter for remote control receivers
- No matching network required for operation at 50 Ω



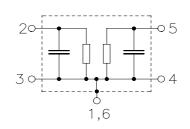
Features

- Package size 3.0 x 3.0 x 1.1 mm³
- Package code DCC6C
- RoHS compatible
- Approximate weight 0.037 g
- Package for Surface Mount Technology (SMT)
- Ni, gold-plated terminals
- Lead free soldering compatible with J STD20C
- Electrostatic Sensitive Device (ESD)



Pin configuration

■ 2	Input
5	Output
1 ,3,4,6	Ground



Please read *cautions and warnings and important notes* at the end of this document.

July 27, 2009

2



SAW Com						B3728
SAW RF f	ilter				9 ′	15.00 MHz
Data sheet		=M				
Characteris	tics					
	emperature for specification:		+25 °C			
	source impedance:	Z _S =				
Terminating	load impedance:	Z _L =	50 Ω			
			min.	typ. @ 25 °C	max.	
Center freq	uency	f _C	_	915.00	—	MHz
Movimum i	nsertion attenuation	<u>.</u>				
	902.00 928.00 MHz	α_{max}	_	2.2	2.6	dB
	002.000 020.000					
Amplitude		$\Delta \alpha$				
	902.00 928.00 MHz		—	1.4	1.8	dB
VSWR						
Input	902.00 928.00 MHz		—	1.7	2.0	
Output	902.00 928.00 MHz		—	1.8	2.0	
Attenuatior	1					
	10.00 800.00 MHz		35	38	_	dB
	800.00 888.00 MHz		39	41		dB
	888.00 890.00 MHz		35	40	—	dB
	890.00 894.00 MHz		15	22	_	dB
	940.00 941.00 MHz		45	53		dB
	941.00 967.00 MHz		50	52		dB
	967.00 1350.00 MHz		40	42	—	dB
	1350.00 1600.00 MHz		35	37		dB
	1600.00 2000.00 MHz		30	33		dB
	2000.00 2500.00 MHz		28	31		dB



SAW Comp	oonents					B3728
SAW RF fil	ter				91	5.00 MHz
Data sheet		5 M				
Characteristi	cs					
Terminating s	range for specification: ource impedance: oad impedance:	T = Z _S = Z _L =		+75 °C		
			min.	typ. @ 25 °C	max.	
Center frequ	ency	f _C	_	915.00		MHz
Maximum in:	sertion attenuation 902.00 928.00 MHz	α _{max} z	_	2.2	3.6	dB
Amplitude ri	pple (p-p) 902.00 928.00 MHz	Δα	_	1.4	2.8	dB
VSWR Input Output	902.00 928.00 MHz 902.00 928.00 MHz			1.7 1.8	2.0 2.0	
Attenuation						
	10.00 800.00 MH; 800.00 888.00 MH; 888.00 890.00 MH; 890.00 894.00 MH; 940.00 941.00 MH; 941.00 967.00 MH; 967.00 1350.00 MH;	Z Z Z Z Z	35 37 26 6 31 40 38 35	38 41 40 22 53 52 42 37		dB dB dB dB dB dB dB dB
	1600.00 2000.00 MHz 2000.00 2500.00 MHz	z	30 28	33 31	_	dB dB



SAW Com	ponents					B3728
SAW RF fi	lter				91	5.00 MHz
Data sheet		SM	D			
Characterist	ics					
Terminating s	range for specification: ource impedance: oad impedance:	T = Z _S = Z _L =		+85 °C		
			min.	typ. @ 25 °C	max.	
Center frequ	iency	f _C	_	915.00		MHz
Maximum in	sertion attenuation 902.00 928.00 MHz	α _{max}		2.2	4.0	dB
Amplitude ri	i pple (p-p) 902.00 928.00 MHz	Δα	_	1.4	3.2	dB
VSWR Input Output	902.00 928.00 MHz 902.00 928.00 MHz			1.7 1.8	2.0 2.0	
Attenuation						
	10.00 800.00 MHz 800.00 888.00 MHz 888.00 890.00 MHz 890.00 894.00 MHz 940.00 941.00 MHz 941.00 967.00 MHz 967.00 1350.00 MHz 1350.00 1600.00 MHz 2000.00 2500.00 MHz		35 36 26 5 27 35 38 35 30 28	38 41 22 53 52 42 37 33 31		dB dB dB dB dB dB dB dB dB dB dB

Maximum ratings

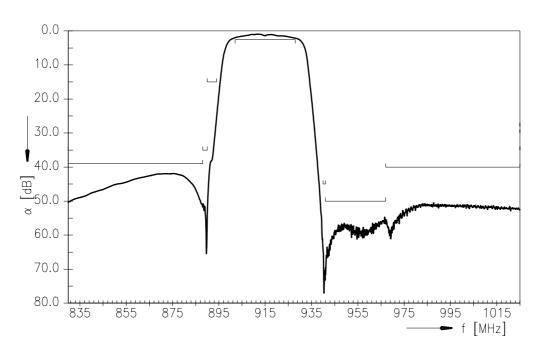
Operable temperature range	Т	-45/+125	°C	
Storage temperature range	T _{stg}	-45/+125	°C	
DC voltage	V _{DC}	5	V	
Source power	Ps	15	dBm	source impedance 50 Ω
Source power 902 MHz to 928 MHz	P _S	18	dBm	duty cycle 1:10, −40 °C to +85 °C

Please read *cautions and warnings and important notes* at the end of this document.

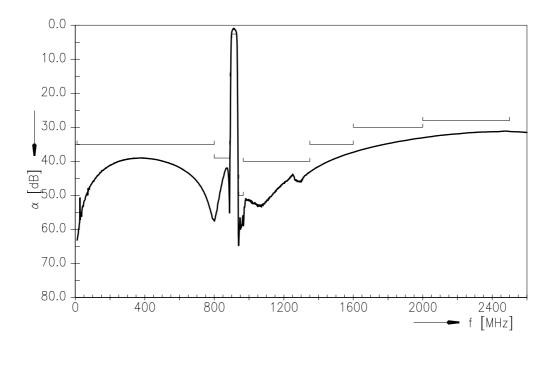




Transfer function



Transfer function (wideband)



Please read *cautions and warnings and important notes* at the end of this document.



SAW RF filter

Data sheet

SMD

References

Туре	B3728
Ordering code	B39921B3728U410
Marking and package	C61157-A7-A67
Packaging	F61074-V8168-Z000
Date codes	L_1126
S-parameters	B3728_NB.s2p B3728_WB.s2p See file header for port/pin assignment table.
Soldering profile	S_6001
RoHS compatible	defined as compatible with the following documents: "DIRECTIVE 2002/95/EC OF THE EUROPEAN PARLIAMENT AND OF THE COUNCIL of 27 January 2003 on the restriction of the use of certain hazardous substances in electrical and electronic equipment. 2005/618/EC from April 18th, 2005, amending Directive 2002/95/EC of the European Parliament and of the Council for the purposes of establishing the maxi- mum concentration values for certain hazardous substances in electrical and electronic equipment."

For further information please contact your local EPCOS sales office or visit our webpage at www.epcos.com .

Published by EPCOS AG

Surface Acoustic Wave Components Division P.O. Box 80 17 09, 81617 Munich, GERMANY

 $\ensuremath{\mathbb{C}}$ EPCOS AG . This brochure replaces the previous edition.

For questions on technology, prices and delivery please contact the Sales Offices of EPCOS AG or the international Representatives.

Due to technical requirements components may contain dangerous substances. For information on the type in question please also contact one of our Sales Offices.

Please read *cautions and warnings and important notes* at the end of this document.



The following applies to all products named in this publication:

- 1. Some parts of this publication contain statements about the suitability of our products for certain areas of application. These statements are based on our knowledge of typical requirements that are often placed on our products in the areas of application concerned. We nevertheless expressly point out that such statements cannot be regarded as binding statements about the suitability of our products for a particular customer application. As a rule, EPCOS is either unfamiliar with individual customer applications or less familiar with them than the customers themselves. For these reasons, it is always ultimately incumbent on the customer to check and decide whether an EPCOS product with the properties described in the product specification is suitable for use in a particular customer application.
- 2. We also point out that in individual cases, a malfunction of electronic components or failure before the end of their usual service life cannot be completely ruled out in the current state of the art, even if they are operated as specified. In customer applications requiring a very high level of operational safety and especially in customer applications in which the malfunction or failure of an electronic component could endanger human life or health (e.g. in accident prevention or life-saving systems), it must therefore be ensured by means of suitable design of the customer application or other action taken by the customer (e.g. installation of protective circuitry or redundancy) that no injury or damage is sustained by third parties in the event of malfunction or failure of an electronic component.
- 3. The warnings, cautions and product-specific notes must be observed.
- In order to satisfy certain technical requirements, some of the products described in this 4 publication may contain substances subject to restrictions in certain jurisdictions (e.g. because they are classed as hazardous). Useful information on this will be found in our Material Data Sheets on the Internet (www.epcos.com/material). Should you have any more detailed questions, please contact our sales offices.
- We constantly strive to improve our products. Consequently, the products described in this 5. publication may change from time to time. The same is true of the corresponding product specifications. Please check therefore to what extent product descriptions and specifications contained in this publication are still applicable before or when you place an order. We also reserve the right to discontinue production and delivery of products. Consequently, we cannot guarantee that all products named in this publication will always be available. The aforementioned does not apply in the case of individual agreements deviating from the foregoing for customer-specific products.
- 6. Unless otherwise agreed in individual contracts, all orders are subject to the current version of the "General Terms of Delivery for Products and Services in the Electrical Industry" published by the German Electrical and Electronics Industry Association (ZVEI).
- 7. The trade names EPCOS, BAOKE, Alu-X, CeraDiode, CSMP, CSSP, CTVS, DSSP, MiniBlue, MiniCell, MKK, MLSC, MotorCap, PCC, PhaseCap, PhaseCube, PhaseMod, PhiCap, SIFERRIT, SIFI, SIKOREL, SilverCap, SIMDAD, SIMID, SineFormer, SIOV, SIP5D, SIP5K, ThermoFuse, WindCap are trademarks registered or pending in Europe and in other countries. Further information will be found on the Internet at www.epcos.com/trademarks.

