


E-Series 17.4dB Coupler 5-870MHz



- Surface Mount
- Typical Coupling 17.4dB
- 260°C Reflow Compatible
- RoHS* Compliant
- Available on Tape and Reel. Reel quantity 900

Description

M/A-COM's MACPCT0038 is a high performance 75 Ohm Coupler, in a SM-103 low cost, surface mount package. The MACPCT0038 is specifically designed for extremely low intermod distortion in CATV applications.



Pin Configuration

Pin No.	Function		
1	Output		
2	Ground		
3	Isolated (external 75 Ohm load)		
4	Coupled		
5	Not Connected		
6	Input		

Ordering Information

1

Part Number	Package
MACPT0038TR	900 piece reel

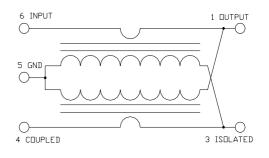
Note: Reference Application Note M513 for reel size information.

* Restrictions on Hazardous Substances, European Union Directive 2002/95/EC.

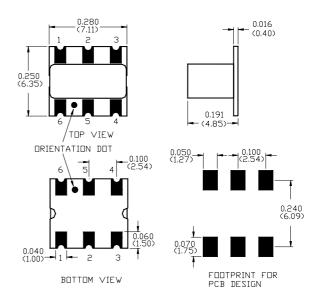
ADVANCED: Data Sheets contain information regarding a product M/A-COM Technology Solutions is considering for development. Performance is based on target specifications, simulated results, and/or prototype measurements. Commitment to develop is not guaranteed. PRELIMINARY: Data Sheets contain information regarding a product M/A-COM Technology Solutions has under development. Performance is based on engineering tests. Specifications are typical. Mechanical outline has been fixed. Engineering samples and/or test data may be available. Commitment to produce in volume is not guaranteed. Technology Solutions

MACPCT0038 V1P

Schematic



Case Style: SM-103



Dimensions in inches [mm] Tolerance: .xx ± .02, .xxx ± .010

- North America Tel: 800.366.2266 Europe Tel: +353.21.244.6400 • India Tel: +91.80.4155721 • China Tel: +86.21.2407.1588
- Visit www.macomtech.com for additional data sheets and product information.

M/A-COM Technology Solutions Inc. and its affiliates reserve the right to make changes to the product(s) or information contained herein without notice.





E-Series 17.4dB Coupler 5-870MHz

MACPCT0038 V1P

Electrical Specifications: $T_A = 25^{\circ}C$, $Z_0 = 75\Omega^{-1}$

Parameter	Test Conditions	Units	Min	Тур	Max
Coupling (Nominal 17.4dB)	5 - 870MHz	dB	-	17.4	± 0.4
Main Line Loss	5 - 40MHz	dB	-	0.4	0.6
Main Line Loss	40—870MHz	dB	-	0.5	0.8
Isolation	5 - 40 MHz	dB	40	55	-
Isolation	40 - 870MHz	dB	26	40	-
Directivity	5 - 40MHz	dB	20	40	-
Directivity	40—760MHz	dB	10	25	-
Directivity	760 - 870 MHz	dB	9	14	-
Input Return Loss	5 - 40MHz	dB	20	25	-
Input Return Loss	40 - 870MHz	dB	21	27	-
Output Return Loss	5 - 40MHz	dB	20	30	-
Output Return Loss	40 - 870MHz	dB	23	34	-
Coupling Return Loss	5 - 40 MHz	dB	20	25	-
Coupling Return Loss	40 - 870MHz	dB	21	26	-
Isolation Return Loss	5 - 870MHz	dB	19	30	-

Absolute Maximum Ratings ^{1,2}

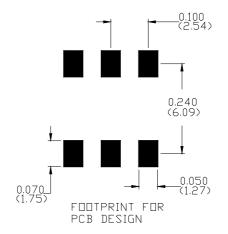
Parameter	Absolute Maximum		
Max Input Power	250mW		
DC current	30mA		
Operating Temperature	-40°C to +85°C		
Storage Temperature	-55°C to +100°C		

- 1. Exceeding any one or combination of these limits may cause permanent damage to this device.
- M/A-COM does not recommend sustained operation near these survivability limits.

2

ADVANCED: Data Sheets contain information regarding a product M/A-COM Technology Solutions is considering for development. Performance is based on target specifications, simulated results, and/or prototype measurements. Commitment to develop is not guaranteed. **PRELIMINARY:** Data Sheets contain information regarding a product M/A-COM Technology Solutions has under development. Performance is based on engineering tests. Specifications are typical. Mechanical outline has been fixed. Engineering samples and/or test data may be available. Commitment to produce in volume is not guaranteed.

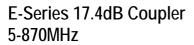
Recommended PCB Configuration



North America Tel: 800.366.2266
Europe Tel: +353.21.244.6400
India Tel: +91.80.4155721
 Visit www.macomtech.com for additional data sheets and product information.

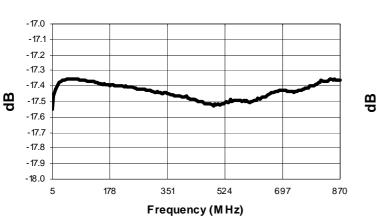
M/A-COM Technology Solutions Inc. and its affiliates reserve the right to make changes to the product(s) or information contained herein without notice.





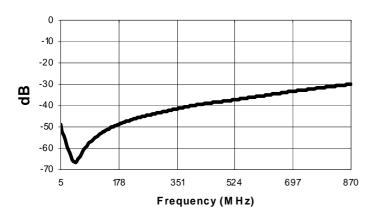
Typical Performance Curves: $T_A = 25^{\circ}C$, $Z_0 = 75\Omega^{-1}$

Coupling



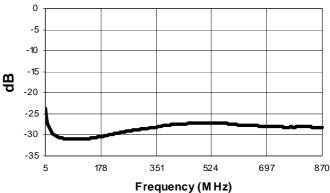
9 -0.1 -0.2 -0.3 -0.4 -0.5 -0.6 -0.7 5 178 351 524 697 870 Frequency (MHz)

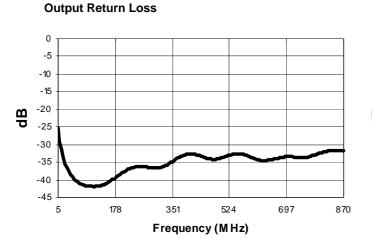
Isolation



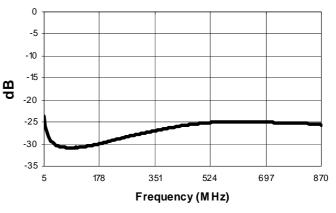
Input Return Loss

Main Line Loss





Coupling Return Loss



3

ADVANCED: Data Sheets contain information regarding a product M/A-COM Technology Solutions is considering for development. Performance is based on target specifications, simulated results, and/or prototype measurements. Commitment to develop is not guaranteed. **PRELIMINARY**: Data Sheets contain information regarding a product M/A-COM Technology Solutions has under development. Performance is based on engineering tests. Specifications are typical. Mechanical outline has been fixed. Engineering samples and/or test data may be available. Commitment to produce in volume is not guaranteed. North America Tel: 800.366.2266
Europe Tel: +353.21.244.6400
India Tel: +91.80.4155721
 China Tel: +86.21.2407.1588
Visit www.macomtech.com for additional data sheets and product information.

M/A-COM Technology Solutions Inc. and its affiliates reserve the right to make changes to the product(s) or information contained herein without notice.



MACPCT0038 V1P