
TaNFilm® Microwave Chip Resistor



MWR Series

- Long life self passivating TaNFilm® element
- Low absolute TCR to ±25ppm/°C
- Performance characterized to 40GHz
- · Wire-bonded, ribbon-bonded or solder mounted
- Flip chip mounting keeps resistor element in the same plane as circuit



The MWR series is specifically designed for transmission line termination at high frequencies. Characterized for high frequency performance to 40GHz, the MWR series provides superior terminator performance to generic "off-the-shelf" chip resistors.

Constructed with IRC's proprietary TaNFilm® self passivating thin film resistive element, the MWR series chips possess the rugged environmental characteristics proven through decades of the most demanding military, space, telecommunications, computer, medical and networking applications.

Available with a choice of solderable or bondable termination finishes, the MWR series termination chips are suitable for solder attachment as well as chip and wire or ribbon attached hybrid circuits. Back side mounting is facilitated by an optional gold finish.

For demanding microwave/RF transmission line termination applications in harsh environments, select the IRC MWR series of high frequency termination chips.

Electrical Data

		MWC01	
Power Rating	40°C	250mW	
	70°C	125mW	
Ohmic Value		$50\Omega,$ $75\Omega,$ 100Ω	
Available DC Tolerances		±10%, ±5%, ±2%, ±1%	
Operating Temperature Range		-55°C to 100°C	
Termination		60/40 Sn/Pb or Gold	
Substrate		99.6% Alumina	
Maximum Operating Voltage (not to exceed √P x R)		50V	
Stray Distributed Capacitance		<0.05pF	

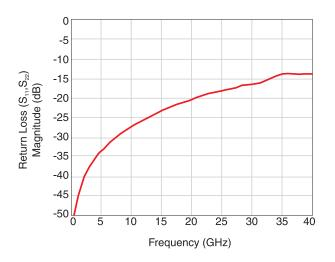
Environmental Data

Test Per MIL-PRF-55342	Performance	
Test Fer Mile-PhF-55542	Typical	Max
Thermal Shock	±0.02%	±0.10%
Low Temperature Operation	±0.01%	±0.05%
Short-time Overload	±0.01%	±0.05%
High Temperature Exposure	±0.03%	±0.10%
Effects of Solder	±0.01%	±0.10%
Moisture Resistance	±0.03%	±0.10%
Life	±0.03%	±0.10%

TaNFilm® Microwave Chip Resistor



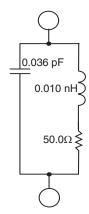
Frequency Performance Data



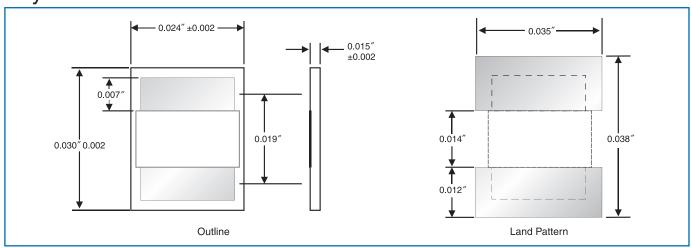
VSWR Data

Frequency	VSWR
1 GHz	<1.02
5 GHz	<1.05
10 GHz	<1.10
20 GHz	<1.20
30 GHz	<1.50
40 GHz	<1.60

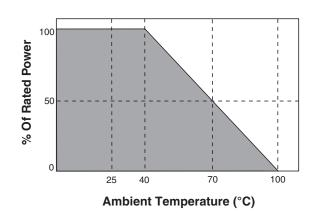
Model



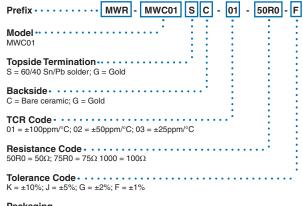
Physical Data



Power Derating Curve



Ordering Data



Packaging

Parts are packaged in 2" x 2" waffle packs in 400 piece quantities.