SKiiP 04AC066V1



MiniSKiiP[®] 1

3-phase bridge inverter

SKiiP 04AC066V1

Target Data

Features

- · Trench IGBT's
- Robust and soft freewheeling diodes in CAL technology
- Highly reliable spring contacts for electrical connections
- UL recognised file no. E63532

Typical Applications

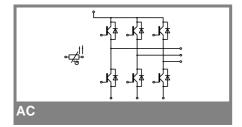
- Inverter up to 6,3 kVA
- Typical motor power 4,0 kW

Remarks

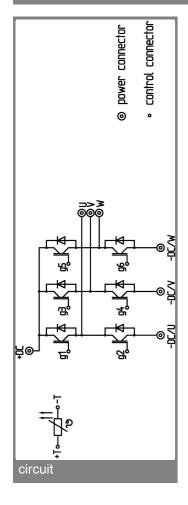
 Case temperature limited to T_C = 125 °C max.

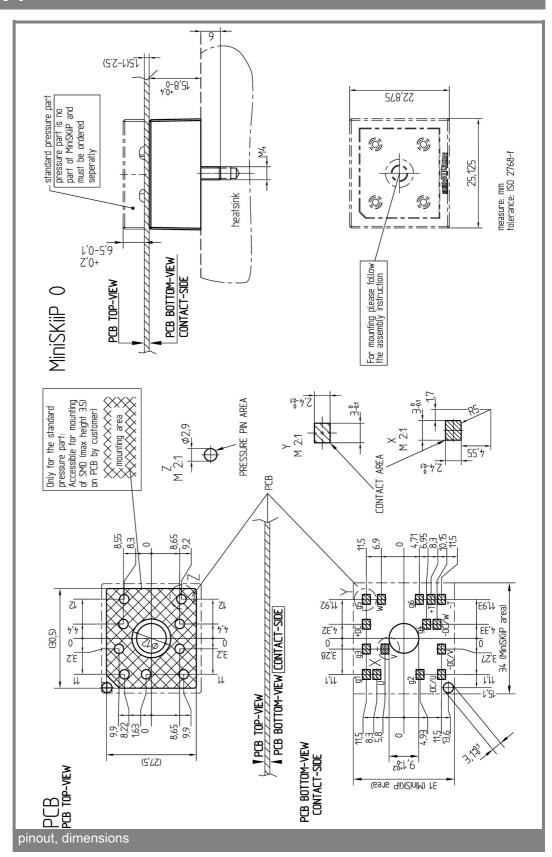
Absolute	Maximum Ratings	Γ _s = 25 °C, unless otherwise specified					
Symbol	Conditions	Values	Units				
IGBT - Inverter							
V_{CES}		600	V				
I _C	T _s = 25 (70) °C		Α				
I _{CRM}	$T_s = 25 (70) ^{\circ}C, t_p \le 1 \text{ms}$		Α				
V_{GES}	·	± 20	V				
T _j		- 40 + 175	°C				
Diode - Inverter							
I _F	T _s = 25 (70) °C		Α				
I _{FRM}	$T_s = 25 (70) ^{\circ}C, t_p \le 1 \text{ms}$		Α				
T _j		- 40 + 175	°C				
I _{tRMS}	per power terminal (20 A / spring)	40	Α				
T _{stg}	$T_{op} \le T_{stg}$	- 40 + 125	°C				
V _{isol}	AC, 1 min.	2500	V				

Characteristics		T _s = 25 °C, unless otherwise specified							
Symbol	Conditions	min.	typ.	max.	Units				
IGBT - Inverter									
V_{CEsat}	$I_C = 20 \text{ A}, T_i = 25 (125) ^{\circ}\text{C}$		1,45 (1,7)	1,9 (2,1)	V				
V _{GE(th)}	$V_{GE} = V_{CE}$, $I_C = 0.5 \text{ mA}$		5,8		V				
V _{CE(TO)}	T _i = 25 (150) °C		0,9 (0,85)	1 (0,9)	V				
r _T	T _j = 25 (150) °C		28 (43)	45 (60)	mΩ				
C _{ies}	$V_{CE} = 25 \text{ V}, V_{GE} = 0 \text{ V}, f = 1 \text{ MHz}$		-		nF				
C _{oes}	$V_{CE} = 25 \text{ V}, V_{GE} = 0 \text{ V}, f = 1 \text{ MHz}$		-		nF				
C _{res}	$V_{CE} = 25 \text{ V}, V_{GE} = 0 \text{ V}, f = 1 \text{ MHz}$		-		nF				
$R_{th(j-s)}$	per IGBT		1,62		K/W				
t _{d(on)}	under following conditions		-		ns				
t _r `´	$V_{CC} = 300 \text{ V}, V_{GE} = \pm 15 \text{ V}$		-		ns				
t _{d(off)}	I _C = 20 A, T _i = 125 °C		-		ns				
t _f	$R_{Gon} = R_{Goff} = 30 \Omega$		-		ns				
E _{on}	inductive load		0,5		mJ				
E _{off}			0,9		mJ				
Diode - Inverter									
$V_F = V_{EC}$	I _F = 20 A, T _i = 25 (125) °C		1,4 (1,4)	1,6	V				
V _(TO)	T _i = 25 (150) °C		1,03 (0,85)		V				
r _T	T _i = 25 (150) °C		20 (28)		mΩ				
$R_{th(j-s)}$	per diode		2,45		K/W				
I _{RRM}	under following conditions		-		Α				
Q_{rr}	I _F = 20 A, V _R = 300 V		-		μC				
E _{rr}	V _{GE} = 0 V, T _i = 125 °C				mJ				
	di _F /dt = 1350 A/μs								
Temperature Sensor									
R _{ts}	3 %, T _r = 25 (100) °C		1000(1670)		Ω				
Mechanical Data									
m			35		g				
M_s	Mounting torque	2		2,5	Nm				



SKiiP 04AC066V1





This is an electrostatic discharge sensitive device (ESDS), international standard IEC 60747-1, Chapter IX.

This technical information specifies semiconductor devices but promises no characteristics. No warranty or guarantee expressed or implied is made regarding delivery, performance or suitability.