MA4SW101-287T



Surface Mount Monolithic PIN Diode Switches 50 MHz-4 GHz

M/A-COM Products
Final Release - Rev. 2.01

Features

- Low Cost/High Volume
- Broadband Performance 50 MHz 4 GHz
- Low Insertion Loss/ High Isolation
- Low Distortion
- Available in Tape & Reel

Description

Using M/A-COM's HMIC monolithic technology, M/ACOM has developed a family of broadband PIN diode MMIC switches packaged in popular, industry standard surface mount packages. The MA4SW101-287T is an SPST SOT- 23 packaged switch utilizing two PIN diodes in a seriesshunt configuration.

These switches offer broadband (50 MHz-4 GHz) performance, fast switching speed and low distortion. The switches have been designed for low cost, high volume applications. These switches are available for tape and reel insertion.

Ordering Information

Part Number	Package	
MA4SW101-287T	Plastic SOT-23	

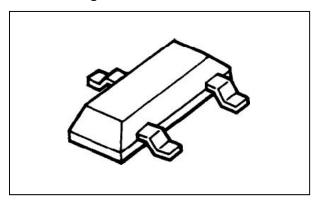
Typical Performance: $Z_0 = 50\Omega$, I bias= +/- 20mA

Parameter	Units	Typical 25°C
Frequency	MHz	2000
Insertion Loss	dB	0.30
Isolation	dB	36
Return Loss	dB	21

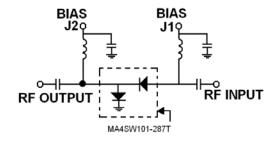
Absolute Maximum Ratings

Parameter	Absolute Maximum		
Operating Temperature	-65°C to +85°C		
Storage Temperature	-65°C to +125°C		
Applied DC Voltage	50V		
Power Dissipation @+25°C	50 mW max		
Incident Power @+25°C	100 mW max		

Product Image



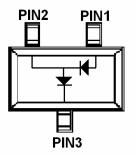
Schematic and Bias Connections



Truth Table

Control Level (DC Current) at	Condition of Switch	
J2	RF in to RF out	
- 20 mA	Loss State	
+20 mA	Isolation	

TOP View



- ADVANCED: Data Sheets contain information regarding a product M/A-COM is considering for development. Performance is based on target specifications, simulated results, and/or prototype measurements. Commitment to develop is not quaranteed.
- measurements. Commitment to develop is not guaranteed.

 PRELIMINARY: Data Sheets contain information regarding a product M/A-COM has under development. Performance is based on engineering tests. Specifications are typical. Mechanical outline has been fixed. Engineering samples and/or test data may be available. Commitment to produce in volume is not guaranteed.
- North America Tel: 800.366.2266 / Fax: 978.366.2266
- Europe Tel: 44.1908.574.200 / Fax: 44.1908.574.300
- Asia/Pacific Tel: 81.44.844.8296 / Fax: 81.44.844.8298
 Visit www.macom.com for additional data sheets and product information.

M/A-COM Inc. and its affiliates reserve the right to make changes to the product(s) or information contained herein without notice.

MA4SW101-287T



Surface Mount Monolithic PIN Diode Switches 50 MHz-4 GHz

M/A-COM Products Final Release - Rev. 2.01

Electrical Specifications at +25°C

			MA4SW101-287T		
Parameter ¹	Frequency	Min.	Тур.	Max	Units
	50MHz	-	0.3	0.4	dB
	1 GHz	-	0.3	0.5	dB
Insertion Loss	2 GHz	-	0.3	0.5	dB
	3 GHz	-	0.4	-	dB
	4 GHz	-	0.5	-	dB
	50MHz	60	70	-	dB
	1 GHz	40	46	-	dB
Isolation	2 GHz	30	36	-	dB
	3 GHz	-	30	-	dB
	4 GHz	-	26	-	dB
	50MHz	25	28	-	dB
	1 GHz	20	23	-	dB
Input Return Loss	2 GHz	17	21	-	dB
	3 GHz	-	18	-	dB
	4 GHz	-	15	-	dB
Voltage Rating ²	-	50	-	-	Volts
Second Harmonic Distortion @ 0dBm	1 GHz	-	75	-	dBc
Third Harmonic Distortion @ 0dBm	1 GHz	-	90	-	dBc
Switching Speed		-	50	-	nsec
Signal Compression @ 100mW	1 GHz	-	0.1	-	dB

Notes:

- Parameters (except for voltage rating) are specified with \pm -20mA at all output ports in 50 Ω microstrip test fixture.
- Reverse current will not exceed 10 μ A at the rated voltage.

[•] North America Tel: 800.366.2266 / Fax: 978.366.2266

Europe Tel: 44.1908.574.200 / Fax: 44.1908.574.300

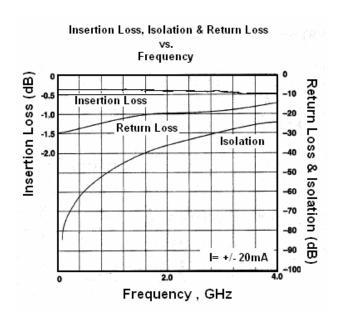
Asia/Pacific Tel: 81.44.844.8296 / Fax: 81.44.844.8298 Visit www.macom.com for additional data sheets and product information.

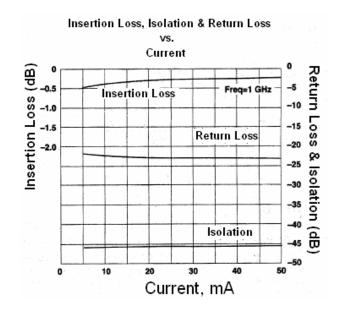


Surface Mount Monolithic PIN Diode Switches 50 MHz-4 GHz

M/A-COM Products
Final Release - Rev. 2.01

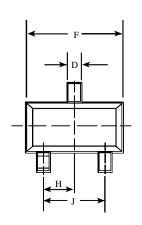
Typical Performance Curves at +25°C

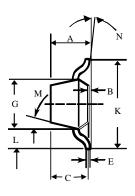




Case Styles

SOT-23 Case Style 287





SOT-23 (Case Style 287)

	INCHES		MILLIMETERS		
DIM.	MIN.	MAX.	MIN.	MAX.	
Α	_	0.048	_	1.22	
В	_	0.008	_	0.20	
С	_	0.040	_	1.00	
D	0.013	0.020	0.35	0.50	
Е	0.003	0.006	80.0	0.15	
F	0.110	0.119	2.80	3.00	
G	0.047	0.056	1.20	1.40	
Н	0.037 typical		0.95 typical		
J	0.075 typical		1.90 typical		
K	_	0.103	_	2.60	
L	_	0.024	_	0.60	
DIM.	GRADIENT				
М	10° max.1				
N	2°30°				

Note: 1. Applicable on all sides

measurements. Commitment to develop is not guaranteed. PRELIMINARY: Data Sheets contain information regarding a product M/A-COM has under development. Performance is based on engineering tests. Specifications are typical. Mechanical outline has been fixed. Engineering samples and/or test data may be available. Commitment to produce in volume is not guaranteed.

- North America Tel: 800.366.2266 / Fax: 978.366.2266
- Europe Tel: 44.1908.574.200 / Fax: 44.1908.574.300
- Asia/Pacific Tel: 81.44.844.8296 / Fax: 81.44.844.8298
 Visit www.macom.com for additional data sheets and product information.

M/A-COM Inc. and its affiliates reserve the right to make changes to the product(s) or information contained herein without notice.

ADVANCED: Data Sheets contain information regarding a product M/A-COM is considering for development. Performance is based on target specifications, simulated results, and/or prototype measurements. Commitment to develop is not quaranteed.

MA4SW101-287T



Surface Mount Monolithic PIN Diode Switches 50 MHz-4 GHz

M/A-COM Products
Final Release - Rev. 2.01

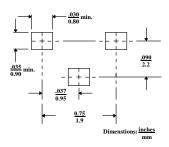
Mounting Information

The illustration indicates the recommended mounting pad c o n f i g u r a t i o n f o r t h e S O T - 2 3 , package. Solder paste containing flux should be screened onto the pads to a thickness of 0.005- 0.007 inches. The plastic package is placed in position, firmly adhering to the solder paste.

Permanent attachment is performed by a reflow soldering procedure during which the tab temperature does not exceed +275 $^{\circ}$ C and the body temperature does not exceed +250 $^{\circ}$ C.

Please refer to Application Note M538 for surface mounting instructions.

SOT-23



[•] Europe Tel: 44.1908.574.200 / Fax: 44.1908.574.300

Asia/Pacific Tel: 81.44.844.8296 / Fax: 81.44.844.8298
 Visit www.macom.com for additional data sheets and product information.