

Electronics

High IIP3 PIN Diode Variable Attenuator 0.80-1.0 GHz

Features

- Bandwidth: 0.80 GHz to 1.0 GHz
- 1.0 dB Insertion Loss, Typical
- 12 dB Return Loss, Typical
- 25 dB Attenuation, Typical
- 50 dBm Input IP3, Typical (1MHz Offset, @+0dBm Pinc)
- 0-3.0 Volts Control Voltage @3.3mA Typical
- RoHs Compliant

Extra Features

- Covers the following Bands:
 - GSM
 - AMPS
- Usable Bandwidth: 0.60 GHz to 1.20 GHz
- 1.5 dB Insertion Loss, Typical
- 1.8:1 VSWR, Typical
- 18.5 dB Attenuation, Typical

Description and Applications

MA-COM's MA4VAT907-1061T is a HMIC PIN Diode Variable Attenuator which utilizes an integrated 90 degree 3dB hybrid with a pair of Silicon PIN Diodes to perform the required attenuation function as D.C. Voltage (Current) is applied.

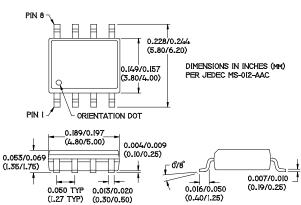
This device operates from 0 to 2.77Volts at 3.0mA typical control current for maximum attenuation. The user can add external biasing resistors to the bias ports for higher voltage requirements as required.

M/A-COM's MA4VAT907-1061T PIN Diode Variable Attenuator is designed for AGC Circuit Applications requiring:

Lower Insertion Loss

1

- Lower distortion through attenuation
- Larger dynamic range for wide spread spectrum applications



SOIC-8 PIN Configuration (Topview)

PIN	Function	Comments		
1	DC1			
2	GND			
3	GND			
4	RFin/out	Symetrical as RF Input/Ouput		
5	RFout/in	Symetrical as RF Input/Ouput		
6	GND			
7	GND			
8	DC2			

Absolute Maximum Ratings @ +25 °C

Parameter	Maximum Ratings				
Operating Temperature	-40 °C to +85 °C				
Storage Temperature	-65 °C to +150 °C				
Junction Temperature	+175 °C				
RF C.W. Incident Power	+33 dBm C.W.				
Reversed Current @ -30 V	50nA				
Control Current	50 mA per Diode				

Notes:

1. All the above values are at +25 $^\circ\text{C},$ unless otherwise noted.

2. Exceeding these limits may cause permanent damage.

M/A-COM Inc. and its affiliates reserve the right to make changes to the product(s) or information contained herein without notice. M/A-COM makes no warranty, representation or guarantee regarding the suitability of its products for any particular purpose, nor does M/A-COM assume any liability whatsoever arising out of the use or application of any product(s) or information.

- North America Tel: 800.366.2266 / Fax: 978.366.2266
- Europe Tel: 44.1908.574.200 / Fax: 44.1908.574.300
- Asia/Pacific Tel: 81.44.844.8296 / Fax: 81.44.844.8298

Visit www.macom.com for additional data sheets and product information.



MA4VAT907-1061T V3



High IIP3 PIN Diode Variable Attenuator 0.80-1.0 GHz



Electrical Specifications @ +25 °C

Parameter	Frequency Band	Unit	Min	Тур	Мах				
Low Loss RF Parameter (Pin = +10 dBm, except for P1dB, & IP3)									
Insertion Loss	0.80 GHz—1.00 GHz	dB	-	1.0	1.2				
Input Return Loss		dB	11	12	-				
Output Return Loss		dB	11	12	-				
P1dB		dBm	30	-	-				
Input IP3		dBm	45	49	-				
Control Voltage		V	-	0 V @ OuA	-				
Maximum Attenuation RF Parameter (Pi	n = +10 dBm, except fo	or P1dB, & IP3	3)						
Maximum Attenuation	0.80 GHz—1.00 GHz	dB	18.5	24	-				
Input Return Loss @ Max Attenuation		dB	15	21	-				
Output Return Loss @ Max Attenuation		dB	15	21	-				
Input IP3		dBm	36	39	-				
Control Voltage @ Max Attenuation		V	-	3.0 V @ 3.35 mA	-				

Typical RF Performance Over Industry Designated RF Frequency Bands

Band		Freq	I. Loss	Att.	R. Loss	IIP3	Phase -Relative-
		(MHz)	(dB)	(dB)	(dB)	(dBm)	(Degree)
AMPS	RX	824-849	0.9	22	12	50	-15°
	тх	869-894	0.9	22	12	50	
		-					
GSM	RX	880-915	1.2	20	11	50	-20°
	тх	925-960	1.2	20	11	50	-

Notes:

1. All are typical values only.

2. Relative phase is the measured Insertion Phase difference between Insertion Loss and 15 dB Attenuation. (Please refer to the plots below)

2

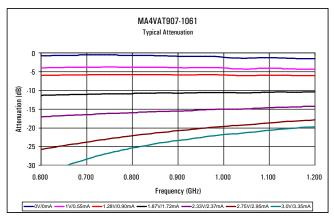
- M/A-COM Inc. and its affiliates reserve the right to make changes to the product(s) or information contained herein without notice. M/A-COM makes no warranty, representation or guarantee regarding the suitability of its products for any particular purpose, nor does M/A-COM assume any liability whatsoever arising out of the use or application of any product(s) or information.
- North America Tel: 800.366.2266 / Fax: 978.366.2266
- Europe Tel: 44.1908.574.200 / Fax: 44.1908.574.300
- Asia/Pacific Tel: 81.44.844.8296 / Fax: 81.44.844.8298



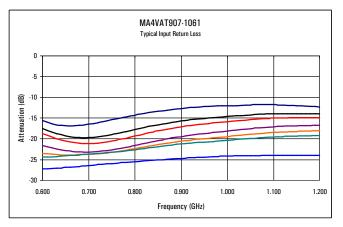
High IIP3 PIN Diode Variable Attenuator 0.80-1.0 GHz

Plots of Typical RF Characteristics @ +25 °C

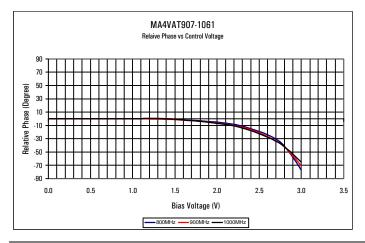
Typical Insertion Loss & Attenuation Plot



Typical Return Loss @ All Attenuation Levels Plot

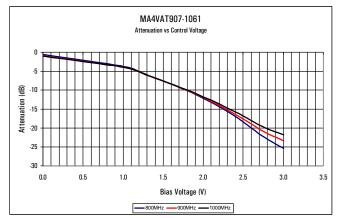


Typical Relative Phase Shift Per Attenuation (Voltage) Plot

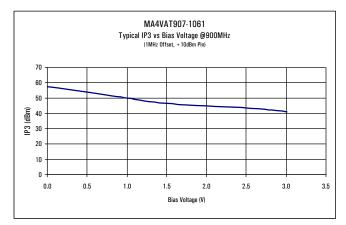


M/A-COM Inc. and its affiliates reserve the right to make changes to the product(s) or information contained herein without notice. M/A-COM makes no warranty, representation or guarantee regarding the suitability of its products for any particular purpose, nor does M/A-COM assume any liability whatsoever arising out of the use or application of any product(s) or information.

Typical Attenuation vs Voltage



Typical IIP3 vs Attenuation Plot



For Reference ONLY:

- Insertion Loss = 0.00 V @ 0.00 mA
- 5dB Attenuation = 1.30 V @ 0.95 mA
- 10dB Attenuation = 1.94 V @ 1.78 mA
 - 15dB Attenuation = 2.36 V @ 2.42 mA
- 20dB Anttenuation = 2.67 V @ 2.90 mA
- Max Attenuation = 2.77 V @ 3.00 mA
- North America Tel: 800.366.2266 / Fax: 978.366.2266
- **Europe** Tel: 44.1908.574.200 / Fax: 44.1908.574.300
- Asia/Pacific Tel: 81.44.844.8296 / Fax: 81.44.844.8298

Visit www.macom.com for additional data sheets and product information.

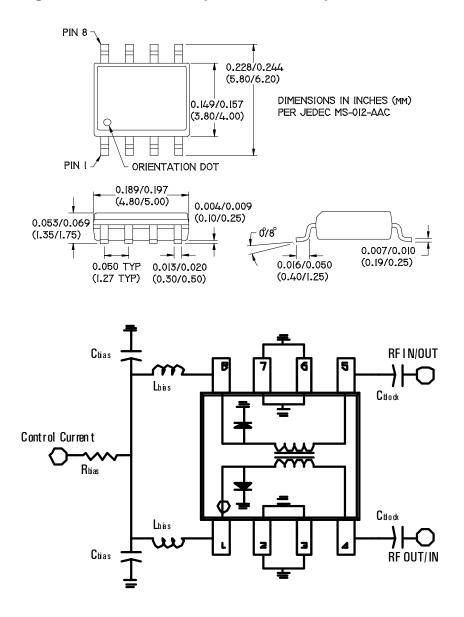








Package PIN Designation, External Components, and Equivalent Circuit



External Bias Components

Rbias= 680 Ohms (3.0 V @ 3.5 mA) Lbias= 150 nH Cbias =100 pF Cblock =100 pF

4

- M/A-COM Inc. and its affiliates reserve the right to make changes to the product(s) or information contained herein without notice. M/A-COM makes no warranty, representation or guarantee regarding the suitability of its products for any particular purpose, nor does M/A-COM assume any liability whatsoever arising out of the use or application of any product(s) or information.
- North America Tel: 800.366.2266 / Fax: 978.366.2266
- Europe Tel: 44.1908.574.200 / Fax: 44.1908.574.300
- Asia/Pacific Tel: 81.44.844.8296 / Fax: 81.44.844.8298