ADSL Magnetics



- Designed to comply with the requirements of UL1950 and EN60950 to provide a supplementary insulation barrier with a working voltage of 250V
- Minimum interwinding breakdown voltage of 1500 Vrms
- Minimum interwinding breakdown voltage of 600 Vrms between pin 9 and 10 for 1 minute
- Operating and storage temperature range: -40° to +85° C
- Meets IEC 695, 2-2 flammability requirements
- PWB Process Capability: standard printed wiring board assembly techniques, total-immersion cleaning
- Reliability testing: shock, vibration, temperature cycling, temperature humidity bias

Part Number	Turns Ratio ±2%	Inductance¹ µH ±10%	Leakage Inductance² µH max	DCR Ω max	
	Chip : Line	Line Side	Chip Side	Chip Side	Line Side
S560-6600-EK	1 : 2.2	800	5	3.3	2.5

ELECTRICAL SPECIFICATIONS AT 25° C

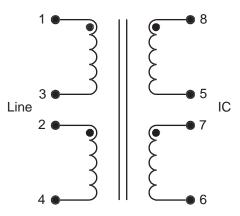
All measurements are made with pins 2 and 4 connected and pins 1 and 9 connected

1. Inductance measured at 10 kHz, 0.1 Vac

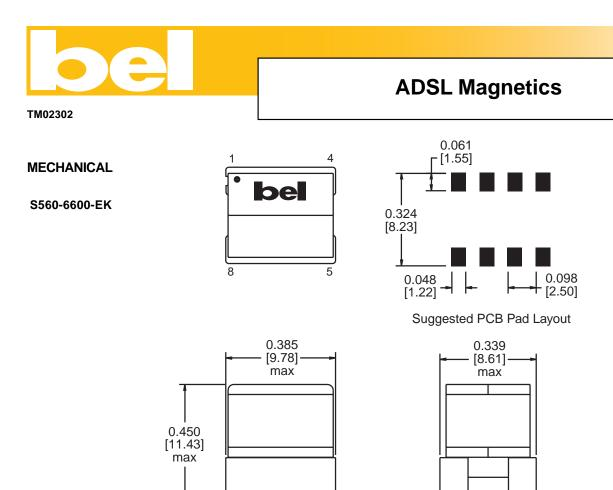
2. Measured at 100 kHz, 0.1 Vac

SCHEMATIC

S560-6600-EK




©2002 Bel Fuse Inc. Specifications subject to change without notice. 04.02



Dimensions are in inches [millimeters]. Standard dimension tolerance is ± 0.005 [0.13] unless otherwise noted.

0.024

[0.61]



0.098

[2.50]

User Feed Direction

Orientation of Component Inside Pocket

CORPORATE

Bel Fuse Inc. 206 Van Vorst Street Jersey City, NJ 07302 Tel 201-432-0463 Fax 201-432-9542 www.belfuse.com

Tape and Reel Packaging

24 mm wide by 16 mm pitch; 13 inch OD, 4 inch ID 300 components per reel, maximum Meets ANSI/EIA 481-2 Carrier Tape Standards

0.227 [5.77] **_**

0.299

[7.59]

FAR EAST

Bel Fuse Ltd. 8F / 8 Luk Hop Street San Po Kong Kowloon, Hong Kong Tel 852-2328-5515 Fax 852-2352-3706 www.belfuse.com ©2002 Bel Fuse Inc. Specifications subject to change without notice. 04.02

EUROPE

Bel Fuse Europe Ltd. Preston Technology Management Centre Marsh Lane, Suite G7, Preston Lancashire, PR1 8UD, U.K. Tel 44-1772-556601 Fax 44-1772-888366 www.belfuse.com