

BUL7216

HIGH VOLTAGE FAST-SWITCHING NPN POWER TRANSISTOR

Features

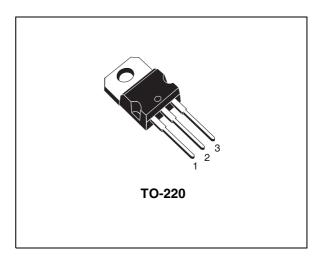
- **HIGH VOLTAGE CAPABILITY**
- LOW SPREAD OF DYNAMIC PARAMETERS
- MINIMUM LOT-TO-LOT SPREAD FOR RELIABLE OPERATION
- VERY HIGH SWITCHING SPEED

Applications

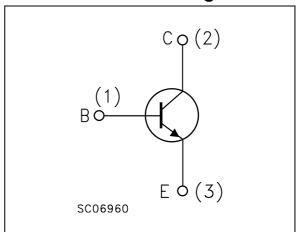
■ ELECTRONIC BALLASTS FOR FLUORESCENT LIGHTING (277V PUSH-PULL AND 347V HALF BRIDGE TOPOLOGIES)

Description

The BUL7216 is a new device manufactured using Diffused Collector technology to enhance switching speeds and tight h_{FE} while maintaining the wide RBSOA.



Internal Schematic Diagram



Order Codes

Part Number	Marking	Package	Packing
BUL7216	BUL7216	TO-220	TUBE

1 Absolute Maximum Ratings

Table 1. Absolute Maximum Rating

Symbol	Parameter	Value	Unit
V _{CES}	Collector-Emitter Voltage (V _{BE} = 0)	1600	V
V _{CEO}	Collector-Emitter Voltage (I _B = 0)	700	V
V_{EBO}	Emitter-Base Voltage (I _C = 0)	12	٧
I _C	Collector Current	3	Α
I _{CM}	Collector Peak Current (t _P < 5ms)	6	Α
I _B	Base Current	1	Α
I _{BM}	Base Peak Current (t _P < 5ms)	1.5	Α
P _{tot}	Total dissipation at T _c = 25°C	80	W
T _{stg}	Storage Temperature	-65 to 150	°C
TJ	Max. Operating Junction Temperature	150	°C

Table 2. Thermal Data

Symbol	Parameter	Value	Unit	
R _{thJ-case}	Thermal Resistance Junction-Case	Max	1.56	°C/W

BUL7216 2 Electrical Characteristics

2 Electrical Characteristics

Table 3. Electrical Characteristics ($T_{CASE} = 25^{\circ}C$; unless otherwise specified)

Symbol	Parameter	Test Co	onditions	Min.	Тур.	Max.	Unit
I _{CES}	Collector Cut-off Current	V _{CE} = 1600 V				0.1	mA
	$(V_{BE} = 0)$	V _{CE} = 1600 V	T _C = 125°C			0.5	mA
I _{CEO}	Collector Cut-off Current $(I_B = 0)$	V _{CE} = 680 V				0.1	mA
I _{CBO}	Collector Cut-off Current	V _{CB} = 1600 V				0.1	mA
	$(I_E = 0)$	V _{CB} = 1600 V	$T_C = 125^{\circ}C$			0.5	mA
I _{EBO}	Emitter Cut-off Current (I _C = 0)	V _{EB} = 12 V				1	mA
V _{(BR)CEO} Note: 1	Collector-Emitter Breakdown Voltage (I _B = 0)	I _C = 1 mA	L = 125 mH	700			V
V _{(BR)EBO} Note: 1	Emitter-Base Breakdown Voltage (I _C = 0)	I _E = 1 mA		12			V
V _{(BR)CES}	Collector-Emitter Breakdown Voltage (V _{BE} = 0)	I _C = 0.1 mA		1600			V
V _{CE(sat)}	Collector-Emitter Saturation	I _C = 0.25 A	I _B = 25 mA			1	V
Note: 1	Voltage	I _C = 0.5 A	$I_B = 50 \text{ mA}$			1.5	V
		$I_C = 0.8 A$	$I_B = 80 \text{ mA}$			3	V
V _{BE(sat)}	Base-Emitter Saturation Voltage	I _C = 0.5A	I _B = 100 mA			1	V
Note: 1		I _C = 1A	$I_B = 100 \text{ mA}$			1.1	V
		I _C = 2A	$I_B = 400 \text{ mA}$			1.2	V
h _{FE}	DC Current Gain	I _C = 0.5 A	V _{CE} = 1 V	7		18	
Note: 1		I _C = 0.5 A	$V_{CE} = 3 V$	16		35	
		I _C = 2 A	$V_{CE} = 5 V$	4		11	
		I _C = 1 A	$V_{CE} = 10 \text{ V}$	19			
	RESISTIVE LOAD	I _C = 0.5 A	V _{CC} = 125 V				
t _s	Storage Time	I _{B1} = 50 mA	$I_{B2} = -0.5 A$			0.9	μs
t _f	Fall Time	P.W. = 300 μs	D.C. = 2 %			0.35	μs
		(see figure 9)					
	RESISTIVE LOAD	I _C = 0.5 A	V _{CC} = 125 V				
t _d	Delay Time	I _{B1} = 50 mA	$I_{B2} = -0.5 A$			0.3	μs
t _r	Rise Time	P.W. = 300 μs	D.C. = 2 %			1.1	μs
		(see figure 9)					
E _{a/r}	Repetitive Avalanche Energy	L = 2 mH	C = 1.8 nF	8			mJ
		$V_{BE(off)} = -5 V$	(see figure 8)				

Note: 1 Pulsed duration = 300 μ s, duty cycle \leq 1.5%.

5//

2 Electrical Characteristics BUL7216

2.1 Typical Characteristics

Figure 1. DC Current Gain

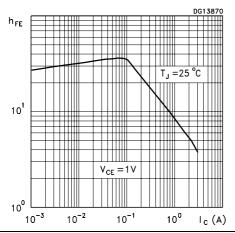


Figure 2. DC Current Gain

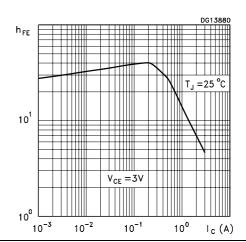


Figure 3. Collector- Emitter Saturation Voltage

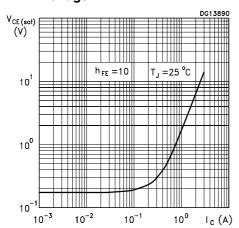


Figure 4. Base-Emitter Saturation Voltage

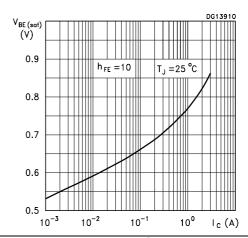


Figure 5. Resistive Load Switching Time

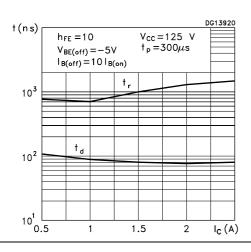
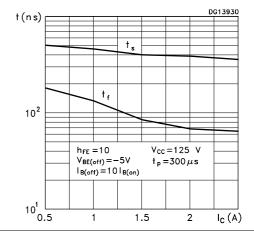
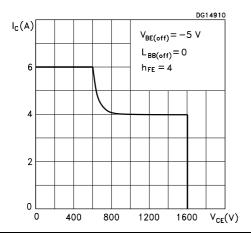


Figure 6. Resistive Load Switching Time



BUL7216 2 Electrical Characteristics

Figure 7. Reverse Bised Safe Operating Area



3 Test Circuits BUL7216

3 Test Circuits

Figure 8. Energy Rating Test Circuit

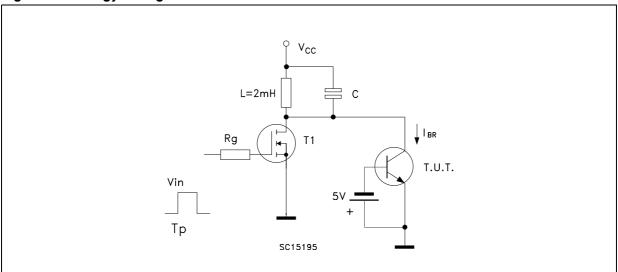
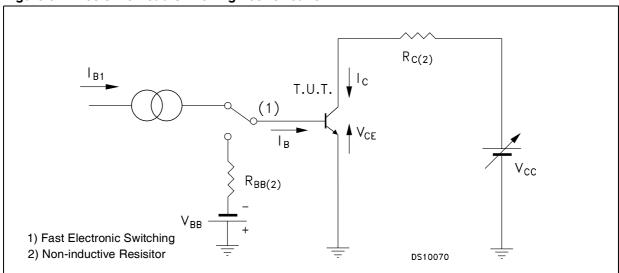


Figure 9. Resistive Load Switching Test Circuits



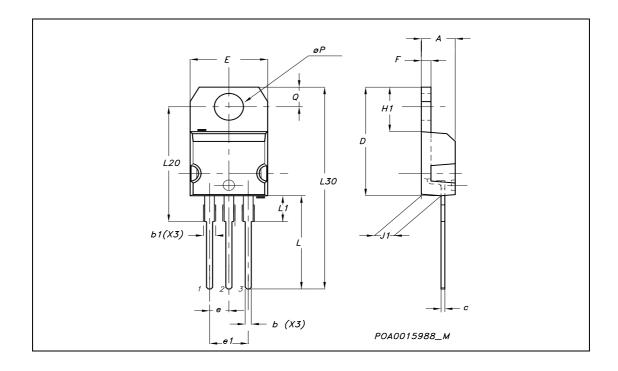
4 Package Mechanical Data

In order to meet environmental requirements, ST offers these devices in ECOPACK® packages. These packages have a Lead-free second level interconnect . The category of second level interconnect is marked on the package and on the inner box label, in compliance with JEDEC Standard JESD97. The maximum ratings related to soldering conditions are also marked on the inner box label. ECOPACK is an ST trademark. ECOPACK specifications are available at: www.st.com

5//

TO-220 MECHANICAL DATA

DIM.	mm.			inch			
DIIVI.	MIN.	TYP	MAX.	MIN.	TYP.	MAX.	
Α	4.40		4.60	0.173		0.181	
b	0.61		0.88	0.024		0.034	
b1	1.15		1.70	0.045		0.066	
С	0.49		0.70	0.019		0.027	
D	15.25		15.75	0.60		0.620	
E	10		10.40	0.393		0.409	
е	2.40		2.70	0.094		0.106	
e1	4.95		5.15	0.194		0.202	
F	1.23		1.32	0.048		0.052	
H1	6.20		6.60	0.244		0.256	
J1	2.40		2.72	0.094		0.107	
L	13		14	0.511		0.551	
L1	3.50		3.93	0.137		0.154	
L20		16.40			0.645		
L30		28.90			1.137		
øΡ	3.75		3.85	0.147		0.151	
Q	2.65		2.95	0.104		0.116	



BUL7216 5 Revision History

5 Revision History

Date	Revision	Changes
17-Jan-2006	1	Initial Relase

5//

5 Revision History

Information furnished is believed to be accurate and reliable. However, STMicroelectronics assumes no responsibility for the consequences of use of such information nor for any infringement of patents or other rights of third parties which may result from its use. No license is granted by implication or otherwise under any patent or patent rights of STMicroelectronics. Specifications mentioned in this publication are subject to change without notice. This publication supersedes and replaces all information previously supplied. STMicroelectronics products are not authorized for use as critical components in life support devices or systems without express written approval of STMicroelectronics.

The ST logo is a registered trademark of STMicroelectronics. All other names are the property of their respective owners

© 2006 STMicroelectronics - All rights reserved

STMicroelectronics group of companies

Australia - Belgium - Brazil - Canada - China - Czech Republic - Finland - France - Germany - Hong Kong - India - Israel - Italy - Japan - Malaysia - Malta - Morocco - Singapore - Spain - Sweden - Switzerland - United Kingdom - United States of America

www.st.com

