LTR	REVISION	DATE	APPD
С	100305-SAR12: ADDED LEDTX DATA	10-05-05	RM

Features:

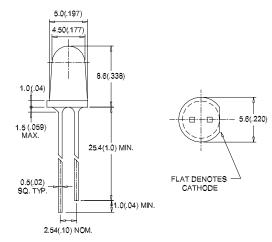
- 1. Chip material: InGaN / SiC
- 2. Emitted color : Ultra Violet
- 3. Lens Appearance : Water Clear
- 4. This product doesn't contain restricion substance, compliance ROHS standard.

1.)	RADIANT INTENSITY µW/sr (typ)
	69065

2.)	PURITY (%) typ
	99

3.)	CHROMATICITY COORDINATES				
	Х	0.171			
	Y	0.006			

Package dimensions:



Notes:

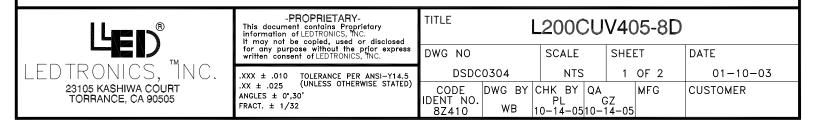
- 1. All dimensions are in millimeters (inches).
- Tolerance is ± 0.25mm (0.01") unless otherwise specified.
 Lead spacing is measured where the leads emerge from the package
- 4. Specifications are subject to change without notice.



Absolute maximum ratings(Ta=25°C)

Parameter	Symbol	Rating	Unit
Power Dissipation	Pd	120	mW
Forward Current	I _F	30	mA
Peak Forward Current*1	I _{FP}	150	mA
Reverse Voltage	V _R	5	V
Operating Temperature	Topr	-40°C~80°C	°C
Storage Temperature	Tstg	-40°C~80°C	°C
Soldering Temperature	Tsol	260°C (for 5 seconds)	°C

*1Condition for Ifp is pulse of 1/10 duty and 0.1msec width.



Parameter	Symbol	Condition	Min.	Тур.	Max.	Unit
Forward Voltage	V _F	I _F =20mA	-	3.5	4.0	V
Luminous Intensity	lv	I _F =20mA	-	100	-	mcd
Reverse Current	I _R	V _R =5V	-	-	100	uA
Peak Wave Length	λρ	I _F =20mA	-	408	-	nm
Dominant Wave Length	λd	I _F =20mA	-	425	-	nm
Spectral LineHalf-width	Δλ	I _F =20mA	-	17	-	nm
Viewing Angle	2 _{01/2}	I _F =20mA	5	8	11	deg

Typical electro-optical characteristics curves

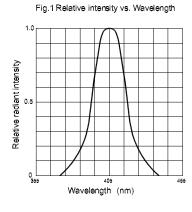
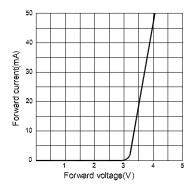

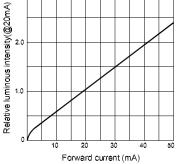


Fig.3 Forward current vs. Forward voltage

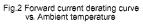


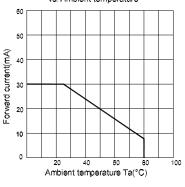


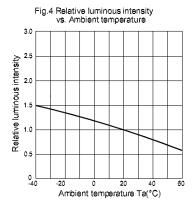


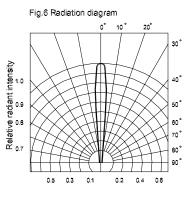


-PROPRIETARY- This document contains Proprietary Information of LEDTRONCS, TNC. It may not be copied, used or disclosed	TITLE L200CUV405-8D SPECTRAL CURVES						
for any purpose without the prior express written consent of LEDTRONICS, "INC.	DWG NO		SCALE		SHEI	ET	DATE
.XXX ± .010 TOLERANCE PER ANSI-Y14.5	DSDC0304-A		1:	1:1		OF 2	01-10-03
.XX \pm .025 (UNLESS OTHERWISE STATED) ANGLES \pm 0°,30'		DWG BY	CHK BY	QA		MNFG	CUSTOMER
FRACT. ± 1/32	IDENT NO. 8Z410	WB					

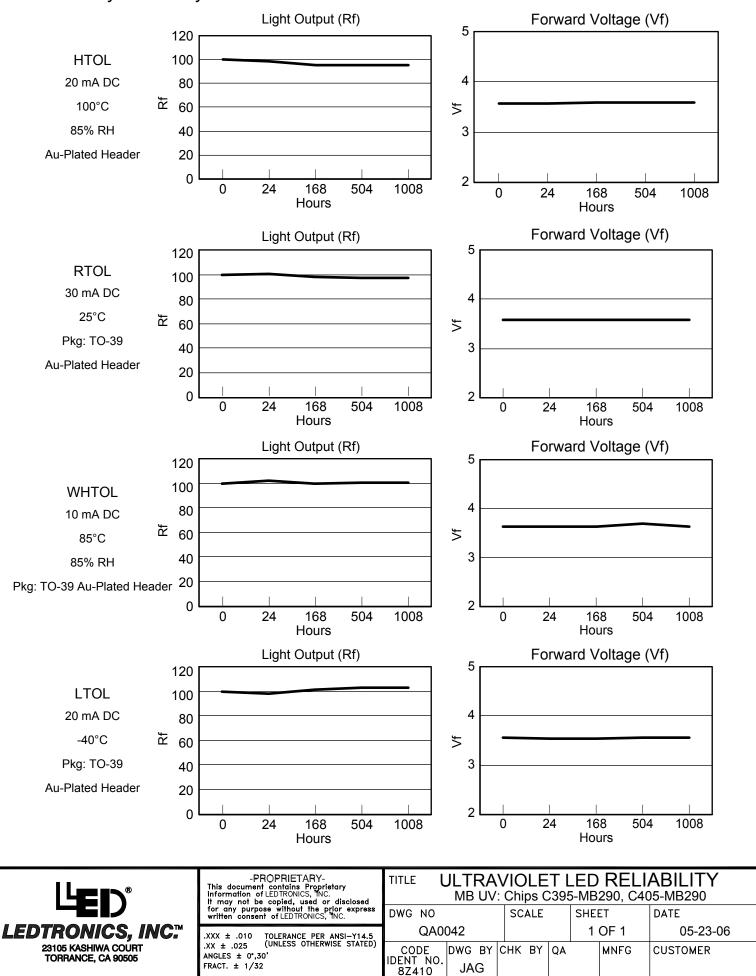








Reliability Summary: MB UV



		LTR	REVISION	DATE	APPD
		- RELEAS	ED	03-10-00	JCH
	INSPECTORS A PERSONS VIEW ULTRAVIOLET I WEAR PROPER EYEWEAR	EDURE ND OTHER VING LIGHT MUST PROTECTIVE	AFETY		
	WILLSON UV GL PART # F Image: Constraint of the second s	ION es intense UV light. during operation of	NORMAL SUNGLAS PROTECT YOU FRO DAMAGE.	OM UV LIGHT	
	 device. This can be harmful to the experiod due to the intense UV light. If viewing the UV light is necessary, filtered glasses to avoid damage by the UV LED in your product might please affix a caution label to your product direct eye exposure to Keep out of reach of chil 	please use UV the UV light. be viewed directly, roduct to that effect. o UV light.	YOU MUST USE GLASSES	THE APPROV	ED UV
CERTIFICATION A	RSONS WHO HAVE C RE TO VIEW THIS PI	RODUCT		=	
LEDTRONICS	-PROPRIETARY-	TITLE			
LEDTRONICS, INC. 23105 KASHIWA COURT TORRANCE, CA 90505	This document contains Proprietary information of LEDTRONICS, IÑC. It may not be copied, used or disclosed for any purpose without the prior express written consent of LEDTRONICS, IÑC.		SCALE SHEET NTS 1 OF CHK BY QA CG 08-09-00 MFG RA 12-01-00	DATE 03-10-00 CUSTOMER	