SurgX® ESD Suppressors **Surface Mount Transient Voltage Suppressors**

SOT23ESD-A

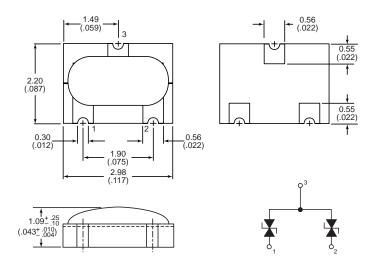
A Unique Approach to ESD Protection

SurgX® suppressors by Bussmann provide electrostatic discharge (ESD) protection in mobile communications, data processing, and many other electronic applications. They are ideally suited for low voltage, high data rate microprocessor-based circuits. The SurgX products utilize unique polymer-based materials for the suppression of the fast transient voltages caused by ESD, in conformance with IEC 61000-4-2 and MIL-STD-883C.

Features:

- Ultra-low Capacitance & Leakage Current
- · Fast Response Time
- Withstands up to 15kV @ 45A ESD Pulse
- Bidirectional

Dimensional Data

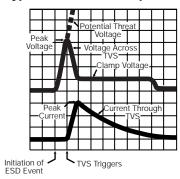


Electrical Characteristics

Continuous Operating Voltage		24V maximum	
Clamping Voltage ^{1,2}	40V ty	40V typical, 60V maximum	
Peak Voltage ¹	150V typ	ical, 300V maximum	
Capacitance ³		1pF typical	
Leakage Current ⁴		100nA max	
Peak Current ^{1,2}		30A maximum	
ESD Withstand ¹		20 pulses minimum	
Notes			

- 1. Per IEC 61000-4-2, 30A @ 8kV, contact discharge.
- 2. Measurement made 30nS after initiation of pulse.
- 3. Measured @ 1MHz.
- 4. Measured at 24 Vdc.

Typical Transient Response



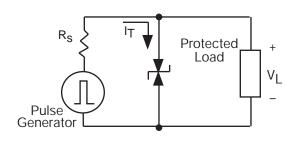
www.DataSheet.in

SurgX[®] ESD Suppressors

SOT23ESD-A

Surface Mount Transient Voltage Suppressors

Typical Circuit and Generalized V-I Curve
Vt = Trigger Voltage
Vc = Clamping Voltage

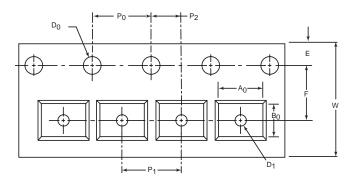


-Vt -Vc -Vc Vt

Packaging Information:

- Tape and Reel: Standard 8mm tape, in compliance with EIA-RS481 (equivalent to IEC 286, Part 3).
- Code: TR1 = 2,000 pieces on tape on a 178mm reel.
 SP1 = 10 pieces on tape in a plastic box.

EX: TR1/SOT23ESD-A denotes 2,000 pieces on tape.



Carrier Dimensions - mm (in.)

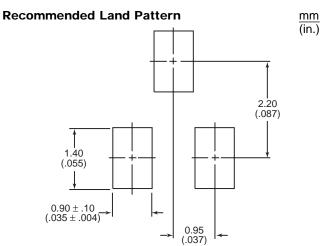
W	8.0 ± 0.1 (.315 ± .004)
F	3.5 ± 0.05 (.138 ± .002)
E	1.75 ± 0.1 (.069 ± .004)
P ₂	2.0 ± 0.05 (.079 ± .002)
P ₀	4.0 ± 0.1 (.157 ± .004)
P ₁	4.0 ± 0.1 (.157 ± .004)
Ao	3.20 ± 0.1 (.126 ± .004)
Во	2.44 ± 0.1 (.096 ± .004)
D ₀	1.5 + 0.1 / -0.0 (.059 + .004 /000)
D ₁	1.00 ± .25 (.039 ± .001)

Mechanical Specifications:

- Substrate: Ceramic
- End termination finish: Nickel barrier (3.88 –4.3µm), followed by 90/10 tin – lead (5.1 – 10.2µm)
- · ESD barrier: SurgX polymeric material

Environmental Specifications:

- Dry heat: 96 hours @ 85°C
- Humidity: 96 hours @ 85% RH, 60°C
- Thermal shock: –55°C to 85°C, 1 hour cycle, 10 cycles
- Vibration: MIL-STD202, Method 204, Test Condition C, (55 to 2000 Hz, 10Gs)
- Solderability: withstands 60 seconds above 200°C, 260°C maximum
- Solder leach resistance and terminal adhesion per EIA-576



The only controlled copy of this BIF document is the electronic read-only version located on the Bussmann Network Drive. All other copies of this document are by definition uncontrolled. This bulletin is intended to clearly present comprehensive product data and provide technical information that will help the end user with design applications. Bussmann reserves the right, without notice, to change design or construction of any products and to discontinue or limit distribution of any products. Bussmann also reserves the right to change or update, without notice, any technical information contained in this bulletin. Once a product has been selected, it should be tested by the user in all possible applications. SurgX is a registered trademark of SurgX Corporation.