

SP8127N

High Speed Differential APC Amplifier

FEATURES

- Dual wavelength 650 and 780nm
- 100 MHz Bandwidth
- 300 V/µs Slew Rate
- 5 ns Setting Time
- 10 mV Differential Output Offset Voltage
- 25 mV/°C Output Offset Voltage Drift
- -6/+6 dB External Gain Adjust
- Small 8-pin OPLGA package



APPLICATION

- CD-R, and CD-RW
- DVD+/-R, DVD+/-RW, and DVD-RAM

GENERAL DESCRIPTION

The SP8127N is a high-speed, differential output APC amplifier that integrates the photodiode and adjustable gain block on one chip. Independent gain control allows individual adjustment for 780mn and 650nm wavelength operation, as found in CD/DVD optical storage drives. This allows the user to control the laser power of the system in high-speed DVD+/-RW, DVD-RAM and CD-RW systems. The wide 2V output swing also allows better system performance, through improved dynamic range.



SP8127N

ABSOLUTE MAXIMUM RATINGS

These are stress ratings only and functional operation of the device at these ratings or any other above those indicated in the operation sections of the specifications below is not implied. Exposure to absolute maximum rating conditions for extended periods of time may affect reliability.

Supply Voltage (Vcc)	6.0V
Reference Voltage (Vs)	6.0V
Output Voltage (Vout)	
Junction Temperature (Tj)	120 °C
Storage Temperature4	0°C to +100°C
Soldering Temperature	+235°C

RECOMMENDED OPERATING CONDITIONS

Supply Voltage (Vcc)	4.5V to 5.5V
Operating temperature	

THERMAL SPECIFICATIONS

8-pin OPLGA (3 x 3.5mm) Package Thermal Resistance........... 75 °C/W

SP8127N

ELECTRICAL/OPTICAL SPECIFICATIONS

Unless otherwise noted: Vcc = 5V, output load: R_L = 1k Ω , C_L = 20pF, gain 0 dB, ambient temperature -20C \leq Ta \leq +85 $^{\circ}$ C

Parameter	Condition	Min.	Тур.	Max	Unit	
	Ta = 25 °C, no signal, no load		15			
Supply Current	-20 ≤Ta ≤ +85 °C, no signal, no load			20	mA	
Output Common Mode Voltage	No signal	Vcc/2.2	Vcc/2	Vcc/1.8	V	
Output Offset Voltage	Gain = 0dB, no signal	-10		10	mV	
	Gain = +6dB, no signal	-20		20		
Output Offset Voltage Drift	Gain = 0dB, no signal	-25		25	μV/°C	
	Gain = + 6dB, no signal	-50		50		
Power Supply Rejection Ratio (PSRR) *	Gain = 0dB, 4.5V ≤ Vcc ≤ 5.5V	55	76		dB	
Output Sensitivity	Gain = 0dB	4560	5700	6840	V/W	
Input Optical Power required to produce a 2V differential output swing	0.35mm laser beam diameter, uniform density, Gain = 0dB		263		μW	
Photo Detector Active Area			0.245		mm ²	
Outrout Cottling Time	Gain = -6dB, 2Vpp step		5	7	ns	
Output Settling Time	Gain = 0dB, 2Vpp step		6	9		
Full Scale Output Voltage Swing	Differential voltage = (V+) - (V-)	2			V p-p	
Bandwidth	Gain = -6dB, -3dB level	80	100		MHz	
Danuwiuii	Gain = 0dB, -3dB level	60	80			
Gain Adjust Range		-6		+6	dB	

^{*)} PSRR = 20log (ΔVcc/ΔVout)

PIN ASSIGNMENTS

Pin #	Pin Name	Pin Function
1	Vcc	Supply Voltage. Bypass to GND with ceramic capacitor 0.1µF
2	Gain	Gain Switch Input. Low level selects Rg1, high level selects Rg2
3	Rc	Common connection point for Rg1 and Rg2
4	GND	Power Ground
5	Rg1	Gain Adjust 1
6	Rg2	Gain Adjust 2
7	Vout (–)	Output Voltage Negative Swing
8	Vout(+)	Output Voltage Positive Swing

Rev 0.4 06/29/04. SP8127N High Speed Differential APC Amplifier ©Copyright 2003 Sipex Corporation

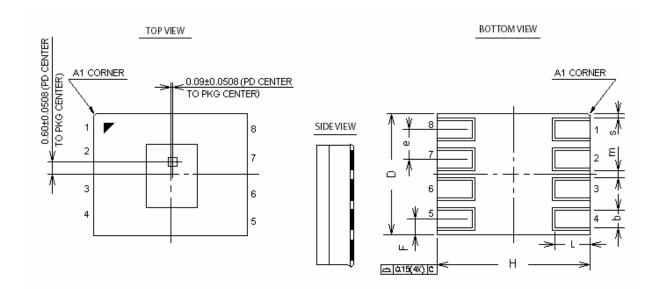
SIPEX RESERVES THE RIGHT TO MAKE CHANGES TO THIS DATASHEET. CALL FOR UPDATES: 1-978-667-8700.

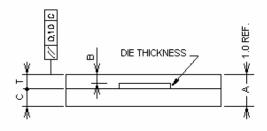
^{**)} Gain Linearity = (Gain 2 – Gain 1)/Gain 1, where Gain = Vout/Pin. This test is done with current injection at the wafer level.



SP8127N

OPLGA 8-pin PACKAGE DIMENSIONS





NOTE: DIE THICKNESS 0.2mm (8MIL)

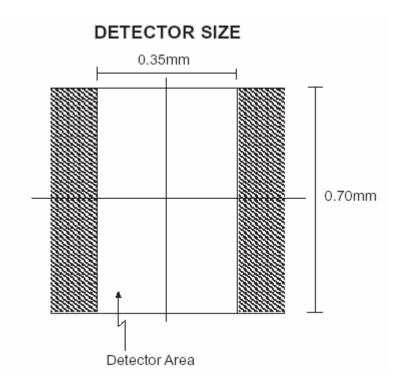
	DIMENSIONS IN MILLIMETERS			
SYMBOLS	MIN	NOM	MAX	
Α	0.90	1.00	1.10	
b	0.30	0.40	0.50	
С	_	0.56	_	
D	2.90	3.00	3.10	
B	0.19		0.32	
Н	3.40	3.50	3.60	
е	_	0.75	_	
F	0.28	0.38	0.48	
L	0.50	0.60	0.70	
T	_	0.45	_	
S	0.075	_	_	
m	0.10	_	_	

Rev 0.4 06/29/04. SP8127N High Speed Differential APC Amplifier @ Copyright 2003 Sipex Corporation

SIPEX RESERVES THE RIGHT TO MAKE CHANGES TO THIS DATASHEET. CALL FOR UPDATES: 1-978-667-8700.



PHOTO DETECTOR PATTERN



ORDERING INFORMATION

Part number	Temperature range	Package Type
SP8127NDG	-20C + 85°C	8-pin OPLGA