

M62705ML,SL

VOLTAGE DETECTING, SYSTEM RESETTING IC SERIES

GENERAL DESCRIPTION

The M62703ML/SL is a voltage threshold detector designed for detection of a supply voltage and generation of a system reset pulse for almost all logic circuits such as microcontroller.

It has extensive applications including battery checking, level detecting and waveform shaping circuits.

FEATURES

- Few external components
- Low operating threshold voltage (Supply voltage to keep a output low in a low supply operation)

...0.65V(typ) at RL = 22k

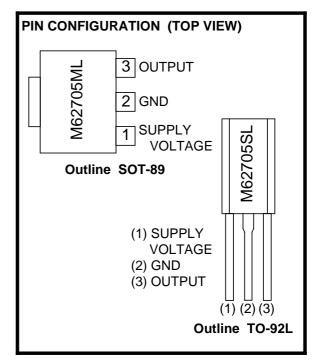
- Wide supply voltage range 2V to 7V
- High immunity to a sudden supply voltage change
- Wide application range
- Extra small 3-pin package (3-pin FLAT)

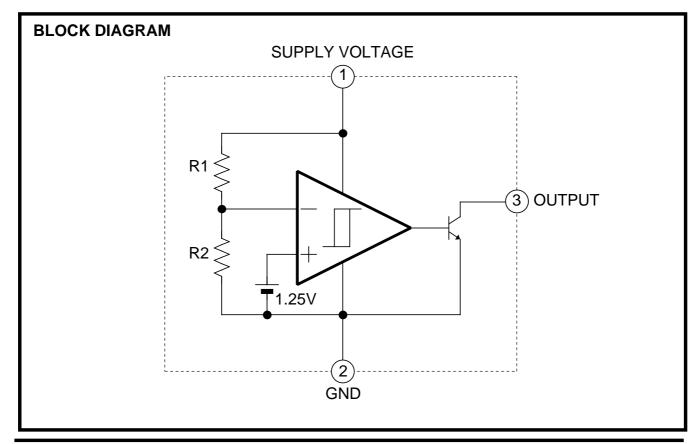
APPLICATION

- Reset pulse generation for almost all logic circuits
- Battery checking, level detecting, waveform shaping circuits
- Delayed waveform generating circuit
- Switching circuit to a back-up power supply
- DC/DC converter
- Over voltage protection circuit

RECOMMENDED OPERATING CONDITION

• Supply voltage range 2V to 7V

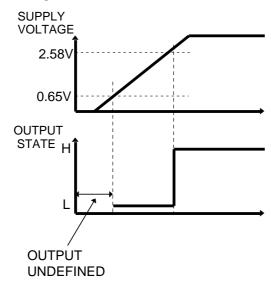




M62705ML,SL

VOLTAGE DETECTING, SYSTEM RESETTING IC SERIES

FUNCTION DIAGRAM



ABSOLUTE MAXIMUM RATINGS (Ta=25°C, Unless otherwise noted)

Symbol	Parameter	Test o	ondition	Ratings	Unit	
Icc	Supply Voltage			7	V	
Isink	Output Sink Current			6	mA	
Vo	Output Voltage	Output with cons	stant current load	Vcc	V	
Pd	Power Dissipation	3pin SIL		700	mW	
		3pin FLAT		500		
Kθ	Thermal Derating	Ta 25°C	3PIN SIL	7	mW/°C	
			3PIN FLAT	5	111007	
Topr	Operating Temperature			-30 to +85	ů	
Tstg	Storage Temperature			-40 to +125	°C	

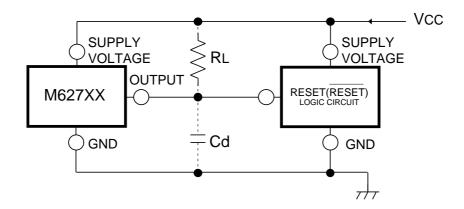
ELECTRICAL CHARACTERISTICS (Ta=25°C, Unless otherwise noted)

Cymbol	Parameter	Test condition		Limits			Unit
Symbol	Farameter			MIN	TYP	MAX	Offic
Vs	Detecting Voltage			2.46	2.58	2.70	<
Vs	Hysterisis Voltage			50	80	110	mV
Vs/ T	Detecting Voltage Temperature Coefficient				0.01		%/°C
Icc	Circut Current	Vcc=3V		200	320	μA	
Vsat	Output Saturation Voltage	Vcc=2V,Isink=4m		0.2	0.4	V	
Vopl	Threshold		RL=2.2k ,Vsat 0.4V		0.7	0.8	V
	Operating Voltage	for IC operation	RL=100k ,Vsat 0.4V		0.6	0.7	
loc	Output Load Current	Vcc=2V,Vo=1/2Vcc		-40	-25	-17	μA
Voн	Output HIGH Voltage			Vcc-0.2	Vcc-0.06		V
tPHL	Propagation Deray Time	Response time when Vcc changes H to L			6		μs
tPLH	Triopagation Deray Time	Response time when Vcc changes L to H			3		

M62705ML,SL

VOLTAGE DETECTING, SYSTEM RESETTING IC SERIES

Example of application circuit Reset Circuit of M627XX Series



Note 1.

This IC can be used whether or not a pull-up resistor is included in the logic circuit.

Note 2.

The logic circuit preferably should not have a pull-down resistor.

However in the case it has the resistor, the load resistor RL must be much less than the pull-down resistor. (refer to the above application circuit)

 $[\]bigwedge$