ASSP

Piezo Electric VCO

M2 Series (D110)

VOLTAGE CONTROLLED OSCILLATOR (4 to 30 MHz)

■ DESCRIPTION


The M2 series (D110) Voltage Controlled Oscillators (VCO) directly oscillate in the frequency range of 4 to 30 MHz. The M2 series VCO use a piezoelectric single crystal with high electromechanical coupling coefficient (LiTaO3: lithium tantalate) for stable and wide variable frequency width.

Excellent S/N and jitter characteristic due to high Q of lithium tantalate can realize high quality playback sound and picture, especially in PLL circuit of digital audio and video equipments.

■ FEATURES

- Wider variable frequency width than quarts crystals: ±0.2% or more
- High stability (100 times more stable than LC or TTL-IC VCO)
- Excellent S/N and jitter characteristic due to high Q of lithium tantalate for high quality playback sound and picture.
- Excellent temperature characteristic: -300 ~ 500 ppm (-10 ~ +70°C)
- 10-pin SIP ready for high-density mounting.

■ PACKAGE

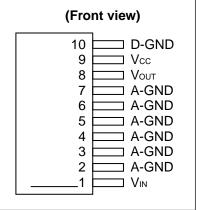


M2 Series (D110)

■ TERMINAL ASSIGNMENT

Terminal No.	Terminal Name	Description
1	Vin	Control voltage input terminal
2, 3, 4, 5, 6, 7	A-GND	Analog grounding terminal
8	Vouт	Output terminal
9	Vcc	Power supply terminal
10	D-GND	Digital grounding terminal

Note: The GND terminals are not connected inside the module. Be sure to route them on the PC board.



■ MAXIMUM RATINGS

ltem	Symbol	Rated value	Unit
Power supply voltage	Vcc	− 0.5 ~ + 7.0	V
Input control voltage	Vin	− 0.5 ~ + 10.0	V
Power consumption	PD	100	mW
Operating temperature	Та	−10 ~ +70	°C
Storage temperature	Tstg	−30 ~ +100	
Oscillation frequency range	_	4 ~ 30	MHz

■ RECOMMENDED OPERATING CONDITIONS

Item	Symbol	Rated value	Unit	
Power supply voltage	Vcc	4.75 ~ 5.25	V	
Input control voltage	Vin	0 ~ 5	V	
Operating temperature	Та	−10 ~ +60	°C	

■ STANDARD FREQUENCIES

Frequencies	Uses	Part number
12.288 MHz	Audio	FAR-M2SC-12M288-D110
13.500 MHz	Video	FAR-M2SC-13M500-D110
14.318 MHz	Video	FAR-M2SC-14M318-D110
16.934 MHz	Audio	FAR-M2SC-16M934-D110

Frequencies	Uses	Part number
17.734 MHz	Video	FAR-M2SC-17M734-D110
22.579 MHz	Audio	FAR-M2SC-22M579-D110
24.576 MHz	Audio	FAR-M2SC-24M576-D110
28.636 MHz	Video	FAR-M2SC-28M636-D110

M2 Series (D110)

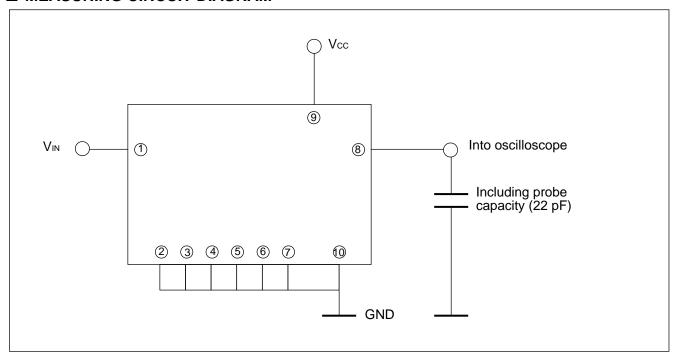
■ ELECTRICAL CHARACTERISTICS

(Vcc = 5.0 V)

Item		Symbol Condition	Rated value			Unit		
			Condition	minimum	standard	maximum	Offic	
Power supply cu	rrent	Icc	Not loaded	_	10	15	mA	
Oscillation frequency		fн	V _{IN} = 5.0 V	+2000	_	_	ppm	
		f ₁	Vin = 0 V	_	_	-2000		
Output voltage	H level	Vон	V _{IN} = 2.5 V	Vcc - 0.5	5.0	_	V	
	L level	Vol	V _{IN} = 2.5 V	_	0	0.5		
Frequency voltage stability		Δf (Vcc)	Vcc = 4.75 ~ 5.25 V	-100	_	+100	ppm	*1
Frequency temperature stability		Δf (Ta)	V _{IN} = 2.5 V	-300	_	+500	PPIII	*2

^{*1:} Vcc = 5.0 V standard

■ MEASURING CIRCUIT DIAGRAM



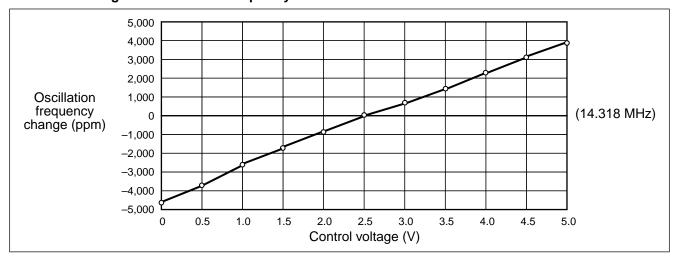
^{*2:} 25° C standard, $Ta = -10 \sim +70^{\circ}$ C

M2 Series (D110)

■ STANDARD CHARACTERISTICS

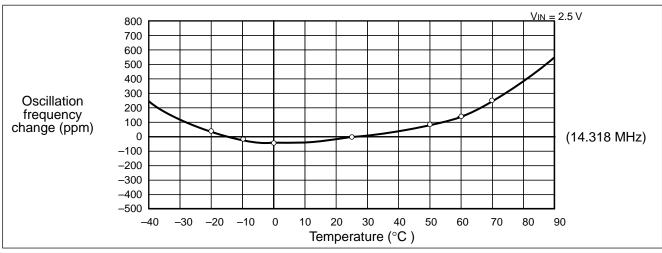
Part number: FAR-M2SC-14M318-D110

1. Control voltage and oscillation frequency



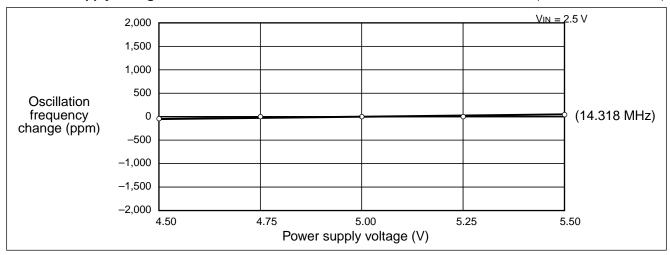
2. Temperature characteristics

(25°C standard)



3. Power supply voltage characteristics

(Vcc = 5.0 V standard)



■ PART NUMBER SYSTEM

[Part number example]

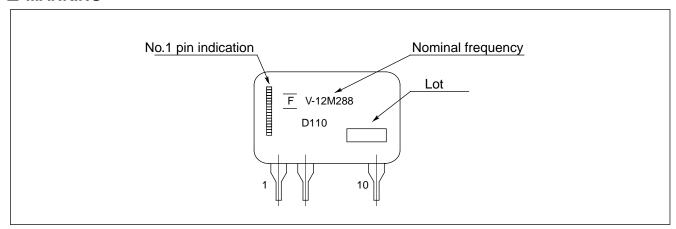
① Frequency designation : Nominal frequency in six alphanumeric characters.

M indicates the decimal point in MHz.

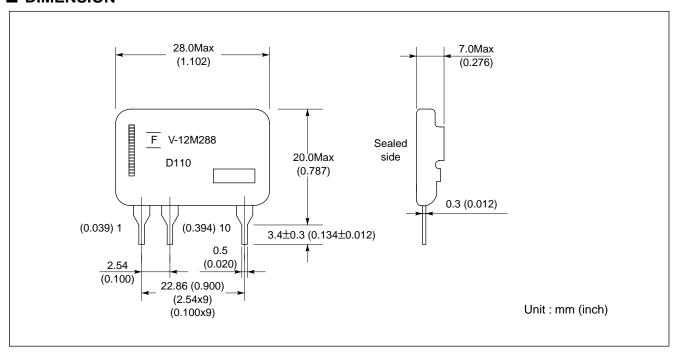
(Example) 14.318 MHz 14M318

② Serial No. : 110 ~ 119 (standard : 110)

■ MARKING



■ DIMENSION



FUJITSU LIMITED

For further information please contact:

Japan

FUJITSU LIMITED
Corporate Global Business Support Division
Electronic Devices
KAWASAKI PLANT, 4-1-1, Kamikodanaka
Nakahara-ku, Kawasaki-shi
Kanagawa 211-88, Japan

Tel: (044) 754-3763 Fax: (044) 754-3329

North and South America

FUJITSU MICROELECTRONICS, INC. Semiconductor Division 3545 North First Street San Jose, CA 95134-1804, U.S.A.

Tel: (408) 922-9000 Fax: (408) 432-9044/9045

Europe

FUJITSU MIKROELEKTRONIK GmbH Am Siebenstein 6-10 63303 Dreieich-Buchschlag Germany

Tel: (06103) 690-0 Fax: (06103) 690-122

Asia Pacific

FUJITSU MICROELECTRONICS ASIA PTE. LIMITED #05-08, 151 Lorong Chuan New Tech Park Singapore 556741

Tel: (65) 281-0770 Fax: (65) 281-0220

All Rights Reserved.

The contents of this document are subject to change without notice. Customers are advised to consult with FUJITSU sales representatives before ordering.

The information and circuit diagrams in this document presented as examples of semiconductor device applications, and are not intended to be incorporated in devices for actual use. Also, FUJITSU is unable to assume responsibility for infringement of any patent rights or other rights of third parties arising from the use of this information or circuit diagrams.

FUJITSU semiconductor devices are intended for use in standard applications (computers, office automation and other office equipment, industrial, communications, and measurement equipment, personal or household devices, etc.).

CAUTION:

Customers considering the use of our products in special applications where failure or abnormal operation may directly affect human lives or cause physical injury or property damage, or where extremely high levels of reliability are demanded (such as aerospace systems, atomic energy controls, sea floor repeaters, vehicle operating controls, medical devices for life support, etc.) are requested to consult with FUJITSU sales representatives before such use. The company will not be responsible for damages arising from such use without prior approval.

Any semiconductor devices have inherently a certain rate of failure. You must protect against injury, damage or loss from such failures by incorporating safety design measures into your facility and equipment such as redundancy, fire protection, and prevention of over-current levels and other abnormal operating conditions.

If any products described in this document represent goods or technologies subject to certain restrictions on export under the Foreign Exchange and Foreign Trade Control Law of Japan, the prior authorization by Japanese government should be required for export of those products from Japan.

F9703

© FUJITSU LIMITED Printed in Japan